

By: Christine Reeve, Autism Classroom Resources

Shopping at Pete's Grocery Store: Life Skills Megapack

These materials are designed to give students the opportunity to practice using money for real-world grocery materials. For effective independence in the community, students need to know how to determine if they have enough money to make purchases at stores. The primary shopping site for adults is the grocery store. This requires that they understand how to find the prices in the store, how to navigate sales flyers and potentially to use coupons effectively. This set of activities integrates a variety of functional literacy and math skills including identifying relevant information in sales flyers and coupons (e.g., expiration dates, limits of sales), applying sale discounts and coupon promotions, knowing the brand to buy that matches the sale, and multiplying prices by number of items purchased and adding prices for a total. It also includes activities for writing checks and determining if there is enough money to make the purchases on the list. These materials can be used with flyers from your local stores as well using the included blank shopping lists, blank checks and registers, a coupon file folder activity and the coupon task cards 1-6 that can apply to any coupon. Students can also use the shopping list format to make a list for communitybased trips and plan purchases before visiting the store. While not all students will be able to make change, many students can still make purchases at the grocery store by using the next dollar strategy. Next dollar strategies can be practiced on the worksheets in which the students identify what bill combinations they need to make the purchases listed.

Shopping at Pete's Grocery Store: Life Skills Megapack ©Christine Reeve

Permission to copy for single classroom use only. Electronic distribution limited to single classroom use only. This product may not be posted on other websites without written permission from the author.

For more life-skills and special education resources, visit my Teachers Pay Teachers store <u>shopautismclassroomresources.com</u>

And my own store <u>autismclassroomresourcesstore.com</u>

For more ideas in special education and autism, visit my blog at https://autismclassroomresources.com

The following skills can be addressed and practiced with these materials:

- Locating prices in the grocery aisle
- Locating relevant information in sales flyers (functional literacy, environmental print)
- Locating relevant information in coupons (functional literacy, environmental print)
- Multiplication of prices to determine total for multiple items
- Adding totals of items
- Making a shopping list and determining if you have enough money to make the purchases (budgeting)
- Applying discounts from coupons and sales
- Check-writing
- Next dollar skills in determining the bills needed to cover a purchase
- Making change from purchases

Extension Activities:

- Have students use a local store flyer to find items on sale from a shopping list
- Create you own shopping list for the students to find the prices in Pete's Grocery Store with the flyers and coupons
- Have students use real (or fake) money to make the purchases from the shopping lists in the product or ones you create on your own.
- Use real (or fake) money to have students practice making or receiving change for purchases from the shopping lists
- Create a shopping list for a cooking activity in the classroom and use local flyers and price lists from your local store to determine the amount of money needed
- Create a shopping list for a community-grocery trip and have students determine prices and the amount of money they will need before you go
- Create a shopping list and have the students find the items in the community grocery store
- Create a shopping list and have the students find the items and their prices in the community store
- Using coupons and flyers from local stores, have students use the shopping list on a community-based shopping trip
- Set up a mock grocery store in your classroom using empty containers and use the materials to practice making purchases from a cashier
- Print the grocery store pages as posters and put them in the classroom for students to practice walking down the aisles and locating needed items before a community-based grocery trip.

Included in this package are:

- A grocery store with dairy, bakery, meat counter, dry goods, and frozen food areas with prices
- 5 worksheets with pictures for finding prices of single items in the store
- 84 task cards for multiplying prices of multiple items from the grocery store (e.g., 3 pears)
- A 3-page sale fluer for Pete's Grocery Store
- 3 worksheets focusing on functional reading skills in flyers (with and without word banks)
- 30 coupons including discounts and buy-one-get-one-free (BOGO) offers
- 128 task cards for calculating and answering questions about using the coupons
- A file folder activity that coupons can be used with to change out and answer general
 questions about the coupon chosen
- IO worksheets with 2 or 3 items to find in the price in the store, the sale price and any relevant coupons and then add the total. Using the total, students will write a check and subtract the amount from a checking account balance.
- IO worksheets using the same items of the worksheets above, students will circle the bill combinations they can use to make the purchase and make change from a total given to the clerk.
- 15 print-and-go worksheets that include 6-10 item shopping lists. Students can find the prices in the store, add any applicable sale flyer prices and coupons and find the total.
- I blank shopping list that you can fill in for the students to determine prices from the store, flyers and coupons. Students can also use this on their own to plan shopping trips.
- · Blank sheets with checks and registers for use with the shopping lists.
- A visual set of directions for completing the shopping list worksheets.
- · Answer keys for task cards and worksheets

Directions for Making Materials

Laminate the grocery store pages or put them in page protectors. They can be stored in a notebook or placed in clear picture frame holders to create a standing grocery store, depending on how you want to use them. You may want to make multiple copies so more than one student can work with it at a time.

Put the flyers in either page protectors or laminate them. You may want multiple copies for more than one student to work at a time.

Cut out and laminate the coupons. You may want to make 2 copies so they can be used with the file folder and the different worksheets/ task cards.

Cut out and laminate the task cards so they be used with dry erase markers. You can also put them in photo books if laminate isn't an option.

Laminate the directions for the shopping list worksheets for student reference.

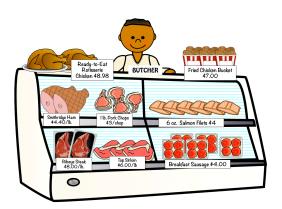
The worksheets can just be copied / printed and you are ready to go. Or you can laminate them and re-use them.



Shopping at Pete's Grocery Store: Life Skills Megapack © Christine Reeve

Permission to copy for single classroom use only. Electronic distribution limited to single classroom use only.

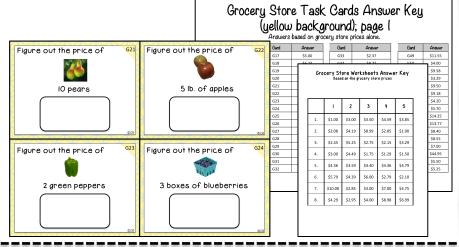
This product may not be posted on other websites without written permission from the author.




Name: GROCERY STORE PRICES Use the grocery store to find the prices for each item. 1. How much is one pear? 2. How much is a pound of apples 3. How much is a green pepper? 4. How much is a box of blueberries? 5. How much is a pound of asparagus? 6. How much is a pint of ice cream? 7. How much is a 5 lb. box of 8ob's frozen Burgers? 8. How much is a bag of Charlie's Chicken Nuggets?

Grocery Store, 5 Grocery Prices Worksheets & 84 Grocery Price Task Cards

Students can complete the Grocery Store Prices worksheets and the yellow (GI-84)() task cards using just the grocery store prices. Answer keys are provided based on store prices. You could also have them use the coupons and/or flyers to determine the cost as an adaptation.

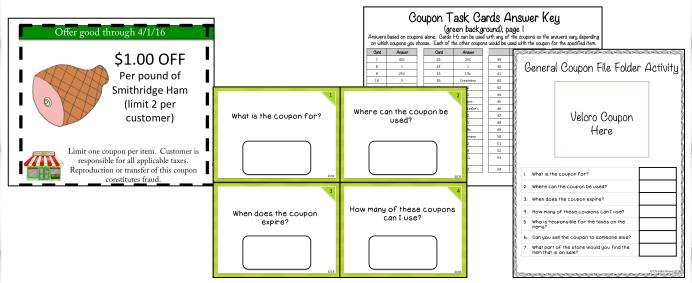




	Pete's Grocery Flyer I	Pete's Grocery Flyer 2	Pete's Grocery Flyer 3
1.	2017	2017	Rome
2.	Family Pack of 12	6	Georgia
3.	USDA	Creamery	5 lb.
4.	4	1 dozen	A bunch
5.	2	12	Pete's Grocery
6.	Yes	10	3
7.	7%	6	Green
8.	No	Free	No
9.	All beef	Buy one get one free	Yes
10.	5	Whole	Pounds
11	Creamery	Yes	Cherry
12	Rotisserie	No	Florida

I Flyers and 3 Grocery Store Flyer Worksheets

Students can complete the 3 Pete's Grocery Store Flyers (with and without word banks) using the Pete's Grocery Store flyers for functional literacy.



30 Coupons, I File Folder Activity and 128 Coupon Task Cards


The green-bordered grocery store task cards (I-I28) can be used with the coupons alone. Cards I-6 are designed to be used with any coupons and include information like finding the expiration date and identifying where the coupon can be used. These cards could be used with coupons from your local stores. Cards 7-I28 focus on using specific coupons for items and ask students to identify prices and determine discounts. The coupons can also be used with the General Coupon File Folder Activity. The page of the activity is glued into a file folder and then you can Velcro different coupons on for students to answer questions about it. This allows the file folder to change over time so students can't memorize the answers. This can also be used with local coupons.

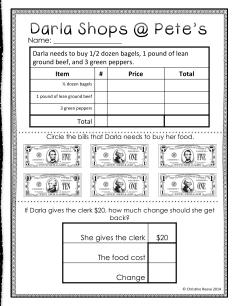
		CC, 3	Store
Item	Price per unit	Sale Price?	Coupon Discounts
l dozen eggs	\$4.75 / dozen	\$425/doz	N/A
Cottage Cheese	\$3.29 / 12-oz	N/A	B080
Strawberry Yogurt	\$1.00/carton	N/A	Buy 3 get lifree
Creamery Margarine	\$3.85/tub	N/A	B090 limit 4
Creamery Butter	\$4.79 / lb.	\$4.10 / lb.	8090
l Gallon Creamery Milk	\$3.79/ gallon	B000	75¢ off
l Quart Creamery Milk	\$2.10 / quart	N/A	N/A
Fresh Chocolate Chip Cookies	\$4.45 / dozen	\$3.25 / dozen	N/A
Italian Bread	\$3.00/loaf	N/A	\$1 off purchase of 2 loav
Donuts	\$4.90 / dozen	\$420 / dozen	N/A
Fresh Baked Cherry Pie	\$6.99 / pie	\$3.99 / pie	N/A
Blueberry Muffins	\$1,50 / muffin	N/A	N/A
Bagels	6 for \$4.59	\$3.79 for 6	N/A
Pete's Snack Crackers	\$2.85 / box	2 for \$5.20	N/A
Baker's White Bread	\$2.15 / loaf	N/A	8000
Quick Cook White Rice	\$1.29/box	Buy 2 Get I Free	N/A
Bran Cereal	\$4.36 / box	BOGO	N/A
Pete's Pretzels	\$2.79 / 1 lb. bag	N/A	N/A
Ready - to-Eat Rotisserie Chicken	\$8.98 / ahlaken	\$6.29 / dhicken	\$L25 off limit 2
Fried Chicken Bucket	\$7.00/bucket	\$6.23 / bucket	N/A

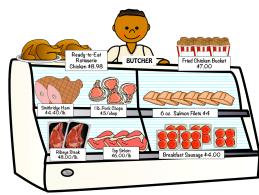
Master Price List

A 3-page master price list with the store price, the sales flyer price, and coupon discounts is included to facilitate extension activities and creation of your own shopping lists.











20 Shops @ Pete's Worksheets

These Iworksheets include two different types of activities. On IO worksheets students determine prices for 2-3 items based on the store prices, the flyer prices and the relevant coupons. Using the worksheet they determine the total amount needed to purchase the items on the list. They then write a check for that amount and determine the remaining balance in a check register on one sheet.

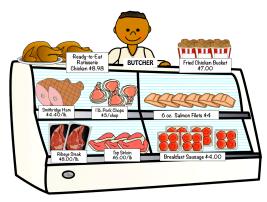
Using the same item list on 10 more worksheets, they circle the denominations of bills needed to make the purchase. For instance, if the price is \$7.35 they could circle \$5, \$1, \$1 or \$5, \$5 or \$10 if all of those options are available. The focus is to help them determine how to take money from their wallet to make a purchase accurately. Given a total they then determine the change the person would receive. For instance, if Darla gives the clerk \$10 how much change should she get back?

Each worksheet has an answer key included.











Shopping List Directions Find regular price of item in the store. Write in price. Find sale price on flyer. Write in price. Find any coupons that apply. Write in discount. Total the amount the item on the list will cost with sale and/ or coupons that apply. Add up the item totals. Determine if you have enough money for everything on the list.

Regina's Shopping List

Pete's Grocery Store

15 Pre-made Shopping List Worksheets and I Blank

These worksheets provide pre-made shopping lists with 5-II items listed. The students can use the included visual directions to find the regular store price, the sale price on the flyer (if it is on sale), and any applicable coupon discount. Students then calculate the total for each item and add up the total for the shopping trip. You then assign them a specific amount of money from a budget and have them tell you if they have enough to buy everything on the list.

Each premade worksheet has an answer key included.

A blank shopping list is included as well so you can make up new shopping lists. Or have the students create a shopping list for a community trip or for a cooking activity. Also included are blank checks and balance sheets that students can complete based on the total of the items on the shopping list.

Oranges	bag								⊥ I	!		
Green peppers	3 peppers								╝			
Zucchini	3 Us.											
Asparagus	2 Us.			<u> </u>					\prod	<u> </u>		
Frozen Lasagna	1 box		Υ	οι	ır	S	hopi	oing	g L	ist		
Top Sirloin	3 lb:	Ĭ					ery					
Pretzels	1 bag		Shoppini Iter	g List n	Quan	tity	Price per unit	Sale Price?	Coup Disco	oon unt?	Item Total	
Egg ₃	1 dozen											
Margarine	2 tubs				L							
now you or co	2 0003				\vdash	-						
		1										
		1										
		1										
					_				_			
					<u> </u>					rtal		
											hristine Reeve ;	2014



