
RING SIZE GUIDE

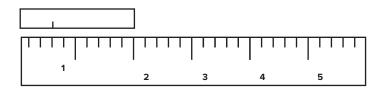
OPTION 1: MEASURE BY MATCHING YOUR RING

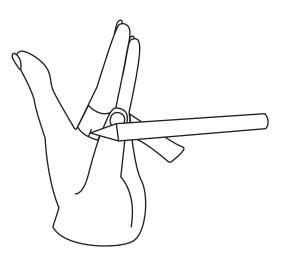
- 1. Print this page <u>at 100%</u>
- Place a ring that fits you well over the circles below, When your ring
 has been placed on the right size, you should see only the dark circle, no white space.
 Be sure to use a ring for the finger you plan to wear your AWE ring on.



OPTION 2: MEASURE YOUR FINGER WITH A RULER

- Get a string (not stretchy) or piece of paper about 6" long and 1/4" wide.
- **2.** Wrap around the base of your finger you want the ring to fit. It has to fit snug, but not too tight.
- **3.** Mark the point on the string or paper where it overlaps, forming a circle.
- Measure the length of the string/paper on a ruler (inches)* and compare to the measurements in option 1 above. That is your ring size.





*This ruler image is not to scale. Please reference a physical ruler (in inches) to measure your ring size.

RING SIZE CONVERSIONS

Finger Circumference		Ring Size		
ММ	Inches	US/CAN	UK/AUS	EU
46.8	1.84	4	Н	46.5
48	1.89	4.5	L	48.0
49.3	1.94	5	J	49.0
50.5	1.99	5.5	К	50.5
52	2.04	6	L	51.5
53.2	2.09	6.5	М	52.5
54.4	2.14	7	Ν	54.0
55.6	2.19	7.5	0	55.5
57	2.24	8	Ρ	57.0
58.2	2.29	8.5	Q	58.0
59.5	2.34	9	R	59.5
60.8	2.39	9.5	S	60.5
62	2.44	10	Т	62.0
63.4	2.49	10.5	U	63.0
64.8	2.54	11	V	64.5
66	2.59	11.5	W	66.0
67.3	2.64	12	Х	67.0
68.6	2.69	12.5	Y	68.5
69.8	2.74	13	Z	69.5