

User Manual

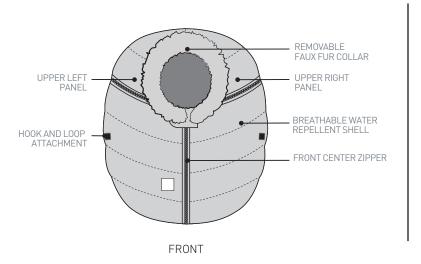
COCOON®
TUNDRA COLLECTION

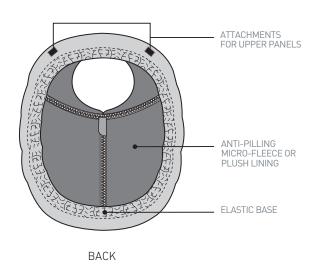
User Manual



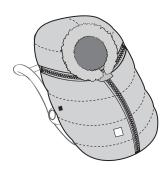
COCOON®

TUNDRA COLLECTION

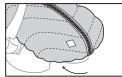




HOW TO USE ON CARSEAT



The Car Seat Cocoon is machine washable. The care label is located on the back side of the product.



Slip the Cocoon onto the car seat using the elastic base.



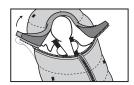
- Unzip the front center zipper.
- 3 Secure the lower panels with the hook & loop attachments at the bottom left and right edges of the Cocoon so the bottom flaps stay open.



Seat your child in the car seat and fasten the safety harness as per manufacturer's instructions.



Zip the Cocoon closed from the bottom up to cover your child's body.



- 6 To uncover your child's head, unzip the right and left upper panels.
- Fold the right and left upper panels back.



- Secure the upper panels with the hook & loop attachments at the top right and left corners of the Cocoon.
- On cold and windy days, keep the upper panels zippered closed. Your babys' head should situate well below Cocoon collar opening for maximum protection.