
ZooZoo

Technical information



ZooZoo 2

10 year Warranty

See Warranty statement



Technical information

Types

- · 1 seat table (1)
- · 3 seat table (2)
- · Pouf (3)

Table

Tabletop

- Round (\emptyset 600, \emptyset 900mm) or ellipse (1200x900mm) (only for 3-seater table);
- · Sloping (HPL) or straight (veneer) edges.

HPL

- · 19 mm MDF board covered in HPL;
- · Painted edges and tabletop bottom;
- · 45° angle slopping edges on the bottom.

Veneer

- 19 mm chipboard covered in veneer with 1,5 mm edging;
- · Straight cut edges;
- · Water-based lacquer finish.

Metal base

- Welded metal structure made of 40x4 mm steel strips and 4 mm thick metal plates;
- · Powder-coated metal;
- · Adhesive felt pads.

Pouf

Body

- Made from 18 mm plywood layers, covered with veneer or painted with enamel;
- · Dimensions: Ø400 mm, H=363 mm;
- · Maximum functional load: 110 kg;
- Inner dimensions: $\emptyset 360$ mm, H=300 mm niche with 255x263 mm opening to store belongings.

Seat

- Padding is made of VB3842 foam (density: 36-39 kg/m³), glued to 12 mm chipboard base;
- · Fabric or leather-look upholstered.

Insert

- · Softened with VL2240 foam (density: $21,5-24,5 \text{ kg/m}^3$), glued to 3 mm HDF base;
- · Fabric or leather look upholstered.

Supports or castors (optional)

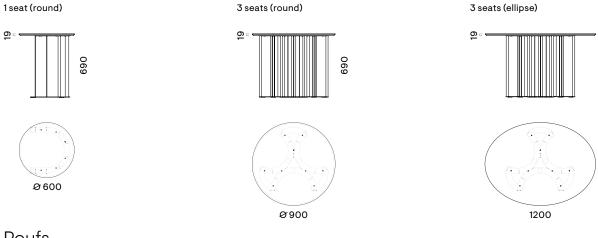
- · Black plastic supports;
- · PU tread coated black wheel castors for hard floor, \emptyset 37 mm;
- · PA6 black wheel castors for soft floor, Ø37 mm.



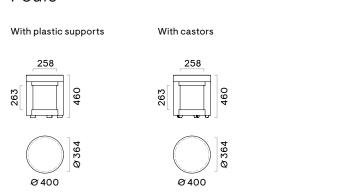
ZooZoo

Range

Occasional tables



Poufs



Additional information

· Two types of tabletops are available for the ZooZoo occasional tables: HPL with sloping painted edges and veneer with natural wood 1,5 mm straight edges.





- · Due to the nature of veneer production, panels of the same colour can have some tonal variations. Adding new veneer items at a later time might result in the colours of the panels varying from item to item. It is advised to order all veneer products that will be placed in the same space at one time.
- · Please find more information about finish care in the NARBUTAS product care guide.