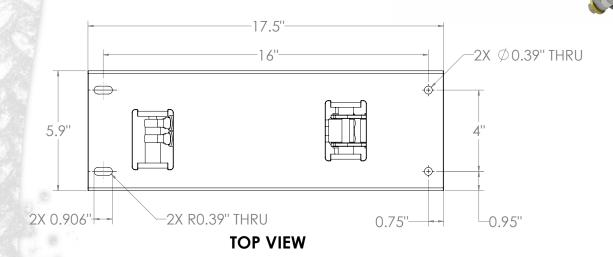
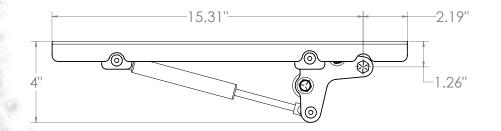
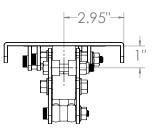


DATA SHEET CM-2000G5 **CEILING MOUNT**











FRONT VIEW

PROMOUNTING 5.com



DATA SHEET CM-2000G5 CEILING MOUNT

MODEL CM-2000GS - UP TO 260LB BAGS

PRODUCT DETAILS

- Equipped with Gas Springs to dampen vibration.
- For Heavy Bags 140 lbs to 260 lbs
- Fabricated from 3/16" steel for superior strength.
- Every Ceiling Mount is assembled to a specific bag weight +/- 10lbs.
- Gas shock can be changed to accommodate different bags.
- Easily attaches to open joists, drywall, concrete, and Unistrut.
- Black Textured Powder Coating for Durable Lasting Finish.
- Installs in minutes.
- All mounting hardware included.
- Does not include the swivel or Extensions.
- Made in USA.







DATA SHEET CM-2000GS CEILING MOUNT

MODEL CM-2000GS - UP TO 260LB BAGS

MOUNTING INSTRUCTIONS

 Drill holes into concrete ceilings or floor joists with dimensions provided in the Installation Drawings.


For Concrete Ceilings:

- 2. Hammer in concrete stud bolts into holes.
- 3. Place 2000GS Ceiling Mount into the Concrete stud bolts.
- 4. Affix washers into stud bolts.
- 5. Fasten hex nuts onto stud bolts using a wrench or a similar tool.

For Floor Joists:

- 2. Position 2000GS Ceiling Mount.
- 3. Use socket wrench or similar too to initially lag the screws in.
- 4. Tighten all screws.





PROMOUNTINGS.com