



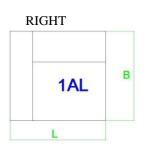
Shapes and sizes (in cm)

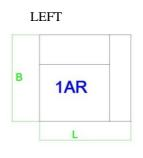
Furniture	Height	Depth	Width
ALRec/RecAL (ottoman module)	75	153	104,5
1.5 (module 1,5-seat sofa)	75	93	100
H (corner module)	75	90	90
1AR/1AL (single module)	75	93	98
Hocker (pouffe)	36	60	99
2-seat sofa	75	93	196
3,5-seat sofa	80	93	296
Corner sofa (right/left)	75	188 (153)	295

Detailed dimensions:

Furniture	ALRec/RecAl	1.5	Н	1AR/1AL	Armrest	Hocker
L x H x B (cm)	105x75x153	100x75x93	90x75x90	98x75x93	23x52.5x92.5	99x36x60
L	105	100	90	98	23	99
В	153	93	90	93	92.5	60
Н	75	75	75	75	52.5	36







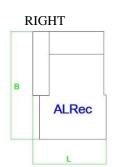


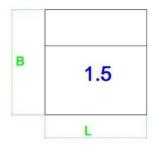


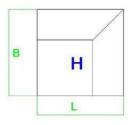






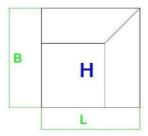














Sample of module configuration:

• Corner sofa ALRec-1.5-H-1AR (right)*



 1.5
 H

 ALRec
 ALRec

Right – chaise longue on a right side from the viewpoint person sitting on it. * Standard configuration of the corner (pouf is a separate element for purchase).

The drawing which shows ordered modular configuration should be inseparable element of the order.

• Corner sofa 1AL-H-1.5-RecAR (left) *



Left – chaise longue from a left side from the viewpoint person sitting on it. * Standard configuration of the corner (pouf is a separate element for purchase).

The drawing showing the ordered modular configuration should be inseparable element of order.

RecAR



Technical data:

- Is recommended to order all furniture sets at the same time due to the possibility of color differences in fabric or leather from different production batches;
- Plastic legs in black color;
- Rack frame solid beech and pine wood + particle board;
- Seat wavy springs;
- Seat cushions are upholstered permanently, filled by foam form in density T3030;
- Backrest cushion in upholstered permanently, filled by foam from in density T2130;
- Backrest rubber belts and form made of elastic foam;
- Module sets are described from left to right side, standing on front and watching on it;
- Storage units are not included to sofas; they do not have sleeping function also;
- Furniture have aesthetic finish so they can stand in the middle of interior;

