

FIV SERIES

FOHSE.COM | 1-888-FOHSE-77 | LAS VEGAS, NEVADA

F1V [GREENHOUSE | SINGLE OR MULTI TIER]

IT'S ABOUT STRIKING A BALANCE

Cultivating dense canopies in a commercial-scale, vertical environment presents an interesting lighting challenge. HID lamps have the power, but their excessive heat rules them out for close-to-canopy growing. Earlygeneration LED fixtures alleviate the heat issue, but fall short on photon delivery. Right in the sweet spot is where we designed the F1V luminaire. With the extra power, your control over the light levels is accomplished digitally via a touchscreen controller. Never again manually raise/lower your fixtures to 'chase the canopy'. That's a relief.



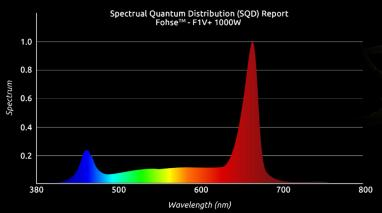
<u>F1V 1000W</u>	<u>F1V 800W</u>	<u>F1V 600W</u>	<u>F1V 420W</u>
1000W	800W	600W	420W
РРЕ	PPE	PPE	PPE
2.60 µmol/J	2.60 µmol/J	2.5 μmol/J	2.5 μmol/J
PPF*	PPF*	PPF*	PPF*
2600 µmol/s	2080 µmol/s	1500 µmol/s	1050 µmol/s

F1V [1000W]

PPE 2.60 µmol/J PPF* **IP RATING** IP65 2600 µmol/s

FIXTURE SPECS

LED Type	San'an 3V 2835+San'an 3535 660nm +San'an 3030 730nm
Consumption Wattage at 100% Power	1000
Maximum BTU Output	3410
lagut Valtage Options	Low Voltage 120-277
Input Voltage Options	High Voltage 250-480
Max Ambient Air Operating Temp	104°F
Dimensions	45.5" x 42" x 4.5"
Weight	39 lbs.




Every batch of fixtures we manufacture is customized to perfectly match the unique conditions of your facility. Because these customizations affect the build cost every order is priced differently. We aim to give every client the best price possible for their fixtures. By opening a dialogue and getting to know all the nuances of your facility our sales reps can identify every opportunity for cost savings – such as volume discounts – that we of course pass along to you.

* Options up to. Subject to change without notice.

. Tolerance ±10%

Toterance ± 10% © Copyright 2022* Fohse, Inc. *Specs updated quarterly and are subject to change NOTE: We will never be beaten on price. Every bid comes attached with Fohse's Price Match Guarantee. Terms and conditions apply.



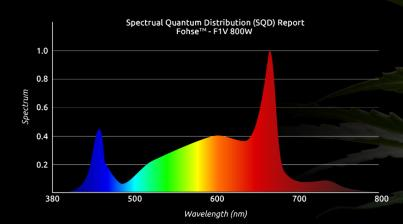


F1V [800W]

PPE 2.60 µmol/J PPF* **IP RATING** 2080 IP65 µmol/s

FIXTURE SPECS

Samsung 3V 2835+San'an 3535 660nm
800
2728
Low Voltage 120-277
High Voltage 250-480
104°F
45.5" x 42" x 4.5"
39 lbs.




Every batch of fixtures we manufacture is customized to perfectly match the unique conditions of your facility. Because these customizations affect the build cost every order is priced differently. We aim to give every client the best price possible for their fixtures. By opening a dialogue and getting to know all the nuances of your facility our sales reps can identify every opportunity for cost savings – such as volume discounts – that we of course pass along to you.

* Options up to. Subject to change without notice.

- Tolerance ±10%

Oterance ± 10% © Copyright 2022* Fohse, Inc. *Specs updated quarterly and are subject to change NOTE: We will never be beaten on price. Every bid comes attached with Fohse's Price Match Guarantee. Terms and conditions apply.

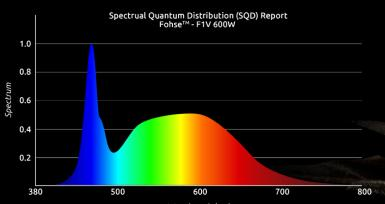


F1V [600W]

PPE PPF* 2.50 1500 µmol/J µmol/s

IP RATING IP65

FIXTURE SPECS	
LED Type	Samsung 9V 2835 6500K
Consumption Wattage at 100% Power	600
Maximum BTU Output	2046
lagut Valtaga Options	Low Voltage 120-277
Input Voltage Options	High Voltage 250-480
Max Ambient Air Operating Temp	104°F
Dimensions	45.5" x 42" x 4.5"
Weight	30 lbs.




to perfectly match the unique conditions of your facility. Because these customizations affect the build cost every order is priced differently. We aim to give every client the best price possible for their fixtures. By opening a dialogue and getting to know all the nuances of your facility our sales reps can identify every opportunity for cost savings – such as volume discounts – that we of course pass along to you.

* Options up to. Subject to change without notice.

. Tolerance ±10%

Tolerance ±10% © Copyright 2022* Fohse, Inc. *Specs updated quarterly and are subject to change NOTE: We will never be beaten on price. Every bid comes attached with Fohse's Price Match Guarantee. Terms and conditions apply.



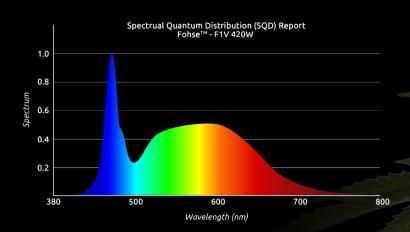
Wavelength (nm) Every batch of fixtures we manufacture is customized

F1V [420W]

PPE PPF* 2.50 1050 µmol/J µmol/s

IP RATING IP65

FIXTURE SPECS	
LED Type	Samsung 9V 2835 6500K
Consumption Wattage at 100% Power	420
Maximum BTU Output	1432
	Low Voltage 120-277
Input Voltage Options	High Voltage 250-480
Max Ambient Air Operating Temp	104°F
Dimensions	45.5" x 42" x 4.5"
Weight	26 lbs.



Every batch of fixtures we manufacture is customized to perfectly match the unique conditions of your facility. Because these customizations affect the build cost every order is priced differently. We aim to give every client the best price possible for their fixtures. By opening a dialogue and getting to know all the nuances of your facility our sales reps can identify every opportunity for cost savings – such as volume discounts – that we of course pass along to you.

* Options up to. Subject to change without notice. . Tolerance ±10%

© Copyright 2022* Fohse, Inc. *Specs updated quarterly and are subject to change NOTE: We will never be beaten on price. Every bid comes attached with Fohse's Price Match Guarantee. Terms and conditions apply.

