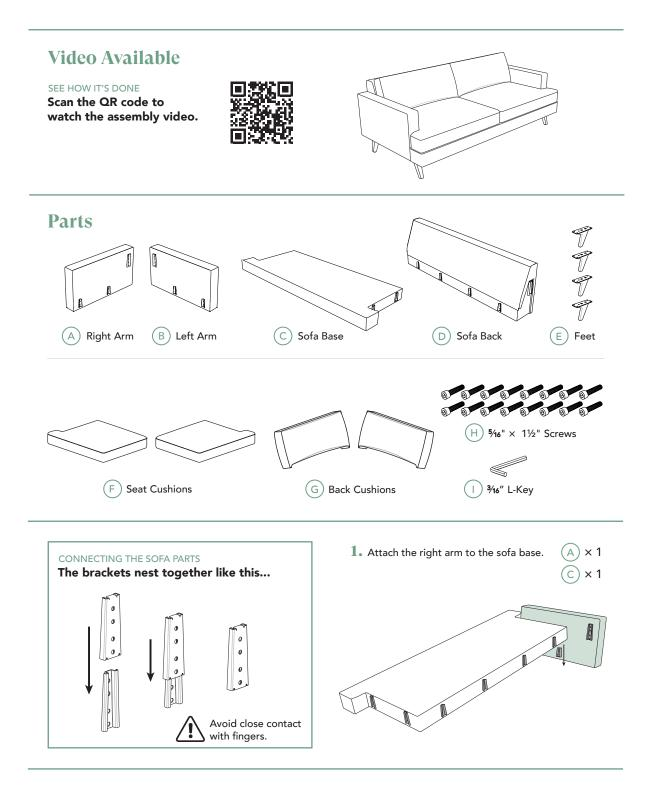
ALBANY PARK

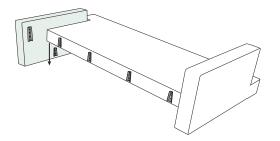
A COZY HOME BEGINS HERE

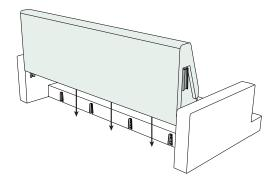


Lido Assembly Instructions

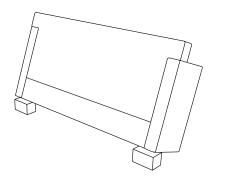


- 2. Attach the left arm to the sofa base.
- B) × 1
- **3.** Attach the sofa back to the sofa base. (D) × 1





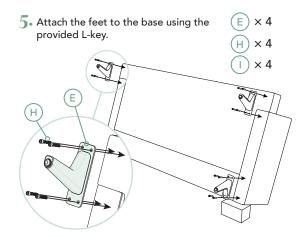
4. Lean the sofa onto its back and prop the bottom edge up with small blocks or boxes.



6. Settle the seat cushions onto the F sofa base.

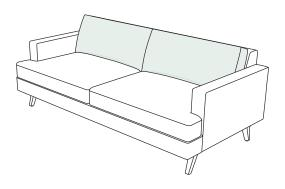






7. Nestle the back cushions against the sofa back.





albanypark.com