
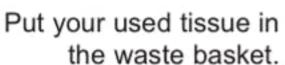
# Stop the spread of germs that make you and others sick!



Cover your mouth and nose with a tissue when you cough or sneeze


or cough or sneeze into your upper sleeve,

not your hands.






# Clean Hands after coughing or sneezing.



Wash hands with soap and warm water

> or clean with alcohol-based hand cleaner.









## Rub hands for 15 seconds



Apply 1 to 2 pumps of product to palms of dry hands.



Rub hands together, palm to palm.



Rub in between and around fingers.



Rub back of each hand with palm of other hand.

# Rub hands for 15 seconds



Rub fingertips of each hand in opposite palm.



Rub each thumb clasped in opposite hand.



Rub hands until product is dry. Do not use paper towels.



Once dry, your hands are safe.



Wet hands with warm water.



Apply soap.

# Lather hands for 15 seconds



Lather soap and rub hands palm to palm. and around fingers.



Rub in between

# Lather hands for 15 seconds



Rub back of each hand with palm of other hand.



Rub fingertips of each hand in opposite palm.



Rub each thumb clasped in opposite hand.



Rinse thoroughly under running water.



Pat hands dry with paper towel.



Turn off water using paper towel.



Your hands are now safe.







# **The 4 Principles of Hand Awareness**

- 1. WASH your hands when they are dirty and BEFORE eating.
- 2. DO NOT cough into your hands.
- DO NOT sneeze into your hands.
- 4. Above all, DO NOT put your fingers into your eyes, nose or mouth!

# Spread the word not the germs! Visit www.henrythehand.com

The 4 Principles of Hand Awareness have been endorsed by the AMA & AAFP ©2008 William P. Sawyer, M.D



**Wash Those Germs Away!**