WEAR SAFETY GOGGLES. BLADES ARE EXTREMELY SHARP. HANDLE WITH CARE. WEAR CUT RESISTANT GLOVES TO PROTECT HANDS. DO NOT BEND BLADES. BLADES MAY BREAK IF BENT AND MAY RESULT IN BODILY INJURY. CLOSE OR COVER BLADE WHEN NOT IN USE.

BLADE CHANGE INSTRUCTIONS

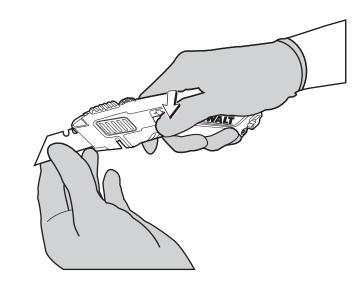


EXTEND SLIDER FORWARD



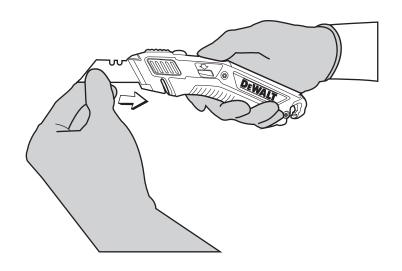
2

PRESS AND HOLD LEVER, REMOVE BLADE



3

INSERT NEW BLADE AND PUSH UNTIL IT LOCKS (LEVER DOES NOT NEED TO BE HELD DOWN)



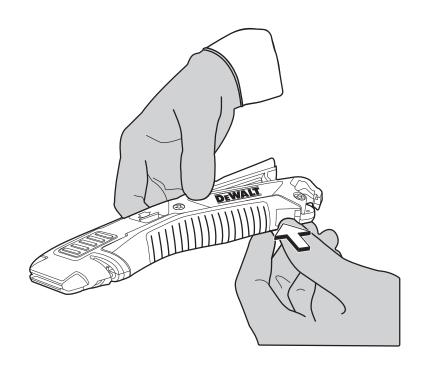


WEAR SAFETY GOGGLES. BLADES ARE EXTREMELY SHARP. HANDLE WITH CARE. WEAR CUT RESISTANT GLOVES TO PROTEC HANDS. DO NOT BEND BLADES. BLADES MAY BREAK IF BENT AND MAY RESULT IN BODILY INJURY. CLOSE OR COVER BLADE WHEN NOT IN USE.

BLADE STORAGE INSTRUCTIONS



PUSH TAB UPWARD TO RELEASE TOP STORAGE DOOR



2

PUSH TAB UPWARD TO RELEASE TOP STORAGE DOOR

STORAGE SPACE CAN STORE UP TO 5 BLADES

