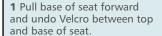
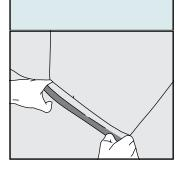


Truck Fitting Guide

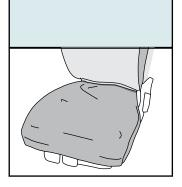


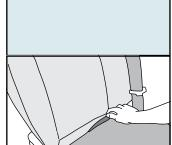


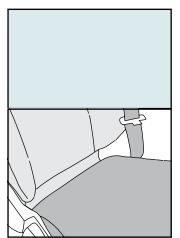
Put the base seat cover over the front corners of the seat and tighten the cover back.



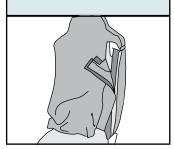
Fasten the Velcro at the back of the cover to the Velcro on



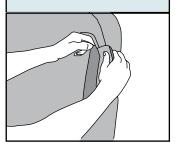


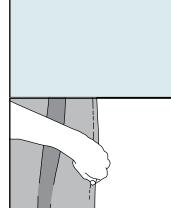


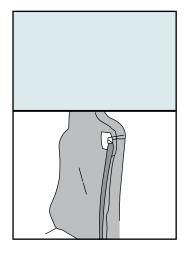
Open the side Velcro of the top cover and slide over the bask cushion of the seat.



Fasten the cover under the seats integral seatbelt and attach the Velcro back together.







Attach the Velco at the bottom of the top cover to the Velcro at the back of the base cover.

And you're done.

