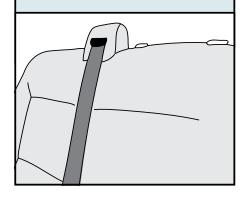
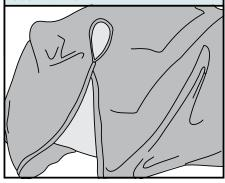


CP12 Fitting Guide

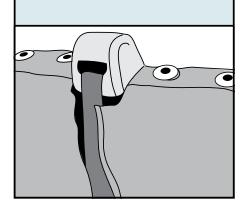
Remove headrest from seat. *Caution,* the headrest stalks can be coated with a small amount of grease.



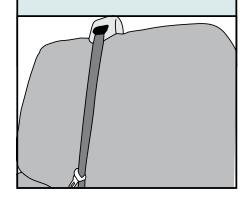
Undo central Velcro and place cover over seat. Pull the cover firmly over the seat. Note, the gap between the back of the seat and the vehicle's bulkhead can be tight, force the cover into place one side at a time.



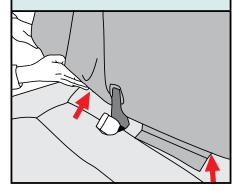
Align headrest plastic insertion points with the holes in the seat cover.



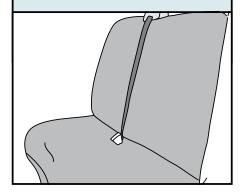
Pull tight and fasten central Velcro from top to bottom, keeping it as equal and square as possible.



Pull the front of the cover down and push the two "Tuck-in" pouches between the back and the base of the seat.



Pull the base part of the cover over the base cushion of the seat, allowing the elasticated apron to wrap around underneath seat.



Reattach the headrests, and you're done.

