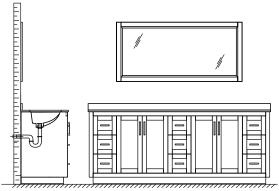
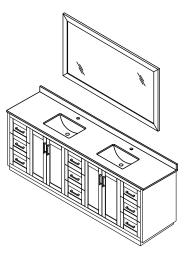
WYNDHAM Collection

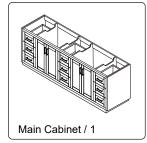


- Prior to installation please check received items against the "Packing List".
 Please report any missing items to your retailer immediately.
- Protect all surfaces from sharp objects, high heat sources, direct prolonged sunlight and chemical hazards.
- Professional installation recommended.
- Please install on a level surface. If minor door and drawer alignment is required, please follow the easy directions below.
- Backsplash comes in two pieces.

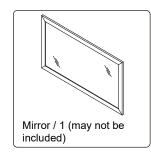


PACKING LIST

(Not all components may be included, depending upon your purchase)



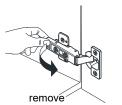


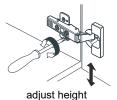


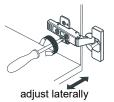


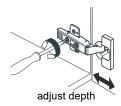
HOW TO ADJUST HINGES (if required)











REQUIRED TOOLS NOT IN BOX













Silicone sealant

Spirit Level

Phillips Screwdriver

Tape measure

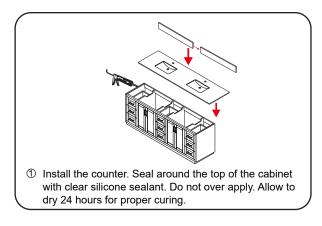
Pencil

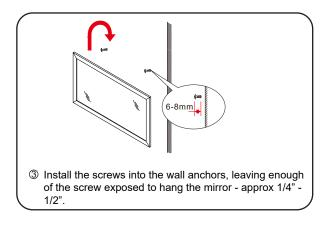
Electric Drill

WC-2929-84-DBL Installation Guide

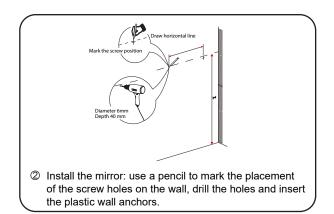
WYNDHAM Collection

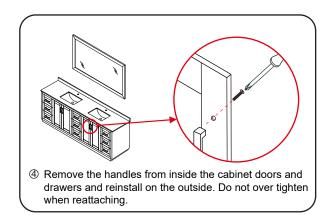
INSTALLATION INSTRUCTIONS

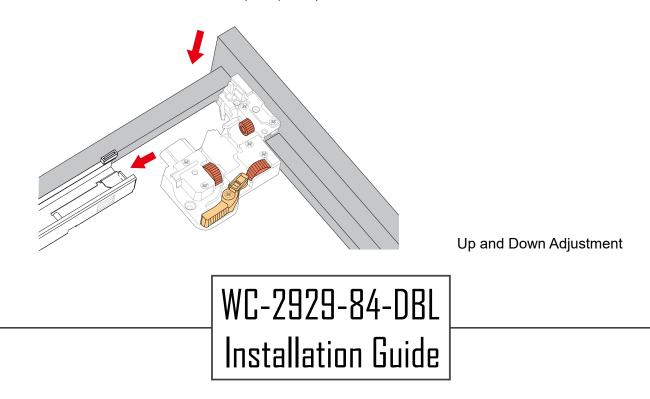




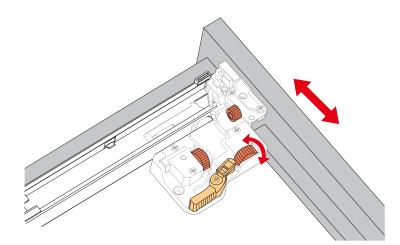
HOW TO ADJUST DRAWER SLIDES (if required)



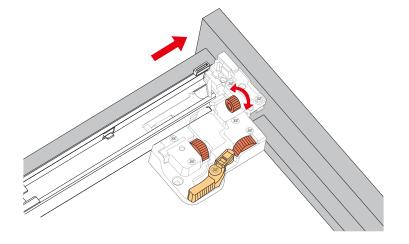




WYNDHAM Collection



Side Adjustment



Depth Adjustment



Scan the QR code with your phone to watch detailed video instructions or visit www.wyndhamcollection.com/3dslides

