

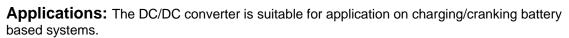
TECHNICAL DATASHEET #TDAX081520 Isolated 48VDC/24VDC Converter

48Vdc/24Vdc, 312W P/N: AX081520

Power stepped down from 48Vdc to 24 Vdc for electronic control systems on vehicles, telecom equipment and in other harsh operating environments

Features:

- 48Vdc/24Vdc, 312 Watts
- Isolated
- Can connect to -48Vdc input
- Typical efficiency of 93%
- Input inrush current limit
- Thermal protection for over temperature
- Reverse battery, over and under-voltage protection
- Short circuit and overcurrent protection
- -40 to 85 °C (-40 to 185 °F) operating
- IP67
- EMI/EMC compliant
- CE marking
- 1 TE Deutsch DTP13-4P connector
- Compact: 8.50 x 5.125 x 2.50 inches (215.90 x 130.18 x 63.50 mm)
- Can be used in a current sharing configuration
- Redundancy for parallel application



- Off-highway Equipment
- Telecom

Ordering Part Numbers:

48V/24V, Isolated DC/DC Converter P/N: AX081520

Accessories:

Mating Wire Harness, 2 m: AX070103

or Mating Plug Kit: AX070117

To purchase the DC/DC Converter and mating wire harness as a KIT (AX081520 converter, AX070103 wire harness), the ordering P/N is **AX081520K**.



Technical Specifications:All specifications are typical at nominal input voltage and 25 degrees C unless otherwise specified.

Input Specifications		Output Specifications	
Power Source	48 Vdc nominal	Nameplate Rating (Output Power)	312 VA nominal
Operating Voltage Range	36 to 72 Vdc	Output Current (DC)	13 A continuous
Maximum Input Current	10ADC @ 36Vdc	Output Voltage	24 Vdc ± 4%
Reverse Voltage Protection	Provided	Output Voltage Ripple	V _{O(RIPPLE)} ≤ 100 mVpp
Under-voltage Shutdown	30 Vdc typical	Turn-on time (at full load)	900 ms typical
Over-voltage Shutdown	75 Vdc typical	Stability	Stable at all loads (no minimum load requirement)
	•	Transient Response	250 mV/2 ms (25%-75% Load)
		Short Circuit Current	Protection provided Self-recovery 16A current limit

General Specificatio	ns			
Approvals	CE marking			
Efficiency	93% Refer to Figure 1.0.			
Isolation	707 Vdc minimum			
Enclosure	Cast Aluminum housing, integral gasket and connector 8.14 x 5.83 x 2.50 inches (206.82 x 148.00 x 63.25 mm) L x W x H including integral connectors Refer to the dimensional drawing, Figure 2.0.			
Protection	IP67			
Weight	4.20 lb. (1.9 kg)			
Vibration	MIL-STD-202G, Test 204D and 214A (Sine and Random) 10 g peak (Sine) 7.86 Grms peak (Random)			
Shock	MIL-STD-202G, Test 213B 50g			
Temperature Rating	Operating: -40 to 85°C (-40 to 185°F) Storage: -50 to 90°C (-58 to 194°F)			
Electrical Pinout	Connector: 1 Deutsch IPD DTP13-4P			
	Pin # Description			
	1 Input +			
	2 Input -			
	3 Output -			
	4 Output +			
	For use with -48Vdc input, connect Input + to 0V and Input – to -48Vdc. The output will be +24V. A mating plug assembly, P/N: AX070117 , is available and is comprised of Deutsch P/N: DTP06-4S, WP4S and four contact sockets 0462-203-12141. Alternatively, a mating wire harness is available as P/N: AX070103 . It has the following wire colours and pin out. Pin# 1 Red Batt+			
	Pin# 2 Black Batt- Pin# 3 White/Black Output- Pin# 4 White/Red Output+			

TDAX081520 2

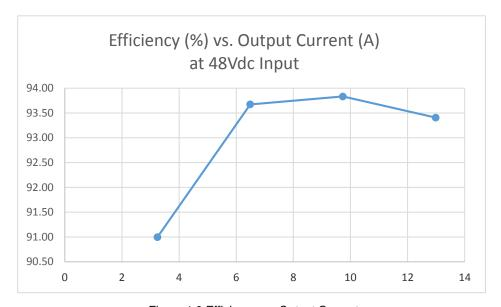


Figure 1.0 Efficiency vs. Output Current

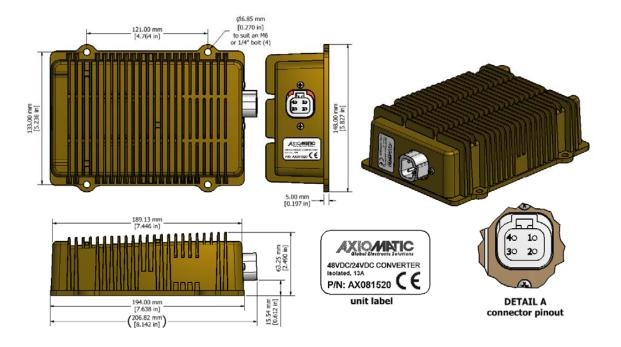


Figure 2. 0. – Dimensional Drawing

Specifications are indicative and subject to change. Actual performance will vary depending on the application and operating conditions. Users should satisfy themselves that the product is suitable for use in the intended application. All our products carry a limited warranty against defects in material and workmanship. Please refer to our Warranty, Application Approvals/Limitations and Return Materials Process as described on www.axiomatic.com/service.html.

Form: TDAX081520-08/13/18

TDAX081520 3