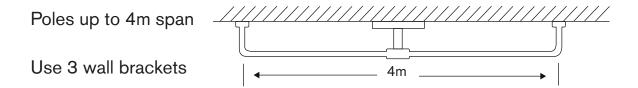
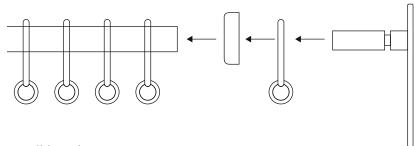


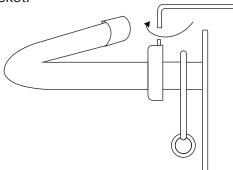
## FITTING CAMERON FULLER FRENCH STYLE POLES



- 1. Fit the wall bracket, measure the exact distance between the brackets and trim poles to length
- 2. Before fitting the pole onto the wall bracket, put all the required rings on that side of the pole minus one, then the lock collar, then the last end ring.



3. Slide the pole onto the wall bracket.



4. Tighten up the lock collar hex key using the key provided. The screw should go through the hole in the pole and lock into the wall bracket.