

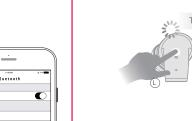
USER MANUAL

Take out earphones from the charging case, it will automatically power On.

Power On & Pairing

Select 'CB-Opera' from Bluetooth list

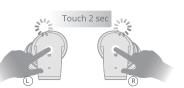
Approach 1 - With Charging Case



Incoming call Approach 2 - Without Charging Case

Power On: Touch and hold the earbuds for 8 secs. Prompt sound 'Power On'

Pairing: Right earbud - Blue & white light flashes, On the phone's BT list, select 'CB-Opera' Note: Right earbud is the master.¤



Answer call/End call

Tap the Left/ Right earphone once

Reject call
Touch the Left/Right earbuds for 3 secs

Music

Pause / Play Tap the Left / Right earphone once

Voice Assistant Tap the Left/ Right earphone 3 times

Change Song Double-tap the Left/Right earphone

Adjust Volume Touch and hold the Left/Right earphone

Power Off

Mode -Without Charging Case

Turn off Bluetooth to disconnect the earphones Touch either one earphone for 10 sec to power off both



Single Mode (Without charging case) Turn off both earbuds.

Touch & hold the left/right earbuds for 4 secs to enter pairing mode.

Select 'CB-Opera' from the phone's BT list⁻

Game Mode

Game Mode ON: Tap Left/Rigth earphones 4 times with prompt sound: Game mode

Game Mode OFF: Tap Left/Rigth earphones 4 times with prompt sound: Game Off

Charging

Earphones:

Open and close the charging case cap, wait for 3 seconds. The leftmost/rightmost LED light on: Left/Right earphone is charging LED light off: Fully charged

Note: It takes about 1.5 hours to fully charge the earphones

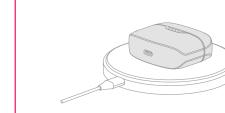
Charging Case: —

Put the earphones back to the case Lights on charging case stand for the remaining battery capacity

Note: It takes about 1.5-2 hours to fully charge the charging case

Wireless Charging Support

Put the charging case on the wireless charging pad Note: It takes about 2.5hrs to fully charge the charging case



TCROSSBEATS

© +91 8050056565 **\C** +91 8050056565