

MT8071iER1

Rear-Mount HMI



Feature

- 7" 800 x 480 TFT LCD, LED Backlight
 Highly flexible customized exterior design
- Fighty heatble customized extends design
 Easy installation in embedded application, the mounting brackets can fit different wall thicknesses
 Perfectly flush with control plate at front, dust-proof and
- waterproof flat cabinet
- Fan-less Cooling System
- COM2 and COM3 RS-485 support MPI 187.5K, please use one at one time
- PCB coating process ensures high reliability to resist from corrosion in harsh environment.
- Built-in Power Isolation
 - NEMA4 / IP65 (With Proper Overlay Installed)

Display	Display	7" TFT
	Resolution	800 x 480
	Brightness (cd/m ²)	400
	Contrast Ratio	800:1
	Backlight Type	LED
	Backlight Life Time	>30,000 hrs.
	Colors	16.7M
	LCD Viewing Angle (T/B/L/R)	80/60/80/80
Touch Panel	Туре	4-wire Resistive Type
	Accuracy	Active Area Length(X)±2%, Width(Y)±2%
Momory	Flash	128 MB
	RAM	128 MB
Processor		32-bit RISC 600MHz
I/O Port	SD Card Slot	N/A
	USB Host	USB 2.0 x 1
	USB Client	N/A
	Ethernet	10/100 Base-T x 1
	COM Port	COM1: RS-232,COM2: RS-485 2W/4W,COM3: RS-485 2W
	RS-485 Dual Isolation	N/A
	CAN Bus	N/A
	HDMI	N/A
	Audio Output	N/A
	Video Input	N/A
RTC		Built-in
Power	Input Power	24±20% VDC
	Power Isolation	Built-in
	Power Consumption	450mA@24VDC
	Voltage Resistance	500VAC (1 min.)
	Isolation Resistance	Exceed 50M Ω at 500VDC
	Vibration Endurance	10 to 25Hz (X, Y, Z direction 2G 30 minutes)
	PCB Coating	Yes
	Enclosure	Plastic
	Dimensions WxHxD	189.6 x 137.1 x 34.3 mm
		174.6 mm x 113.6 mm
	Panel Thickness	1.5 mm [0.06"] ~ 3.5 mm [0.13"]
	Weight	Approx. 520 g
	Mount	Rear mount
	Protection Structure	NEMA4 / IP65*
	Storage Temperature	-20° ~ 60°C (-4° ~ 140°F)
	Operating Temperature	0° ~ 50°C (32° ~ 122°F)
	Relative Humidity	10% ~ 90% (non-condensing)
Certificate	CE	CE marked
Software		EasyBuilder Pro V4.10.04 or later versions
*Note: Drotection	Structure IDCE can be expected	d if you office the Overlay (year prepared) on the corean of

*Note: Protection Structure IP65 can be expected if you affix the Overlay (user-prepared) on the screen of the unit and the surroundings. Weintek does not guarantee the protective structure. IP65: Dust tight, protected against water jets.

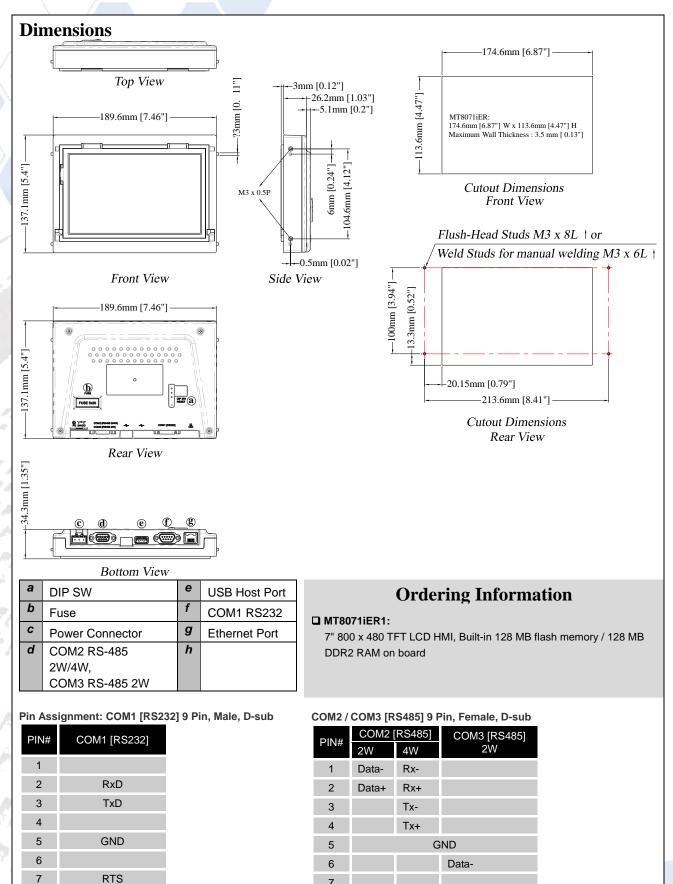
WEINTEK

CTS

8

9

MT8071iER1



8

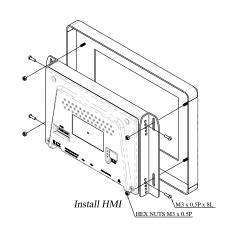
9

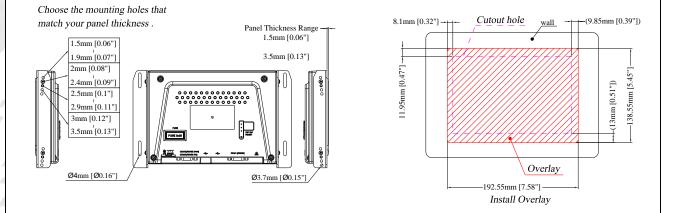
Data+



MT8071iER1

Installation





- 1. Around the cutout on the control cabinet, draw the reference lines for positioning the overlay.
- 2. Select the mounting holes according to the wall thickness of control cabinet and secure the mounting brackets onto both sides of the HMI unit.
- Wall Thickness: 1.5 mm [0.06"] ~ 3.5 mm [0.13"]
- 3. Secure the HMI to the cabinet by four studs.
- 4. Affix the overlay (user-prepared) to the cabinet front surface.

Contact: WEINTEK USA., INC. Phone: +1-425-488-1100 Web: www.weintekusa.com MT8071iER1_Datasheet_ENG_20210721