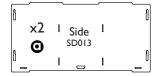
Parts

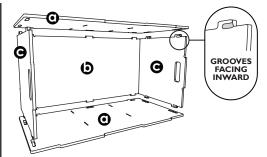


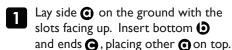


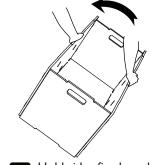




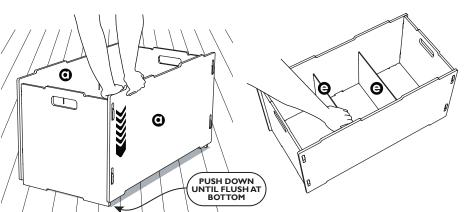








Hold sides firmly and rotate upright.



Place crate on hard floor, then press down each corner in turn to tighten.

Pop *optional* dividers **(a)** into place, as shown.

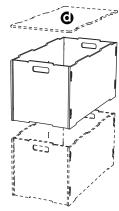


Simple. Modern. American Made.



Watch our Assembly Video at sprout-kids.com/cra

Or talk to our customer service agent at: (877) 765-7860



Adult assembly only

Assemble completely before use

Weight capacity 50 lbs