

7750 Georgetown Road Indianapolis, IN 46268 800-289-3637 • Fax 800-882-0086

Project Name:	
Location:	
Item #:	Qty:
Model:	

www.CentralRestaurant.com

GLASS DOOR REACH-IN REFRIGERATION

Model:



69K-129HC



69K-130HC






69K-130HC

REFRIGERANT

Environmentally-friendly R290a

ELECTRIC

120/60Hz/1 Ph (NEMA 5-15)



NEMA 5-15P

Central Glass Door Reach-In Refrigeration pairs durability and longevity with visual appeal. Featuring an energy efficient bottom mounted compressor, these glass door refrigerators effectively keep product at the ideal temperature to preserve freshness and extend shelf life. The simple to use but precise solid state digital controls allow for accurate and flexible use of the unit.

FEATURES

- 4" diameter swivel casters come standard
- Three (3) heavy-duty, adjustable, PE coated wire shelves per section
- Locking doors to prevent unauthorized access
- LED interior lighting
- Available in 115V/60Hz/1

TEMPERATURE

- Holding temperature: 34° to 41°F (1° to 5°C)
- Digitally controlled temperature regulation maintains optimum storage temperature
- LED display is easily viewed from exterior
- Automatic defrost system maintains the ideal storage conditions at all times

CONSTRUCTION

- Exterior and interior material: Durable, easy to clean stainless steel
- CFC-free polyurethane insulated walls and doors
- Oversized bottom mounted compressor delivers rapid cooling and temperature recovery
- Integral condensate evaporator eliminates need for a floor drain connection
- Dual-pane glass doors with heavy-duty hinges







Friendly





Environmentally Exceeds today's energy consumption standards

WARRANTY (USA / CANADA)

Three (3) year parts and on-site labor Five (5) year compressor

Administered by Central, 800-289-3637

Due to periodic changes in designs, methods, procedures, policies and regulations, the specifications contained in this sheet are subject to change without notice. While we exercise good faith efforts to provide information that is accurate, we are not responsible for errors or omissions in information provided or conclusions reached as a result of using the specifications. By using the information provided, the user assumes all risks in connection with such use.

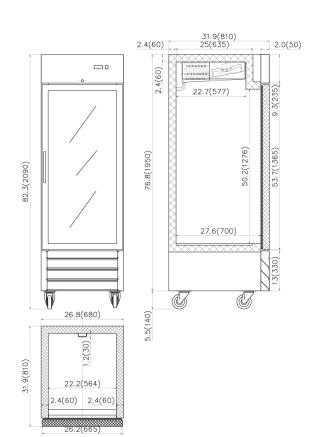


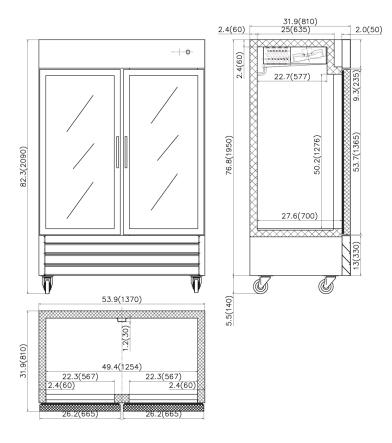
7750 Georgetown Road Indianapolis, IN 46268 800-289-3637 • Fax 800-882-0086

Project Name:	
Location:	
Item #:	Qty:
Model:	

www.CentralRestaurant.com

GLASS DOOR REACH-IN REFRIGERATION





69K-130HC

		Exterior Dimensions in / mm	Interior Dimensions In / mm	Capacity	Temperature Range	Voltage	Max Amp Draw	Adjustable Shelves	R290a Charge Size	Unit Weight	Shipping Weight
Γ,	69K-129HC	26.8 x 31.9 x 82.3	22.2 x 27.6 x 50.2	23 Cu Ft	33°-41°F	115V/60Hz/1	6	3	3 oz	293 lb	366 lb
<u>'</u>	Dak-15auc	681 x 810 x 2090	564 x 700 x 1276	603 L	1°-5° C					133 kg	166 kg
		53.9 x 31.9 x 82.3	49.4 x 27.6 x 50.2	49 Cu Ft	33°-41°F	115V/60Hz/1	9	6	3.7 oz	478.4 lb	597 lb
	69K-130HC	1370 x 810 x 2090	1254 x 700 x 1276	512.5 L	1°-5° C					217 kg	272 kg