VAISALA www.vaisala.com

HMT360 Series Intrinsically Safe Humidity and Temperature Transmitters



The Vaisala HUMICAP® Humidity and Temperature Transmitter HMT361 wall mount transmitter, shown with six probe options, is designed specifically for hazardous and explosive environments.

Features/Benefits

- Measures humidity and temperature, outputs also dew point, mixing ratio, absolute humidity and wet bulb temperature
- Safe operation with the entire transmitter in hazardous areas: Division 1 and 2 (USA, Canada), Categories 1G / Zone 0 and 1D / Zone 20 with protection cover (EU)
- Intrinsically safe
- Designed for harsh conditions
- Vaisala HUMICAP® Sensor features high accuracy, excellent long-term stability, and negligible hysteresis
- Six probe options
- Temperature range between -70 ... +180°C (-94 ... +356°F) depending on the probe option
- NIST traceable (certificate included)

The Vaisala HUMICAP® Humidity and Temperature Transmitter Series HMT360 are the ideal solution for measuring humidity in hazardous areas. They operate safely and reliably even in the most hazardous classifications. The HMT360 transmitters' proven performance and technology conform with rigorous international standards.

Intrinsically Safe

The entire HMT360 transmitter can be installed directly in explosive areas. It can withstand continuous exposure to potentially explosive environments that contain flammable gases or dust.

Customized Configuration

Due to the microprocessor based electronics, options and accessories, the HMT360 series is truly flexible.

Customers may specify the transmitter configuration when ordering the instrument, however changes in configuration can also easily be made in the field.

Interchangeable Probes

The HMT360 offers six probe options for various applications:

HMP361 - wall mount
HMP363 - confined spaces
HMP364 - pressurized spaces
HMP365 - high temperature
HMP367 - high humidity
HMP368 - pressurized
pipelines

The interchangeable probes enable fast and easy removal or re-installation when required. Calibration, for example, is easy to perform due to the modular structure. All calibration coefficients are included in the probe unit itself, which means that probes can be switched between transmitter bodies without losing the accuracy.

Optimized Sensors

In addition to the standard Vaisala HUMICAP® Sensor, an application specific, very chemically durable sensor is also available.

Long-term Solution

The HMT360 transmitters are an investment; their rugged design, combined with trouble-free operation, ensure a long-term solution for monitoring humidity and dew point in explosive environments.

Customized calibration and maintenance contracts for the HMT360 series are available on request.















Interchangeable Probes for HMT360 Intrinsically Safe Humidity and Temperature Transmitter



The HMP361 probe in this picture has a stainless steel netting filter.

Technical Data

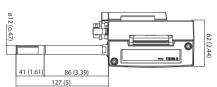
HMP361 for wall mounting

Temperature range $-40 \dots +60 \,^{\circ}\text{C}$ $(-40 \dots +140 \,^{\circ}\text{F})$

Probe diameter 12 mm

Dimensions

Dimensions in mm (inches)





The HMP363 probe is small and fits into tight spaces. This one is connected with a teflon cable.

Technical Data

HMP363 for confined spaces

Temperature range with

teflon cable -40 ... +120 °C (-40 ... +248 °F)

rubber cable $-40 \dots +80 \, ^{\circ}\mathrm{C}$

(-40 ... +176 °F)

12 mm

Probe cable length 2, 5 or 10 meters

Probe diameter
Installation

Duct installation kit 210697

Cable Gland M20x1.5

with splitting seal HMP247CG


Swagelok for 12mm

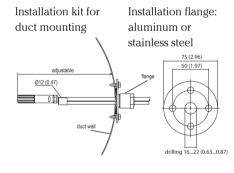
probe, 1/2" NPT

thread SWG12NPT12

Dimensions

Dimensions in mm (inches)







The HMP364 probe is designed for measurement in pressurized spaces or vacuum chambers.

Technical Data

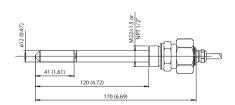
HMP364 for high pressure

Temperature range $-70 \dots +180 \, ^{\circ}\mathrm{C}$ $(-94 \dots +356 \, ^{\circ}\mathrm{F})$ Pressure range $0 \dots 10 \, \mathrm{MPa}$ Probe cable length $2,5 \, \mathrm{or} \, 10 \, \mathrm{meters}$ Probe diameter $12 \, \mathrm{mm}$

Fitting body M22x1.5 17223 Fitting body NPT1/2 17225

Dimensions

Dimensions in mm (inches)





The HMP365 probe is designed for high temperature environments.

Technical Data


HMP365 for high temperature

Temperature range -70 ... +180 °C (-94 ... +356 °F) 2, 5 or 10 meters Probe cable length Probe diameter 13.5 mm Installation Mounting flange 210696 Cable Gland M20x1.5 HMP247CG with splitting seal

Dimensions

Dimensions in mm (inches)







The HMP367 probe is constructed to be installed in environments with high humidities.

Technical Data

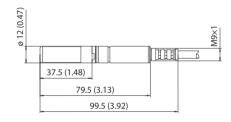
HMP367 for high humidities

-70 ... +180 °C Temperature range (-94 ... +356 °F) Probe cable length 2, 5 or 10 meters Probe diameter 12 mm Installation Duct installation kit 210697 Cable Gland M20x1.5 with splitting seal HMP247CG Swagelok for 12mm

Swagelok for 12mm probe, 1/2" NPT thread SWG12NPT12

Dimensions

Dimensions in mm (inches)





The HMP368 probe enables flexible installation in pressurized pipelines.

Technical Data

HMP368 for pressurized pipelines

probe, 3/8" ISO thread

-70 ... +180 °C Temperature range (-94 ... +356 °F) Pressure range 0 ... 4 MPa Probe cable length 2, 5 or 10 meters Probe diameter 13.5 mm/12 mm

Two probe lengths available.

Installation

Fitting body ISO1/2 solid structure

DRW212076SP

SWG12ISO38

Fitting body NPT1/2 solid structure

NPTFITBODASP

Ball valve ISO 1/2 with welding joint

BALLVALVE-1

Dimensions

Dimensions in mm (inches)



Technical Data

Performance

RELATIVE HUMIDITY Measurement range 0 ... 100 % RH Accuracy (including non-linearity, hysteresis, and repeatability) with Vaisala HUMICAP® 180R for typical applications at +15 ... +25 °C (59 ... +77 °F) ± 1.0 % RH (0 ... 90 %RH) ±1.7 %RH (90 ... 100 %RH) at -20 ... +40 °C (-4 ... +104 °F) $\pm (1.0 + 0.008 \text{ x reading})$ at -40 ... +180 °C (-40 ... +356 °F) $\pm (1.5 + 0.015 \text{ x reading})$ with Vaisala HUMICAP® 180,2 for application with demanding chemical environment at -10 ... +40 °C (14 ... +104 °F) $\pm (1.0 + 0.01 \text{ x reading}) \% RH$ at -40 ... +180 °C (-40 ... +356 °F) \pm (1.5 + 0.02 x reading) %RH Factory calibration uncertainty (+20 °C) ± 0.6 % RH (0 ... 40 %RH) ± 1.0 % RH (40 ... 97 %RH) (Defined as ±2 standard deviation limits. Small variations possible, see also calibration certificate.) Response time (90 %) at +20 °C (+68 °F) in still air with grid filter 17 s 50 s with grid + steel netting filter with sintered filter 60 s

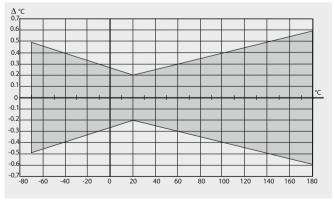
TEMPERATURE

-70 ... +180 °C (-94 ... +356 °F) Measurement range (depends on selected probe) Typical accuracy of electronics at +20 °C (+68 °F) ±0.2 °C (0.36 °F)

Typical temperature dependence

0.005 °C/°C (0.005 °F/°F) of electronics Sensor Pt1000 RTD Class F0.1 IEC 60751

Accuracy over temperature range



OTHER VARIABLES

Optionally available dew point temperature, mixing ratio, absolute humidity, wet bulb temperature.

Operating Environment

Temperature range

operating temp, range for

electronics -40 ... +60 °C (-40 ... +140 °F) with display -20 ... +60 °C (-4 ... +140 °F) storage -40 ... +70 °C (-40 ... +158 °F) Pressure range see probe specifications

Complies with EMC standard EN61326-1, Electrical equipment for measurement, control and laboratory use - EMC requirements; Industrial Environment.

NOTE! IEC 1000-4-5 complies only when using external EXi approved surge arrester in the safe area.

Inputs and Outputs

12 ... 28 V Operating voltage with serial port (service mode) 15 ... 28 V Analog outputs two-wire 4 ... 20 mA, one standard, one optional Typical accuracy of analog outputs at +20 °C ±0.05% full scale Typical temperature dependence 0.005% / °C (0.005% / °F) full scale of analog outputs Analog outputs connection via safety barriers RS232C serial output for service use connector type RJ45 Display two-line LCD

Mechanics

i icciiaiiics	
Connections	screw terminals, 0.332.0 mm
	2 wires (AWG 14-22)
Cable bushings	For 7.512mm or 1015mm cable
	diameters (M20)
Conduit fitting	NPT 1/2" (M20)
Housing material	G-AlS ₁ 10Mg (DIN 1725)
Housing classification	IP66 (NEMA 4X)
Housing weight	950 g

Options and Accessories

Duct installation kit (for HMP363/367)	210697				
Mounting flange (for HMP365)	210696				
Ball valve ISO 1/2 with welding joint	BALLVALVE-1				
(for HMP368)					
pressure range at $+20$ °C ($+68$ °F):	0 20 bar (0 290 psia)				
(during installa	tion max. 10 bar (145 psia)				
Calibration adapter for HMK15	211302				
Serial interface cable for PC					
connectors RJ45 - D9 female	25905ZZ				
Galvanic isolator	212483				
Zener barrier	210664				
Protection cover (for use in the	214101				
presence of combustible dust, ATEX)	II 1 D IP65 T = 80 °C				

Classification with Current Outputs

EUROPE / VTT						
EU (94/9/EC, A	TEX100a)	II 1 G	Ex ia IIC T4 Ga			
		VTT 09 A	ATEX 028 X issue No: 2			
Safety factors	U	$I_{i} = 28 \text{ V}, I_{i} =$	$100 \text{ mA}, P_i = 700 \text{ mW}$			
		$C_i = 1$	nF, L negligibly low			
Environmental sp	pecifications					
T_{amb}		-40 ·	+60 °C (-40 +140 °F)			
P_{amb}			0.8 1.1 bar			
	ion (with prote	ection cover)	II 1 D (IP65 T=70 °C)			
			VTT 04 ATEX 023X			
USA (FM)	Classes	I, II, III, Divis	ion 1, Groups A-G and			
		Division 2	, Groups A-D, F and G			
		F	M Project ID: 3010615			
Safety factors:			$S VDC$, $I_{max} = 100 \text{ mA}$,			
	$C_i = 1 \text{ nF}, L_i = 0$	$P_i = 0.7 W,$	$T_{amb} = 60 ^{\circ}\text{C} (140 ^{\circ}\text{F}), T5$			
JAPAN (TIIS)			Ex ia IIC T4			
		C	ode number: TC20238			
Safety factors:			$I_i = 100 \text{ mA}, C_i = 1 \text{ nF},$			
	$P_i =$	$0.7 \text{ W}, L_i = 0$	$T_{amb} = 60 ^{\circ}\text{C} (140 ^{\circ}\text{F})$			
CANADA (CSA)						
Class I	Division	1 and Division	n 2, Groups A, B, C, D;			
Clace II	Division 1 and Division 2 Groups G and					

Class II Division 1 and Division 2, Groups G and Coal Dust;

Class III CSA File No: 213862 0 000, CSA Report: 1300863 $T_{amb} = 60 \, ^{\circ}\text{C}, \quad T4,$ Safety factors:

Intrinsically safe when connected as per

Installation Drawing DRW213478.

CHINA (PCEC) Ex ia II CT4

Certificate No. CE092145

Standard GB3836.1-2000 and GB3836.4-2000

Ex ia IIC T4 Ga IECEx (VTT) IECEx VTT 09.0002x issue No: 2

Safety factors $U_i = 28 \text{ V}, \quad I_i = 100 \text{ mA}, \quad P_i = 700 \text{ mW}$

 $C_i = 1 \text{ nF}, L_i \text{ negligibly low}$

Environmental specification

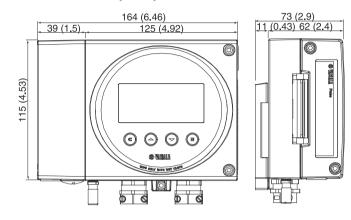
 $\begin{matrix} T_{amb} \\ P_{amb} \end{matrix}$ -40 ... +60 °C (-40 ... +140 °F) 0.8 ... 1.1 bar EAC (Russia, Kazakhstan, 0Ex ia IIC T4 Ga X Belarus) (T RCU) Certificate No. RU C-FI.МШ06.В.00068

Environmental specifications

 $\boldsymbol{T}_{\mathrm{amb}}$ -40 ... +60 °C (-40 ... +140 °F) 0.8 ... 1.1 bar

Dimensions

Dimensions in mm (inches)



Accessories

		HMT361	HMT363	HMT364	HMT365	HMT367	HMT368
Accessory	part number						
Ball valve ISO 1/2 with welding joint	BALLVALVE-1						\checkmark
Cable Gland M20 x 1.5 with splitting seal	HMP247CG		\checkmark		\checkmark	\checkmark	
Duct installation kit	210697		$\sqrt{}$			√	
Fitting body ISO1/2 solid structure	DRW212076SP						\checkmark
Fitting body M22 x 1.5	17223			√			
Fitting body NPT1/2	17225			$\sqrt{}$			
Fitting body NPT1/2 solid structure	NPTFITBODASP						\checkmark
Mounting flange	210696				$\sqrt{}$		
Swagelok for 12mm probe, 1/2" NPT thread	SWG12NPT12		$\sqrt{}$			√	
Swagelok for 12mm probe, 3/8" ISO thread	SWG12ISO38		$\sqrt{}$			\checkmark	
Galvanic isolator	212483	√	$\sqrt{}$	√	$\sqrt{}$	√	\checkmark
Zener barrier	210664	$\sqrt{}$	$\sqrt{}$	$\sqrt{}$	$\sqrt{}$	√	\checkmark



