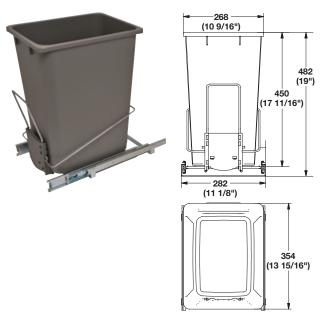
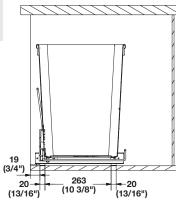
# HAFELE

## **Bottom Mount Wire Waste System**

- Easy to install with 4 screws in the floor of the cabinet
- Front bracket slides up against the back side of the face frame for easy mounting
- Durable steel frame
- For use behind a hinged door

Weight capacity: 88 lbs.







## Frame with Single Waste Bin

 $W \times D \times H$ : 268 x 356 x 482 mm (10 9/16" x 14" x 19") Capacity: 36 quarts

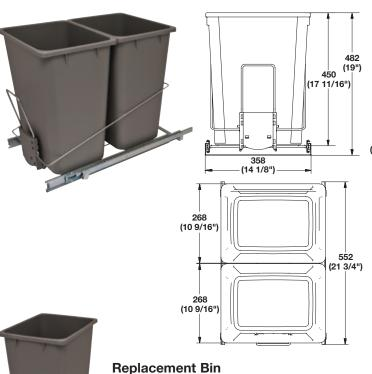
Material: Holder: Steel; Finish: chrome Bin: Plastic; Color: gray

Item No. 503.88.990

### Supplied With

Frame Bin

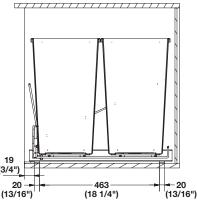
Mounting Screws



Capacity: 36 quarts
Material: Plastic
Color

gray

Item No. 503.88.521



#### Frame with Double Waste Bins

W x D x H:  $358 \times 552 \times 482$  mm (14 1/8" x 21 3/4" x 19") Capacity: 2 x 36 quarts (72 quarts)

Material: Holder: Steel; Finish: chrome Bins: Plastic; Color: gray

Item No.
503.88.991

### Supplied With

Frame

Bins

Mounting Screws

Dimensions in mm Inches are approximate