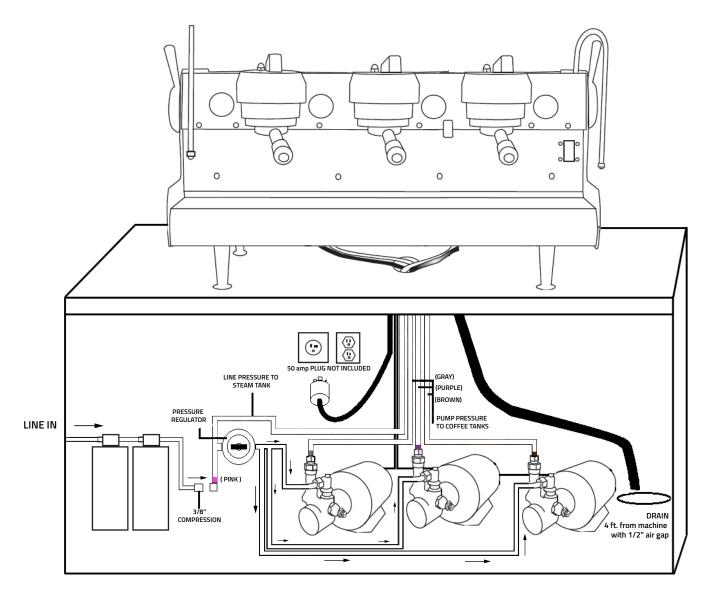
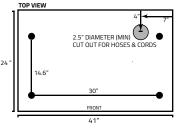
## **3 GROUP MVP HYDRA INSTALLATION PREP GUIDE**

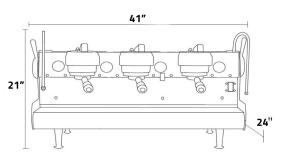


PINK =LINE IN FROM WATER FILTRATION TO THE STEAM TANK GRAY =LINE TO GROUP 1 (LEFT WHEN FACING MACHINE) PURPLE = LINE TO GROUP 2 (CENTER) BROWN = LINE TO GROUP 3 (RIGHT WHEN FACING MACHINE)



## **QUICK REFERENCE SPECIFICATIONS:**

DIMENSIONS: 21" (H) " 41"(W) 24" (D) WEIGHT: 218 lbs. (FULL) ELECTRICAL: Volts: 220/ Amps 40 PLUMBING: Line Pressure of 50 psi (minimum) FITTING: 3/8" MPT w/ shut-off DRAINAGE: Within 4 feet of the machine



FOR COMPLETE INSTALL INSTRUCTIONS, PLEASE REFER TO TECHNICAL MANUAL PAGES 8-15