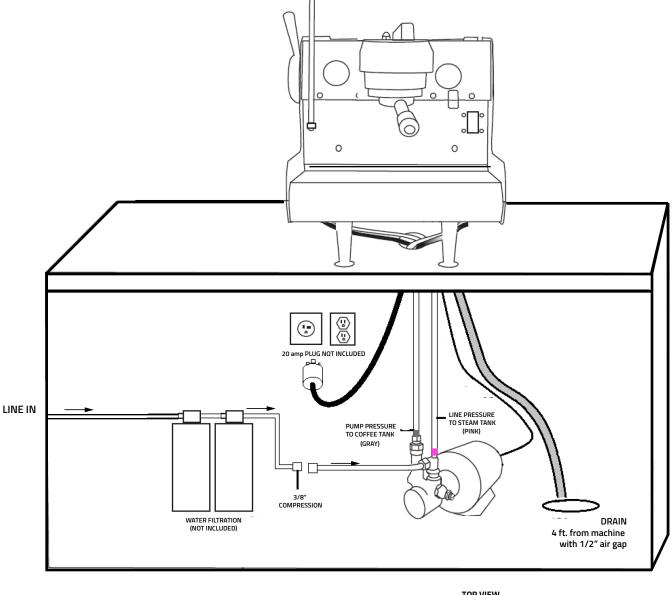
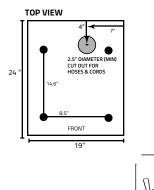
1 GROUP MVP HYDRA INSTALLATION PREP GUIDE

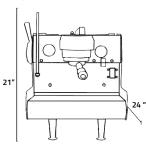


PINK = LINE IN FROM WATER FILTRATION TO THE STEAM TANK GRAY = LINE TO GROUP 1 (LEFT WHEN FACING MACHINE)



DIMENSIONS: 21" (H) " 19"(W) 24" (D) WEIGHT: 115 lbs. (FULL) ELECTRICAL: Volts: 220/ Amps 16 PLUMBING: Line Pressure of 50 psi (minimum) FITTING: 3/8" MPT w/ shut-off DRAINAGE: Within 4 feet of the machine





19″