Commercial Tapware





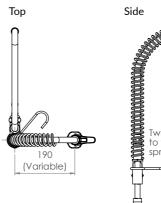
Compact Single Bench Mount Pre-Rinse Unit with Pot Filler

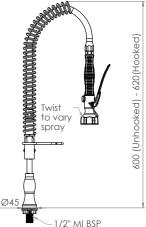
WARRANTY

T-3M53106-C – 6" pot filler

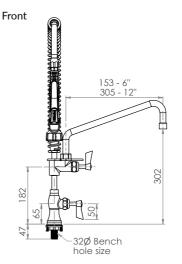
T-3M53112-C - 12" pot filler

- Full S/S construction
- Single control tap for single temperature, cold or pre-mixed water
- Compact model designed for applications where space saving is a priority
- Equipped with a water saving 6 star 4.5LPM variable trigger valve
- Wall bracket included
- Available with 6" or 12" pot filler 4 star 7.5LPM
- Fully assembled and bench tested, with a unique traceable serial number
- Working pressure range 150kPa-500kPa
- Maximum operating temperature 80 degrees









3monkeez.com.au