

Self-Contained Ice Machine Flake - 120kg/24h - 60kg Capacity

Ice Machines



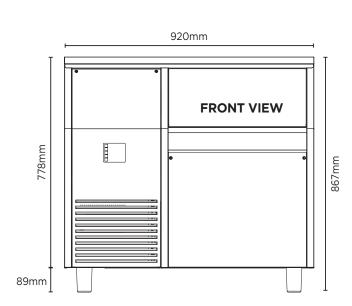


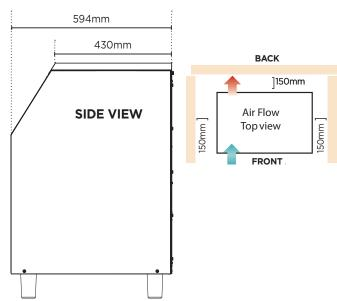




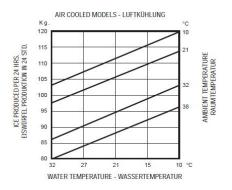
Self-Contained Ice Machine Flake - 120kg/24h - 60kg Capacity

Ice Machines









SPECIFICATIONS				DIMENS	DIMENSIONS	
Model Part Number	IM0120FSCW 3935230	Frequency Power Supply	50Hz Single Phase		External (mm)	
Unit Weight	67kg	Plug Supplied	1 x 10A	Width	920	
Packaged Weight	72kg	Plug Location	Rear, bottom right	Depth	594	
Ambient Temperature	40°C	Water Consumption	4.2L/h	Height	778	
Energy Consumption	11kWh/24h	Maximum Daily Production	120kg/24h			
Refrigeration Capacity	500W	Ice Type	Flake		Packaged (mm)	
Refrigerant	R134a	Storage Bin Compatibility	60kg			
Current	3.2A	Warranty	3 Years Parts & 1 Year Labour	Width	980	
Electrical Voltage	220-240V	•	Bromic Extra Care	Depth	650	
External height excludes legs Production is based on kg/24hr at 10°C air & 10°C water				Height	960	