

# HOLDEN HT HG SEDAN-WAGON-UTE-COUPE CLASSIC UPDATE WIRE HARNESS

Easy to install design and allow for expandability for future growth & all our wiring systems use only the highest quality wire and parts resulting in the ultimate Holden HT & HG Sedan, Wagon, Ute or Coupe wiring harness.

Part No: BWAGMHTHG

IMPORTANT INFORMATION!

Disconnect the battery before fitting.

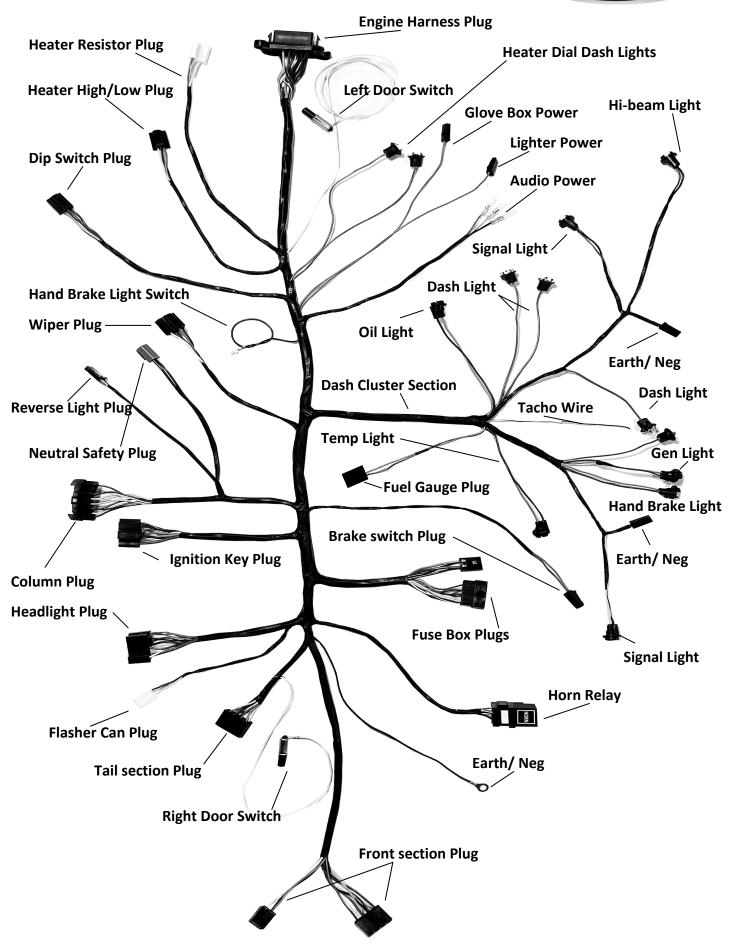
Always must be fitted by a professional auto electrician.

#### **Unit Installation**

Whilst every endeavour has been made to ensure these fitting instructions are correct they are intended as a guide only and should be used in conjunction with the schematic wire diagram for your vehicle.









#### DASH SECTION

#### USE THE DASH SECTION DIAGRAM FOR THE FOLLOWING CONNECTIONS:

GAUGE POWER - PINK "I" terminal on the gauges that require 12 volt power.

OIL SENDING - BLUE "S" terminal on the oil pressure gauge.

**LEFT SIGNAL IND - LIGHT BLUE** left turn signal indicator.

HIGH BEAM IND - GREEN high beam indicator light.

RIGHT SIGNAL IND - DARK BLUE right turn signal indicator.

TEMP SENDER - GREEN "S" terminal on the water temp. gauge.

FUEL GAUGE - PINK "S" terminal on the fuel gauge.

**TACHOMETER - ORANGE** "S" terminal on the tachometer.

#### USE THE HEADLIGHT SWITCH DIAGRAM FOR THE FOLLOWING CONNECTIONS:

MAIN POWER - RED 12 Volt feed, connect to bat. terminal on the headlight switch.

FRONT PARK - PURPLE Connect to the front park lights that go off when headlights are on.

TAIL PARK - BROWN Connect to the parking light terminals at the rear..

DASH DIMMER POWER - GREEN (FUSED) to GREY Connect to Dash Lights

**HEADLIGHT POWER - BLUE** Connected to the High Beam Dipswitch

#### **BRAKE LIGHT SWITCH CONNECTIONS:**

BRAKE SWITCH POWER - ORANGE input side of the brake light switch.

**BRAKE SWITCH – RED** output side of the brake light switch.

### **FUSED 12 VOLT POWER FOR RADIO & ACCESSORIES:**

RADIO CONSTANT POWER - YELLOW Connect to radio Memory power wire.

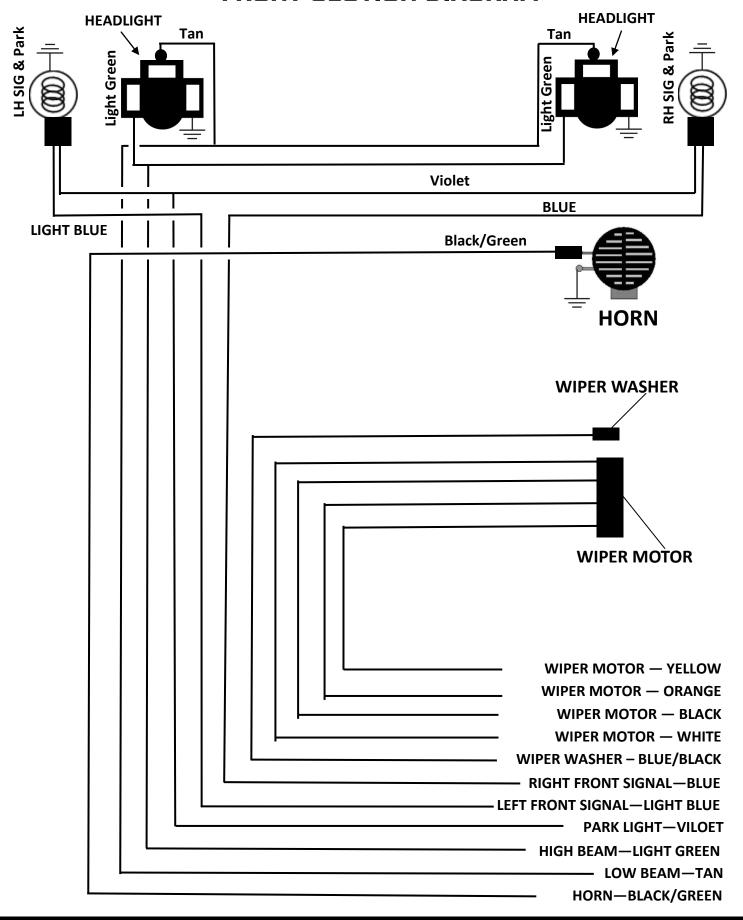
RADIO ACC POWER - RED Connect to radio ACC -ON wire.

RADIO EARTH - BLACK Connect to earth Black Wire

ACC POWER - BLUE Blank on Fuse Box (for Air-Cond, Fule Pump eg)

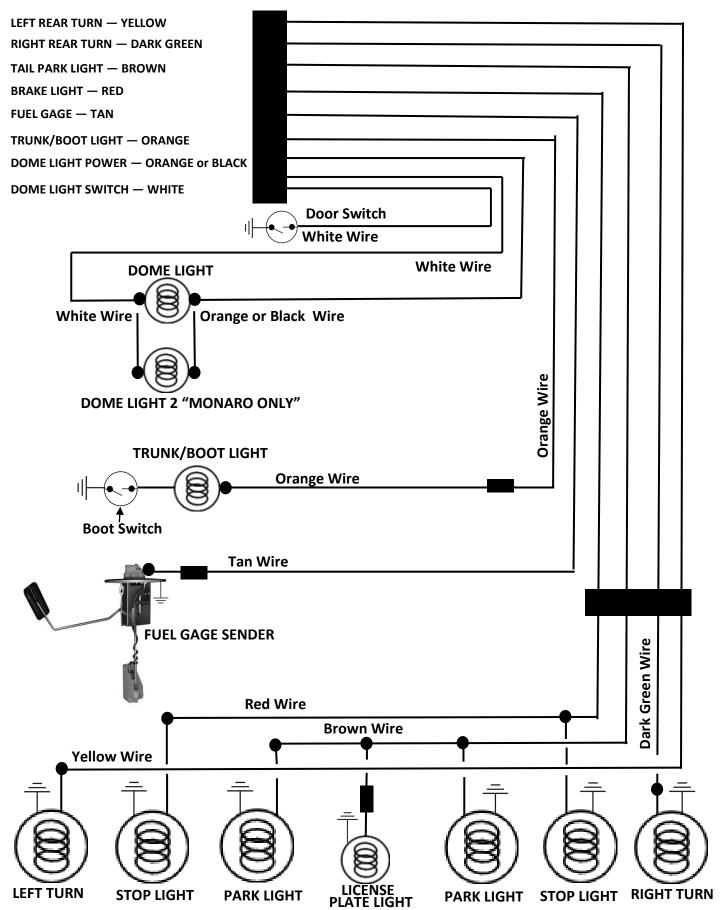


# FRONT SECTION DIAGRAM





# CENTER & REAR BODY CLIP SECTION DIAGRAM





NOTES:		