## **Cape Tables**

**Assembly Guide** 



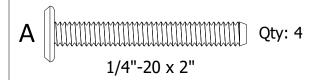
Scan for Assembly Video!

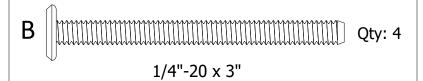


BV-DSCT1 BV-DSST1 BV-DSST2

\*Actual Style May Vary from the One Pictured in this Guide

## HARDWARE INCLUDED



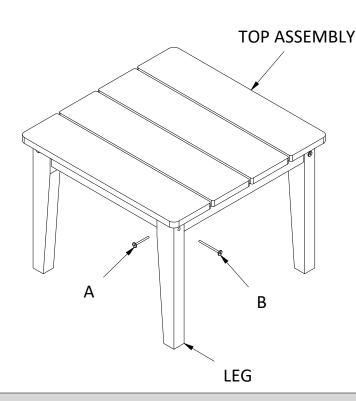


## **TOOLS INCLUDED**



## **IMPORTANT!**

DO NOT fully tighten bolts until all bolts are started.



- 1) Attach Leg to Table Top using (1) A bolt and (1) B bolt in the positions shown to the right.
- 2) Repeat for remaining (3) Legs.



HDK-0056