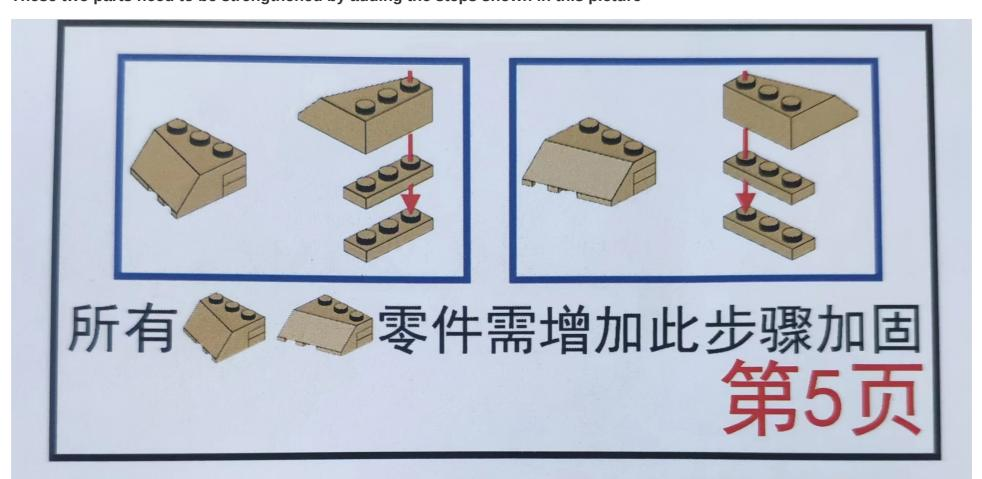
Note:All minifigure accessories are not included in the sub-package, but are individually packaged

5P

These two parts need to be strengthened by adding the steps shown in this picture



11P

Instruction manual 11P Step 49 Parts [Gold six parts]



in the 26th sub-package

20P

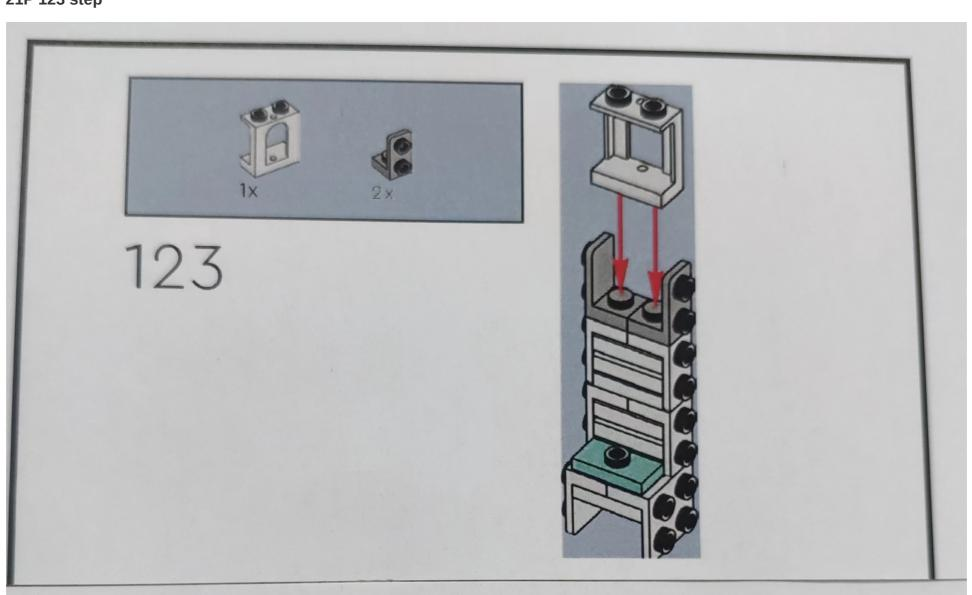
Instruction Manual 20P Step 113 Parts [White six Parts]



in the 9th subpackage

21P

21P 123 step



67P

After completing Step 242 of 66P, skip to step 23 of 100P to continue assembling. [Ignore instructions 67P-99P content repetition]

105P

Instruction Manual 105P Step 38The parts [Light gray one piece]

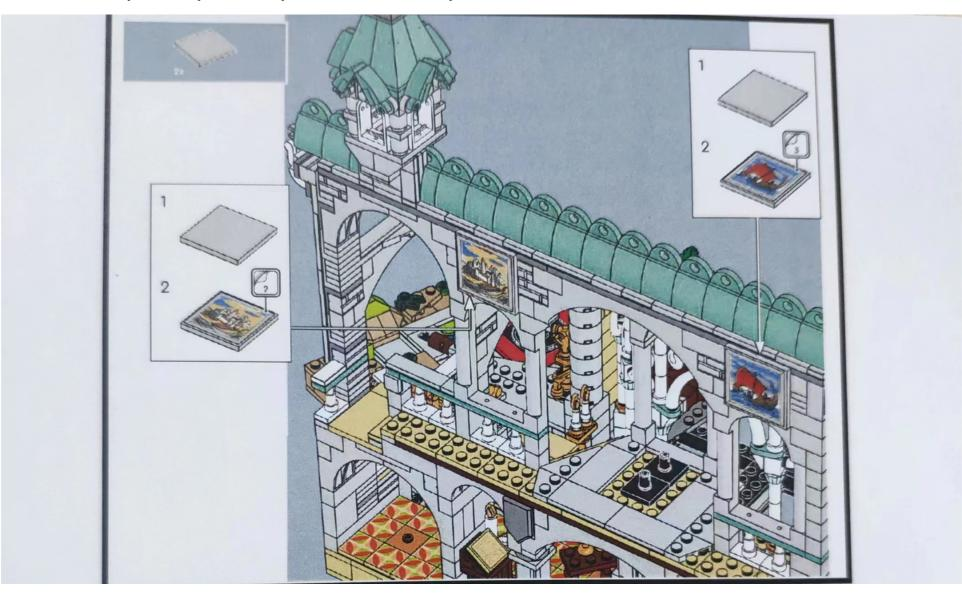


127p

Instruction manual 127P Step 139 begins with Section 33/34Subpackage. Please remove the 33/34 Subpackage Keep building.

141P

Manual 141P Step 203, Replacement parts as shown in the picture



150P

Instruction Manual 150P Step 260 is changed to the picture shown

