

Scale Motorsport PO Box 1768 Shelter Island, New York 11964 USA www.scalemotorsport.com matthew@scalemotorsport.com

#### Williams FW-24 Scale Motorsport sku#: #8008 For Tamiya sku#: 20055 & Clearview

This kit is not a toy, it is designed for the advanced builder or intermediate modeller interested in learning new techniques while expanding their modelling skills. Not safe for children under the age of 12 years.

#### **Production Notes:**

Our Williams Super Detail Kit is designed to work with both the Tamiya solid and clear view body versions. Even though this is a 1/20th scale kit the bulkhead and brake details engineered into your FW24 Super Detail Kit will amaze even the most advanced builder.

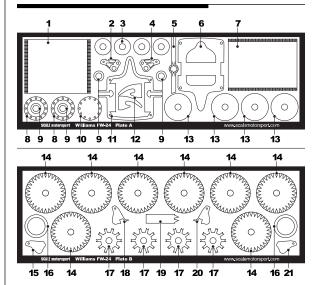
To see other great Scale Motorsport products please visit our web site at: www.scalemotorsport.com

Enjoy your build!

Matthew Wells Scale Motorsport

# 1 2 3 4 5 6 7 8 9 10 11 10 23 24 25 16-18 19 20 21 22 12 ©Scale Motorsport 2004

#### **Williams FW-24 Parts List**



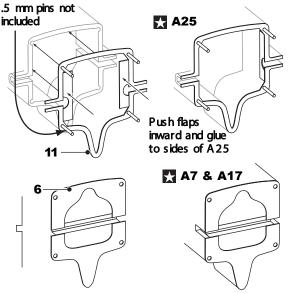
- 1 Radiator Face
- 2 Rear Shock Pivot
- 3 Brake Hub Detail
- 4 Rear Shock Pivot
- 5 Wheel Nut Wrench
- **6** Monocogue Bulkhead
- **7** Radiator Face
- 8 Dry Break Ring
- 9 Brake Hub Detail
- **10** Dry Break Plate
- 11 Nose Cone Mount

- **12** Rear Jack Stav
- 13 Brake Hub Detail
- **14** Brake Disc
- 15 Rear Shock Pivot
- 16 Brake Hub Detail
- 17 Brake Hub Detail
- 18 Rear Shock Pivot
- **19** Disc Alignment Tool
- 20 Rear Shock Pivot
- 21 Rear Shock Pivot

- 1 Fasteners
- 2 Fasteners
- 3 Fasteners
- 4 Dry Break Bolt Heads
- 5 Reservoir Bracket
- 6 Kill Switch
- 7 Jack Stey Bracket
- 8 Steering Wheel Badge
- 9 Pivot Arm Detail
- 10 Bolt Heads
- **111** Banjo Fitting
- Front Bulkhead Details
- 13 Pivot Arm Detail
- 14. Banjo Fitting

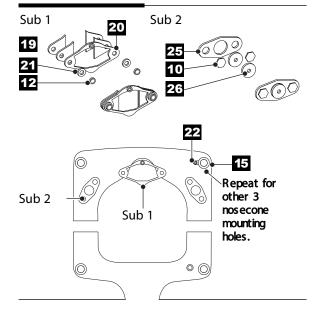
- 15 Bulkhead Detail
- 16 Bulkhead Detail
- 57 Shock Mount
- 13 Retaining Straps
- 19 Bulkhead Detail
- **20** Bulkhead Detail
- 21 Bulkhead Detail
- 222 Bulkhead Detail
- **Winglets**
- 24 Steering Wheel Detail
- श्रिन Bulkhead Detail
- **23** Bulkhead Detail
- Mirrors

#### **Monocogue Bulkhead**



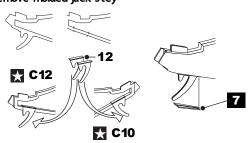
Bend part #6 to the shape shown (Profile). Mount onto parts A7 and A17 to form the bulkhead.

#### **Bulkhead Details**

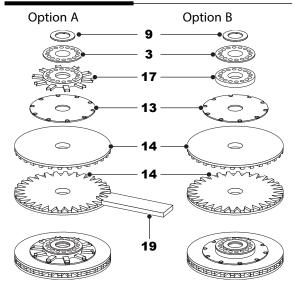


#### **Jack Stev**

## Remove molded jack stev



#### **Brake Disc Detail**



### **Steering Wheel**

