Lambda Sensor LSU ADV/ADV pre Turbo

www.bosch-motorsport.com





- ▶ Application: lambda 0.65 to ∞
- Wide band
- Max. exhaust gas temperature range 1,030°C for a short time
- ▶ Max. Hexagon temperature 700°C for a short time
- Without trim resistance in connector

This sensor is designed to measure the proportion of oxygen in exhaust gases of automotive engines (gasoline or Diesel). A version with a protection tube of Inconel for pre-turbo-(supercharger) mounting is available.

The wide band lambda sensor LSU ADV is a planar ZrO_2 dual cell limiting current sensor with integrated heater. Its monotonic output signal in the range of lambda 0.65 to air makes the LSU ADV capable of being used as a universal sensor for lambda 1 measurement as well as for other lambda ranges.

The LSU ADV has no trimming resistor inside the connector what results in just 5 connector pins. Compared to LSU 4.9, the LSU ADV has a wider working temperature range.

LSU ADV operates only in combination with a special evaluation unit used in lambda control unit LT4 ADV. You'll find this unit and more on our homepage at Electronics/Sensor Interfaces.

Application

lambda 0.65 to ∞
gasoline/Diesel/E85
≤ 2.5 bar (higher with decrease accuracy)

Exhaust gas temperature (operat- ing)	≤ 930°C (≤ 980°C pre Turbo Ver- sion)
Max. exhaust gas temperature for short time	≤ 1,030°C
Hexagon temperature (operating)	≤ 650°C
Max. hexagon temperature for short time	≤ 700°C
Max. temperature at welding seam	\leq 820°C (pre Turbo Version)
Max. temperature difference be- tween hexagon and welding seam	≤ 330°C
Wire and protective sleeve tem- perature	≤ 250°C
Connector temperature	≤ 140°C
Storage temperature range	-40 to 100°C
Max. vibration (stochastic peak level)	300 m/s ²

Technical Specifications

Variations

1.) LSU ADV with automoti	ve connector	
Connector	1 928 404 669	
Mating connector	F 02U B00 725-01	
Pin 1	APE	
Pin 2	IPN	
Pin 3	H-	
Pin 4	Uh+ / H+	
Pin 5	RE	
Pin 6	nc	
Wire length L	95.0 cm	
2.) LSU ADV pre Turbo with automotive connector		
Connector	1 254 488 136	
Mating connector	F 02U B00 937-01	
Pin 1	IP/APE	
Pin 2	VM/IPN	
Pin 3	Uh- / H-	
Pin 4	Uh+ / H+	
Pin 5	UN/RE	
Pin 6	nc	
3.) LSU ADV (pre Turbo) with motorsport connector		
Connector	AS 6-07-35PA	
Mating connector	AS 0-07-35SA	
Pin 1	Uh+/H	
Pin 2	Uh- / H-	
Pin 3	IP / APE	
Pin 4	VM / IPN	
Pin 5	UN/RE	
Pin 6	nc	
Please specify the required w	vire length with your order (ADV pre Turbo	

Please specify the required wire length with your order (ADV pre Turbo max. 33 cm/ADV max. 90 cm).

Mechanical Data

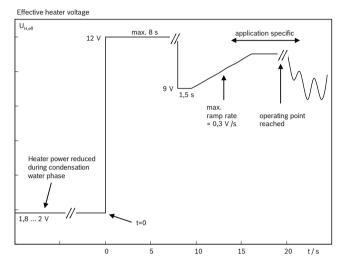
Weight w/o wire	120 g
Thread	M18x1.5
Wrench size	22 mm
Tightening torque	40 to 60 Nm

Electrical	Data		
Power supply H+ nominal		7.5 V	
System supply voltage		10.8 V to 16.5	V
Heater power steady state		8.7 W	
Heater control frequency		≥ 100 Hz	
Nominal resistance of Nernst cell		300 Ohm	
Max current lo	ad for Nernst cell	≤ 80 µA	
Switch-on time	e	≤ 5 s	
Characteristic			
Signal output		I_P meas	
Accuracy at lambda 0.8		-0.652 ± 0.032	mA
Accuracy at lambda 1		-0.018 ± 0.008	mA
Accuracy at lambda 1.7		0.515 ± 0.022	mA
I _P [mA]	lambda	U _A [V], v=17	U _A [V], v=8
-1,38000	0,650	0,048	0,817
-1.11000	0.700	0.332	0.950
-0.88000	0.750	0.574	1.064
-0.65000	0.800	0.816	1.178
-0.47500	0.850	1.000	1.265
-0.37000	0.880	1.111	1.317
-0.30000	0.900	1.184	1.351
-0.16000	0.950	1.332	1.421
-0.07600	0.980	1.420	1.462
-0.04800	0.990	1.449	1.476
-0.02000	1.000	1.479	1.490
0.01167	1.030	1.512	1.506
0.03278	1.050	1.534	1.516
0.06444	1.080	1.568	1.532
0.08556	1.100	1.590	1.542
0.17000	1.180	1.679	1.584
0.23080	1.260	1.743	1.614
0.36000	1.430	1.879	1.678
0.40148	1.500	1.922	1.699
0.52000	1.700	2.047	1.758
0.54740	1.780	2.076	1.771
0.77000	2.430	2.310	1.881

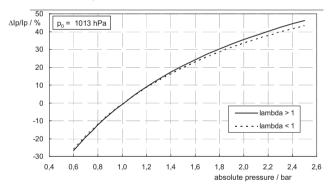
1.40000	5.000	2.973	2.193

Please note: UA is not an output signal of the lambda sensor, but the output of the evaluation circuit. Only IP correlates with the oxygen content of the exhaust gas. Amplification factor v=17 is typically used for lean applications (lambda>1), amplification factor v=8 is typically used for rich applications (lambda<1).

Heater Strategy



Pressure Compensation



Connectors and Wires

Connector	Please see variations
Mating connector	Please see variations
Sleeve	fiber glass / silicone coated
Wire length	Please see variations

Various motorsport and automotive connectors are available on request.

Installation Notes

This lambda sensor operates only in combination with a special evaluation unit used in lambda control unit LT4 ADV. You'll find this unit and more on our homepage at Accessories/Expansion Modules.

The lambda sensor should be installed at point which permits the measurement of a representative exhaust-gas mixture, which does not exceed the maximum permissible temperature.

Install at a point where the gas is as hot as possible.

Observe the maximum permissible temperature.

As far as possible install the sensor vertically (wire upwards).

The sensor is not to be fitted near to the exhaust pipe outlet, so that the influence of the outside air can be ruled out.

The exhaust-gas passage opposite the sensor must be free of leaks in order to avoid the effects of leak-air.

Protect the sensor against condensation water.

The sensor is not to be painted, nor is wax to be applied or any other forms of treatment. Use only the recommended grease for lubricating the thread.

Please find further application hints in the offer drawing at our homepage.

Safety Note

The sensor is not intended to be used for safety related applications without appropriate measures for signal validation in the application system.

Ordering Information

Lambda Sensor LSU ADV

Automotive connector, wire length 95 cm Order number **0 258 027 010**

Lambda Sensor LSU ADV

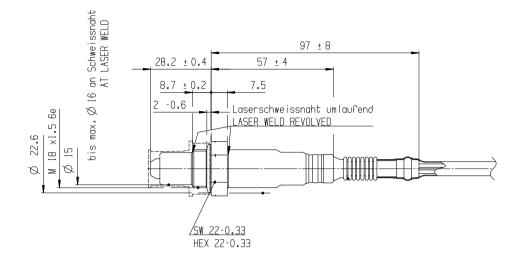
Motorsport connector, wire length customer specific (max. 90 cm) Order number **F 02U V01 861-01**

Lambda Sensor LSU ADV pre Turbo Automotive connector, wire length 37 cm Order number 0 258 027 052

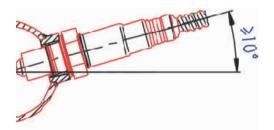
Lambda Sensor LSU ADV pre Turbo

Motorsport connector, wire length 33 cm Order number **F 02U V02 066-01**

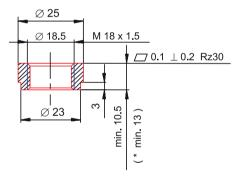
Dimensions



Mounting recommendation



Recommended design of the mating thread in the exhaust pipe *: THexagon > 600°C or TGas > 930°C



Represented by:

Europe:

Bosch Engineering GmbH Motorsport Robert-Bosch-Allee 1 74232 Abstatt Germany Tel.: +49 7062 911 9101 Fax: +49 7062 911 79104 motorsport@bosch.com www.bosch.motorsport.de

North America: Bosch Engineering North America Motorsport 33000 Hills Tech Drive Farmington Hills, MI 48331-3417 United States of America Tel: +1 248 876 2977 Fax: +1 248 876 7373 motorsport@bosch.com www.bosch-motorsport.com

Latin America: Robert Bosch Ltda Motorsport Av Juscelino Kubitscheck de Oliveira 11800 Zip code 81460-900 Curitiba - Parana Brasilia Tel.: +55 41 3341 2057 Fax: +55 41 3341 2779 Asia-Pacific: Bosch Engineering Japan K.K. Motorsport 18F Queen's Tower C, 2-3-5 Minato Mirai Nishi-ku, Yokohama-shi Kanagawa 220-6218 Japan Tel.: +81 45 650 5610 Fax: +81 45 650 5611 www.bosch-motorsport.jp

Australia, New Zealand and South Africa: Robert Bosch Pty. Ltd Motorsport 1555 Centre Road Clayton, Victoria, 3168 Australia Tel.: +61 (3) 9541 3901 motor.sport@au.bosch.com

@ Bosch Engineering GmbH 2018 | Data subject to change without notice 13769312011 | en, V1, 08. Feb 2018