

GENERAL GUIDELINES

The templates below are mere suggestions. Please feel free to adapt to your age or be creative and invent your own way of writing to your friend. You can use just one or several. The idea is to pick the templates which speak to you.

TEMPLATES

My Christmas portrait

The aim of the Christmas portrait is to describe your way of celebrating in a creative manner. It can be filled in with words or pictures. You can of course adapt and send pictures of your Christmas traditions too. Burlington made an example for you.

My Christmas recipe

If you like cooking why not share your favourite Christmas recipe with your Pen Pal.

My Christmas

Write or take pictures of your Christmas tree, decorations and share about your traditions.

Christmas in my city/town/village

This template is best suited to older children or adults. Describe how your city/town/village celebrates the festive season. Through words and/or images help your Pen Pal travel with you.

Reflecting on the year gone by

This template is best suited to older children or adults. It is an opportunity to look back on the year gone by.

Christian Christmas

This template is intended for those celebrating Christmas as the birth of baby Jesus. Fill in with words/photos or drawings.

My New year wishes


Share about your wish and dreams for the upcoming year. Fill in with words/photos or drawings. Burlington made an example for you.



We have also created Christmas/New Year's wish cards for you to decorate and send as a gift to your pen pal! **The template is at the end of this document.**

It could be nice to send it by post but email works too!

We have three formats : an A4 post card style one, an A4 colouring one for little ones who cannot write and a post card format.





HOW TO USE THE TEMPLATES

You do not have to answer all the templates and can send them to your Pen Pal at your own leisure. We suggest sending the Christmas card in time for the 24th but it is up to you! If you lack time, you can always send a New Year's card

1 - Download the PDF document

2 - Print the pages which you wish to fill in

3 - Picture or scan the finished version

4 - For scans we recommend the free mobile app Evernote Scannable

5 - Send your presentation by email to your pen pal or by post

EXAMPLE : BURLINGTON'S CHRISTMAS PORTRAIT

If I was a Christmas ornament

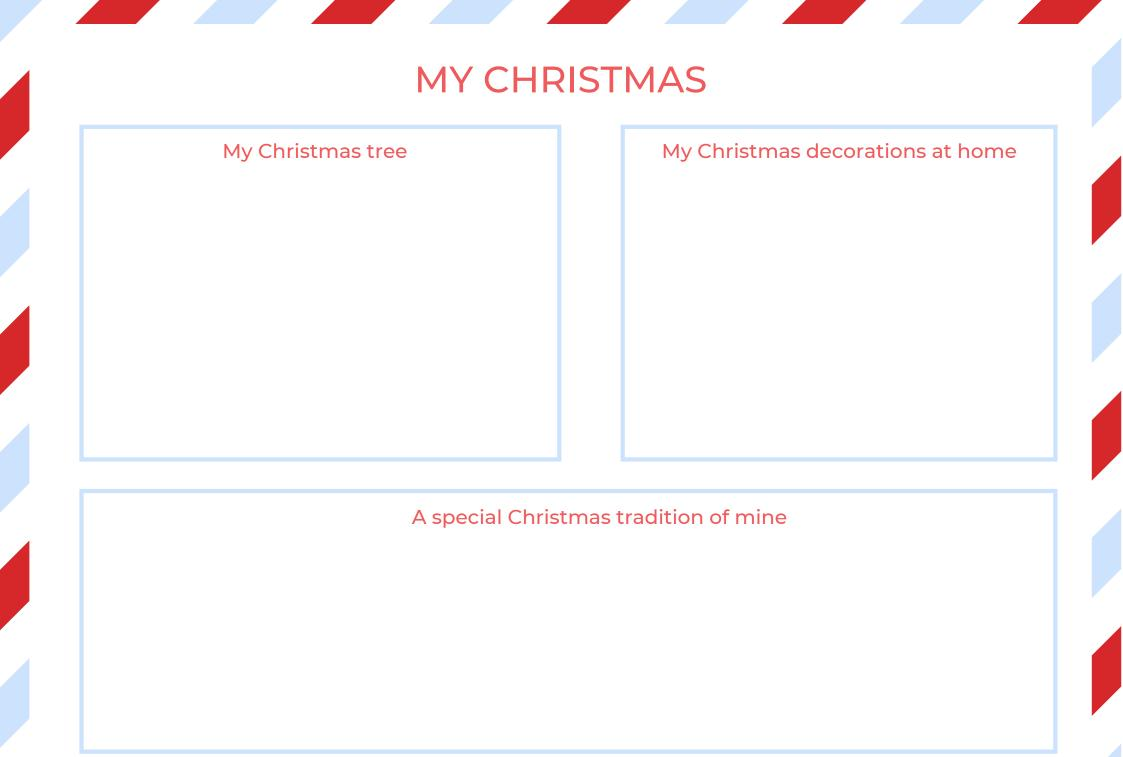
If I was a Christmas cake

If I was a Christmas gift









CHRISTMAS IN MY CITY/TOWN/VILLAGE

My country :

My city/town/village :

Describe how your city/town/village celebrates the festive season. Through words and/or images help your Pen Pal travel with you.

CHRISTMAS IN MY CITY/TOWN/VILLAGE My country :		
<section-header></section-header>	My favorite Christmas window display	Another Christmas photo of my neighborhood



CHRISTIAN CHRISTMAS

If your Pen Pal is not familiar with your religion, you may want to briefly explain how it is celebrated.

REFLECTING ON THE YEAR GONE BY

As 2021 comes to an end, take time to reflect on the year gone by.

I am most grateful for :

My greatest accomplishment this year :

My favourite experience this year :


This year I have learnt :

EXAMPLE : BURLINGTON'S WISHES



Burlington dreams of going up the Eiffel tower







Burlington's biggest challenge will be becoming fluent in French Burlington's wish for the world is for all to be able to continue to travel and stay safe



Fill in with words/photos or drawings. Keep a copy for yourself. This will be fun to look back at next year!







Print this A4 page full size - Cut around the two rectangles and glue them to one another to create the back and front of your postcard.