

How to Guide for your Online Portal Store




Beanie Initiative 2020.

A step-by-step guide on how to run your online portal store for your **Club**

1. Pick your beanie template and colours. Send through your club logo and text you would like on your beanie. We will get back to you with your beanie design within 24 hours. Once approved we can move on to the next step. For more Beanie Inspiration Click Here



2. We set up your free online portal, uploading your beanie design along with pricing. Once your happy with the layout, we send you the link to the store, so that you can send to your membership base. The **main front page** of the store once they click on the link will look similar to the below.



Hoodie

\$50.00

Polo

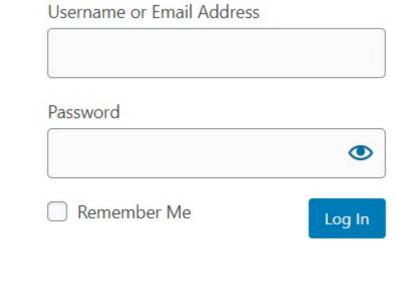
They can then click on the beanie and **add to cart** to purchase.



log in and view your recent orders.

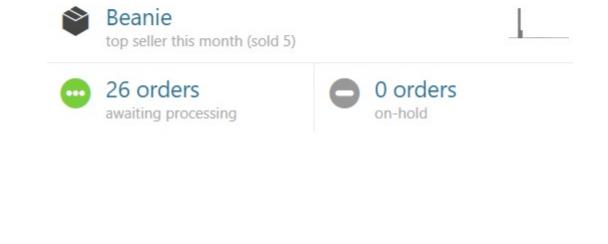
products and sales for the month.

3. Cheeta Teamwear gives you access to your online portal, where you can



\$560.00 net sales this month

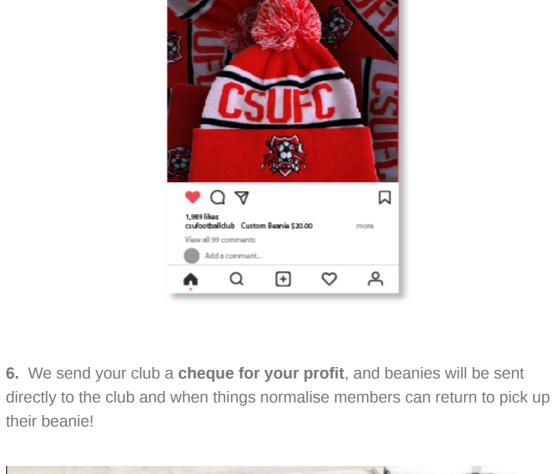
4. You can track the back end where you can see your invoices, top selling




Instagram Ô

5. Whilst your beanies are in production, we can put together **marketing**

materials for your social media and other publications.



their beanie!



We have had local level clubs making over \$4k with this type of initiative with little to no work from the committee, and no upfront expenditure. Without the ability to run social functions, game-day BBQ's or raffles this is a way to keep the books ticking over.

to the club when things are safe. Use the delay in the season to your advantage to fill all gaps in team wear

#MORETHANJUSTAUNIFORM

Further beanies are timeless and will be used for seasons ahead. Supporters

without even leaving the house. It also gives supporters a reason to come back

and donator's will feel like they are giving back and helping their local club

Beanie Design Step-By-Step Guide





