

## SteamCraft® Ultra 5

COUNTER TYPE DESIGN, PRESSURELESS CONVECTION STEAMER, GAS STEAM GENERATOR, 70,000 BTU

Project	
Item	
Quantity	
FCSI Section 11400	
Approved	
Date	

#### Models

• 21-CGA-5



Shown with optional Electronic Timer

### **Short Form Specifications**

Shall be CLEVELAND, SteamCraft® Ultra 5, one compartment, Counter-Type Steamer, Model 21-CGA-5, 70 M BTU, heavy duty all Stainless Steel construction; rear mounted, insulated Steam Generator with Remote Probe Type Water Level Controls and Automatic Steam Generator Blowdown with "Water Jet" Drain Cleaning feature.

#### Standard Features

- Innovative PowerPak Gas Steam Generator:
- Naturally Fired 70 MBTU Generator is 72% Efficient
- Strong 14 Gauge Stainless Steel Construction
- Fully Automatic Electronic Spark Ignition (pilotless)
- Simple ON/OFF Start Switch: Ignites Burners and Water Fills into Pressureless Generator with ease.
- Easy Access Cleaning Port: Generator Cleaning Port located on the outside, top of the unit. Not necessary to remove hot panels or pan rack guides.
- Steam Generator Stand By Mode: Holds generator at a steaming temperature. Allows unit to start cooking instantly.
- One 60 Minute Electro-Mechanical Timer and Switch for manual operation: Audible signal for cooking time completion. (MCS)
- · 4" Adjustable Legs.
- Durable 14 Gauge Stainless Steel Construction: For compartment door, cavity, and steam generator.
- Automatic Generator Drain with a "Water Jet" drain cleaning feature.
- Exclusive Automatic Remote Float Type Water Level Control: Separate from the generator for easy access.
- Exclusive Steam Cooking Distribution System: Maintenance Free Exclusive Brass Steam Jets produce a high velocity convection steam without fans. Coved Corner design in cooking compartment distributes heat evenly, and is easy to keep clean. Creased top & bottom enhance drainage. Cold water condenser behind drain maintains a dry steam. Fully Insulated cooking compartment for thermal efficiency. Removable Stainless Steel Slide Racks for easy cleaning.
- Exclusive "Cool to the Touch" Two-Piece Compartment Door Design: Free floating inner door with reversible gasket provides an air tight seal. Stainless Steel Slam/Latch Door Latch mechanism for reliability.
- · Standard with Cord & Plug for 115 volt controls.
- Left Hand Door Hinging: Compartment door hinged on left, controls on the right.

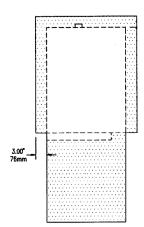
#### Options & Accessories

- Electronic Timer with Compensating Load Feature (ETC)
- 34" (864mm) High Stainless Steel Economy Stand, for one 21-CGA-5 (UniStand34)
- POSK Pull-Out Shelf Kit for UniStand (P/N 111724)
- URK Pan Rack Kit UniStand (P/N 111726)
- Cafeteria Pans in depths of 1", 21/2", 4" and 6"
- Dissolve® Descale Solution, 6 one gallon container w/quart markings (106174)
- Propane Gas option (PG)
- Water Filters



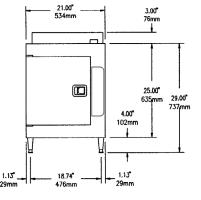


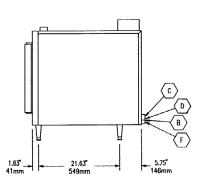
# 29.13 32.13 715mm 816mm 50.26 1277mm 2.00° 51mm 18.13



#### COMPARTMENT HAS CAPACITY FOR: • Five, 12" x 20" x 21/2" deep Cafeteria Pans

WATER QUALITY REQUIREMENTS (Boilers, Generators)			
TDS:	50-250 ppm		
Hardness:	50 - 200 mm (3 - 12 gpg)		
pH value:	7.0 - 8.5		
CL (Chloride):	max 50 ppm		
Cl2 (free chlorine):	max 0.1 ppm		
SiO2 (silica):	max 13 ppm		
NH2Cl: (mono-chloramine)	max 0.1 ppm		
Total Alkalinity:	50 - 100 ppm		
Water Pressure	35 - 80 PSI		
Temperature:	max 104°F		





Operating
Clearance

SHIPPING WEIGHTS & DIMENSIONS					
Weight	Width	Depth	Heigh		
260 lbs	31"	41"	37"		

TOTAL CAPACITY	UTILITY CONNECTIONS			
5 — 12" x 20" x 2½" Cafeteria Pans or 10 — 12" x 20" x 1" Cafeteria Pans or 3 — 12" x 20" x 4" Cafeteria Pans	(A) Electrical Supply (B) Cold Water Supply for Condenser 1/4" Dia. NPT (C) Cold Water Supply for Generator.	(D) (E) (F)	Drain: 1-1/4" Dia. IPS Inlet for Generator Deliming Solution Gas Supply 1/2" Dia. IPS	G Flue Gas Exhaust from Generator
	1/4" Dia. NPT (for water treatment conn.) Unit comes with a 40 Mesh Water Strainer			

GA	S 🚳	ELECTRIC 3	COLD WATER ©	DRAINAGE D	CLEARANCE
1/2" Dia. IPS	PRESSURE	115V - 1 Phase 35 Watts	Cold water: 35 psi min., 60 psi max.	1¼″ N.P.T. IPS-M  Do not connect any other units to this drain.	Right - 3", Left - 3", Rear - 3"  (12" on control side if adjoining wall or equipment is
NATURAL 4.00" W.C. minimum 14.00" W.C. maximum	PROPANE 12.00" W.C. minimum 14.00" W.C. maximum	4 Amps	Thread) Connections.	Drain line must be vented.  No PVC pipe for drain.	over 30" high for service access)
Manufacturer must be notified if altitude.			- one for Condenser - one for Steam Generator		Contact factory for variances to clearances.

Cleveland Range reserves right of design improvement or modification, as warranted.

Many regional, state and local codes exist and it is the responsibility of the owner and installer to comply with the codes.

Cleveland Range equipment is built to comply with applicable standards for manufacturers. Included among those approval agencies are U.L/NSF#4 and CSA (AGA, CGA).

(NOT TO SCALE)

