


Out Work! Out Play!

WHEELED BALL CART

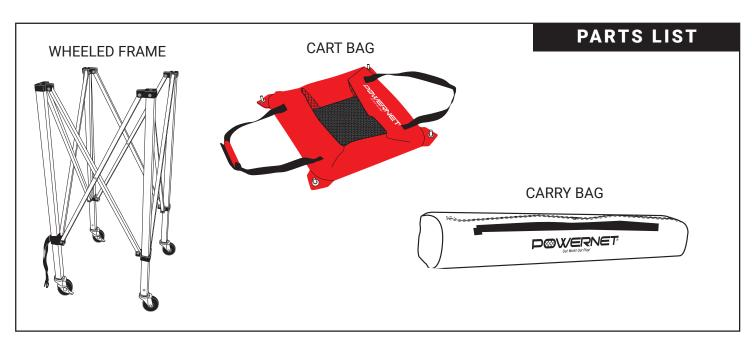


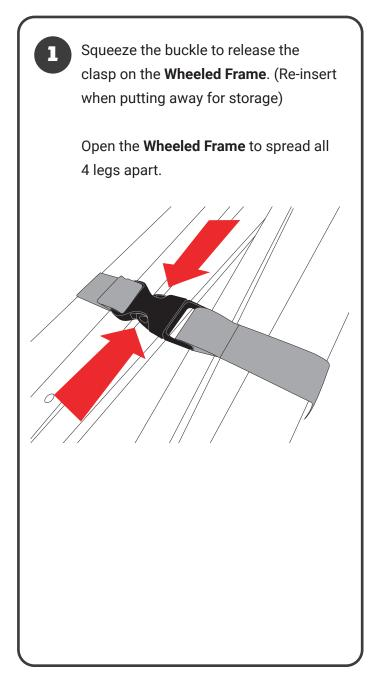
Model 1091

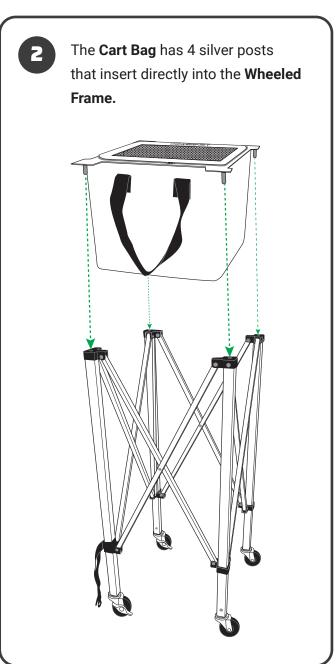
MARNING

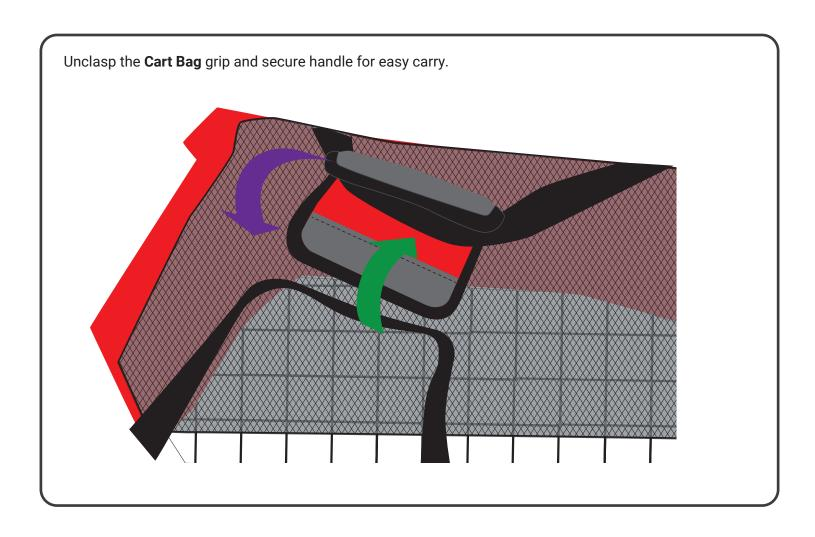
- · Read all instructions before using.
- Use caution during assembly and disassembly. Failure to do so may result in injury.
- Use caution around sliding / moving parts to avoid pinching.
- Store equipment after use. Do not leave outdoors.

FOR VIDEO INSTRUCTIONS VISIT: POWERNET TrainingNets.com









Brakes are located on two wheels on the **Wheeled Frame** to lock the cart in place. Switch brake lever up or down to engage/disengage the brakes.





OUR VISION

Building confidence through sports is a far-reaching achievement that takes time and repetition.

Winners aren't built overnight. Individuals who challenge themselves to excel in sports walk away with something even greater than the game; pride, confidence and self-respect. This places them in a position to experience sustained success in all areas. Our driving force is to get PowerNet gear in the hands of the player. We trust in the process of training and hard work as we know it leads to success on and off the field. Our hope is to play a role in building winners in sports and in life.





FOR VIDEO INSTRUCTIONS VISIT:



www.PowerNetInc.net | 909.203.5495