725ML

SFIC: Mortise Latch Door & Drawer Cabinet Lock



ANSI/BHMA Grade 1

GENERAL SPECIFICATIONS

Retrofits: Best 5L7ML

Function: Mortise mounted latch **Handing:** Available for doors or drawers

Reverse latch: This option is available for vertical

or inverted function.

Testing: Passed ANSI/BHMA A156.11 Grade 1

performance requirements. **Barrel diameter:** 1-1/8"

Cylinder length: 1-1/16" or 1-3/8"

Finish: US26 (polished chrome), US26D (satin chrome), US4 (satin brass), US3 (polished brass) or US10B (oil rubbed bronze). 1-3/8" barrel length

locks available in US26D finish only.

KEYING INFORMATION

Cores: Not included

Accepts: Best, Arrow, Falcon, KSP, Schlage SFIC or equivalent small format interchangeable cores Compatible electronic cylinders: Medeco Nexgen

XT or VIDEX CyberLock SFIC cylinders.

INCLUDED ACCESSORIES

725-1 spacer to fit 6 or 7 pin cores 725-SP-ML slotted lipped strike 725-PA plastic thumbturn

725ML-DW-VH drawer vertical

725ML

Function: Cabinet door or drawer latch

lock

Reverse latch (optional): Available for drawer vertical or drawer inverted function (use is for in-swinging doors)

AVAILABLE FINISHES



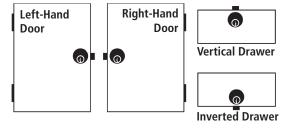
HANDING



INCLUDED ACCESSORIES



HANDING CHART







725ML

SFIC: Mortise Latch Door & Drawer Cabinet Lock

OPTIONAL ACCESSORIES

Internal Plastic Spacers

- WP725 1/8" thick plastic spacers
- WP726 1/4" thick plastic spacers

Strikes

 Plastic bar strikes: 10-054, 10-055, 10-057, 10-058. Metal strikes: 10-056 12-1, 12-2, 12-3, 12-4, 725-SP

Trim Ring

TR78 trim ring





206/207 Series

- 206 Series 6-pin SFIC cylinder
- 207 Series 7-pin SFIC cylinder





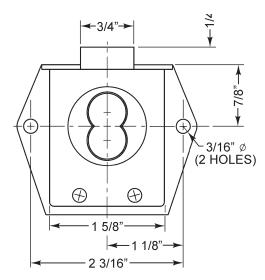


AVAILABLE KEYWAYS

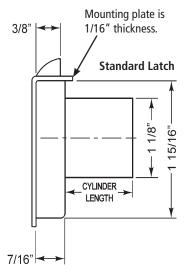
ځ	>	Ş	7	۲	٥	7	5
Α	В	С	D	E	F	G	Н
Ş	3	7	3	>	5	5	~
J	K	L	M	Q	1C	1D	KMT300

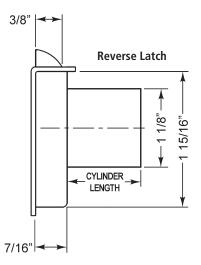
725ML Typical Installation

DIMENSIONS | TYPICAL INSTALLATION



Dimensions are the same for all handings.





1-1/16" or 1-3/8" cylinder length. 1-3/8" cylinder length is available in US26D finish only.

