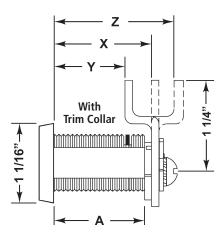
INSTALLATION INSTRUCTIONS

B7 Cam Lock



B7 — Cam Lock Dimensions

With Trim Collar	
For Mat. Thickness	7/8″
Straight Cam (X)	1-3/16"
Inbent Cam (Y)	7/8"
Outbent Cam (Z)	1-1/2"
Cylinder Length (A)	1-1/8"

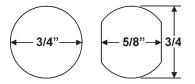


See pages 2 - 3 for cam assembly instructions.

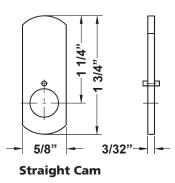
Included Accessories:

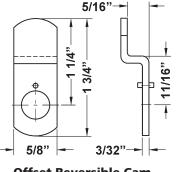
- 2 nickel plated keys 1 brass fixing nut
- 1 straight cam
- 1 offset reversible cam
- 1 anti-rotation plate
- 1 lost-motion cam shifter

Mounting Cutout

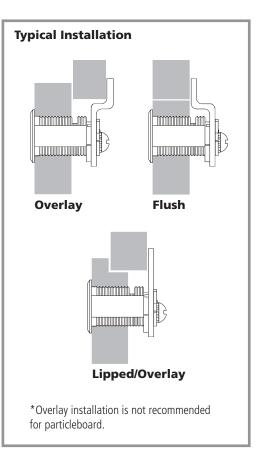


Included Cams



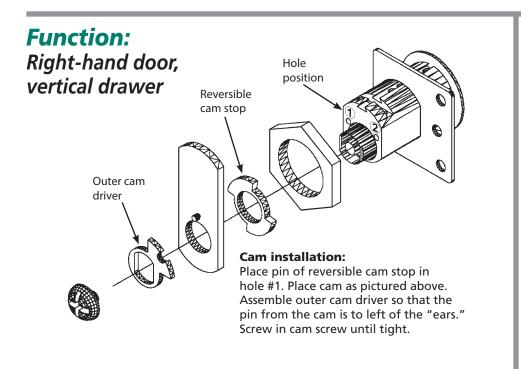


Offset Reversible Cam

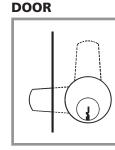


OLYMPUS

All below configurations can be used with straight cam or offset cam (in either the inbent or outbent position).



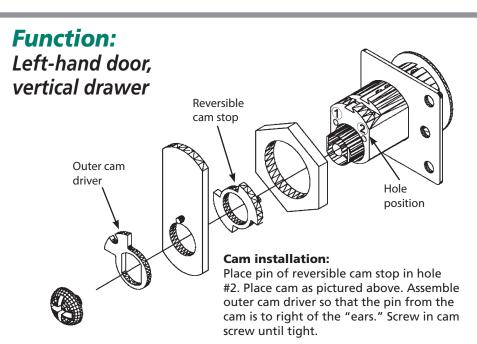




Rear view

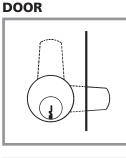
360° key rotation, key removable at cam positions 9:00 and 12:00

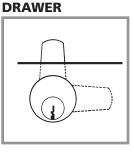
DRAWER





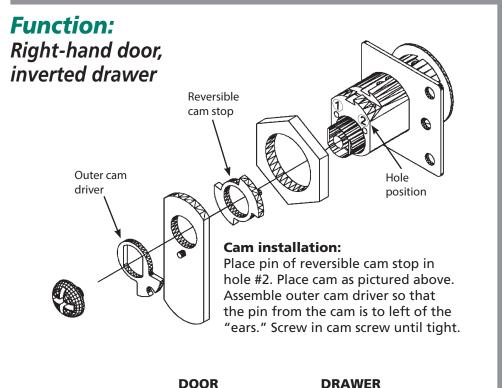
Rear view






360° key rotation, key removable at cam positions 12:00 and 3:00

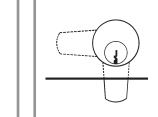
All below configurations can be used with straight cam or offset cam (in either the inbent or outbent position).



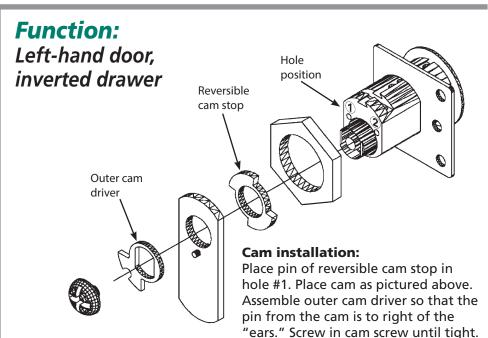


Rear view



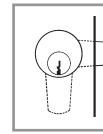


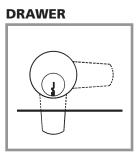
360° key rotation, key removable at cam positions 6:00 and 9:00





DOOR





Rear view

360° key rotation, key removable at cam positions 3:00 and 6:00