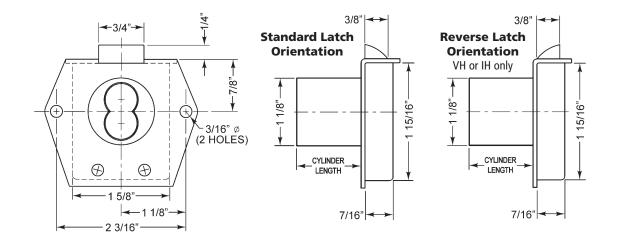
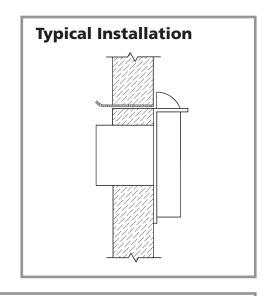
725RL SFIC Rim Latch Lock





NOTE: Dimensions are the same for all handings

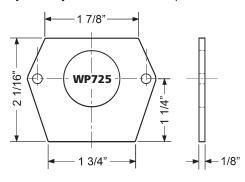


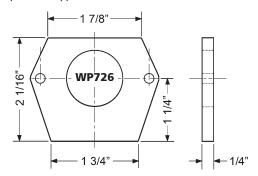
Included Accessories:

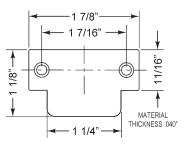
- 1 725-1 6-pin spacer
- 1 725-PA plastic thumbturn
- 1 725-SP-RL strike and screws (#5 x 5/8")
- 2 lock mounting screws (#8 x 5/8")

Handing Chart WH IH LH RH

Spacer options Note: use of spacers and strikes depends on application and material thickness.







included: 725-SP-RL solid lip strike