# Electric Strike Overview

Electric Strikes for every type of lockset application



Experience a safer and more open world





# Works with Cylindrical & Mortise Locksets with or without a 1" Deadbolt













#### ES100-16S

Aperio® wireless technology offers flexible configuration options and dynamic adjustability without the need to run wires

.24 Amps at 12 VDC/VAC | .12 Amps at 24 VDC/VAC DC continuous duty | AC intermittent duty only





#### 1600CS

Dynamic, low profile design with integrated adjustability and field configurable options

.24 Amps at 12 VDC/VAC | .12 Amps at 24 VDC/VAC DC continuous duty AC intermittent duty only



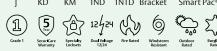














Strongest design with SMART Pac® III in-line power controller

.45 Amps at 12 VDC | .25 Amps at 24 VDC

# Works with Cylindrical & Mortise Locksets for an ANSI 4-7/8" Strike Plate with a 1" Deadbolt

#### ES100-16D

Aperio® wireless technology offers flexible configuration options and dynamic adjustability without the need to run wires

.24 Amps at 12 VDC/VAC | .12 Amps at 24 VDC/VAC DC continuous duty | AC intermittent duty only





















#### 1600CDB

1006CDB

Strongest design for

deadbolt applications

Dynamic, low profile design with integrated adjustability and field configurable options for deadbolt applications

.24 Amps at 12 VDC/VAC | .12 Amps at 24 VDC/VAC DC continuous duty | AC intermittent duty only













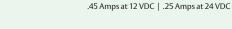














#### 1006CAS

Strongest design for deadbolt recapture applications

.45 Amps at 12 VDC | .25 Amps at 24 VDC

















# for an ANSI 4-7/8" Strike Plate with a 3/4" Latchbolt


#### ES100-16L

Aperio® wireless technology offers flexible configuration options and dynamic adjustability without the need to run wires

.24 Amps at 12 VDC/VAC | .12 Amps at 24 VDC/VAC DC continuous duty | AC intermittent duty only

Works with Cylindrical & Mortise Locksets











.24 Amps at 12 VDC/VAC | .12 Amps at 24 VDC/VAC DC continuous duty | AC intermittent duty only









#### 1006CLB

Strongest design for latchbolt applications

.45 Amps at 12 VDC | .25 Amps at 24 VDC DC continuous duty | AC intermittent duty only





### ES100-15L

1500C

4500C

Aperio® wireless technology offers flexible configuration options and dynamic adjustability without the need to run wires

.24 Amps at 12 VDC/VAC | .12 Amps at 24 VDC/VAC DC continuous duty | AC intermittent duty only

.24 Amps at 12 VDC/VAC | .12 Amps at 24 VDC/VAC

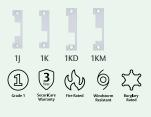
DC continuous duty | AC intermittent duty only

Low profile design for installation in 2" UL 10C fire-rated frames with

.24 Amps at 12 VDC/VAC | .12 Amps at 24 VDC/VAC

Heavy duty low profile design for latchbolt applications



















Schlage and Yale 8700

Compatible with all manufacturers



DC continuous duty | AC intermittent duty only

1/2" drywall penetration













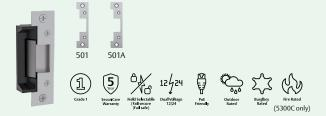


# Works with Cylindrical Locksets up to a 5/8" Throw Latchbolt



Low profile, compact design for easy installation

.24 Amps at 12 VDC/VAC | .12 Amps at 24 VDC/VAC DC continuous duty | AC intermittent duty only

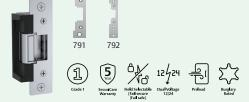


#### 7000C

Designed to address pre-loaded doors, and with in-frame horizontal adjustability

.45 Amps at 12 VDC | .25 Amps at 24 VDC

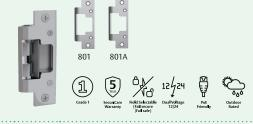
Also compatible with certain rim exit devices



### 8000C | 8300C

Concealed design for easy installation with no cutting on the frame required and with vertical alignment adjustability

.24 Amps at 12 VDC/VAC | .12 Amps at 24 VDC/VAC DC continuous duty | AC intermittent duty only





#### UNL

No cut motorized electric strike capable of releasing under preload conditions





# Folger Adam 310-2

3 hour fire-rated industrial grade electric strike designed for extreme heavy duty applications

.51 Amps at 12 VDC | .25 Amps at 24 VDC



## Folger Adam 712

For use with 1/2" to 5/8" latchbolts on hollow metal frame applications

.29 Amps at 12 VDC | .15 Amps at 24 VDC

Also available as a 3/4" latchbolt variant











# Folger Adam 732

For use with 1/2" to 5/8" throw latchbolts on wood frame applications

.29 Amps at 12 VDC | .15 Amps at 24 VDC

Also available as a 3/4" latchbolt variant

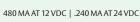




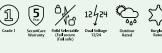
## Works with Tubular Exit Devices



Low-profile, retro-mounted electric strike designed to work with tubular exit devices for all-glass doors.







# Works with Rim Exit Devices up to 1/2" Throw Latchbolt



#### 9400

Slim-line surface mounted design for easy installation .45 Amps at 12 VDC | .25 Amps at 24 VDC





# Works with Rim Exit Devices up to 3/4" Pullman Latchbolt

#### 7000

Designed to address pre-load doors, and with in-frame horizontal adjustability

.45 Amps at 12 VDC | .25 Amps at 24 VDC







Fire-rated surface mounted design for easy installation .45 Amps at 12 VDC | .25 Amps at 24 VDC





9600

Windstorm resistant, surface mounted design for easy installation

.45 Amps at 12 VDC | .25 Amps at 24 VDC





### Folger Adam 310-4

Fire-rated surface industrial grade electric strike designed for extreme heavy duty applications

.51 Amps at 12 VDC | .25 Amps at 24 VDC





# Works with Rim Exit Devices with SquareBolts



Corbin Russwin SecureBolt®

Compatible with most . manufacturers

9700

Windstorm resistant and fire-rated, surface mounted design for SquareBolt applications

.45 Amps at 12 VDC | .25 Amps at 24 VDC





# Works with Rim Exit Devices with Adams Rite® Starwheel or Interlocking Latchbolt



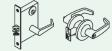
Outdoor-rated, surface mounted design for Adams Rite Starwheel and Interlocking Rim Exit Devices

.45 Amps at 12 VDC | .25 Amps at 24 VDC





# Works with Cylindrical & Mortise Locksets without a Deadbolt, 1/2", 5/8", 3/4" Throw Latchbolt



only. Hollow metal frame

# Folger Adam 742-75

Fire-rated industrial grade electric strike designed for heavy duty applications













Folger Adam 310-1-(X)

3 hour fire rated, industrial grade, designed for extreme heavy duty applications







#### .51 Amps at 12 VDC | .25 Amps at 24 VDC

# Works with Cylindrical & Mortise Locksets without a Deadbolt 3/4" Throw Latchbolt



Compatible with most

Folger Adam 310-2-3/4

Fire-rated industrial grade electric strike designed for heavy duty applications

.51 Amps at 12 VDC | .25 Amps at 24 VDC











# Works with Mortise Locksets without a Deadbolt up to 3/4" Throw Latchbolt





#### 8500

Concealed design for easy installation with minimal modification to the frame

.24 Amps at 12 VDC/VAC | .12 Amps at 24 VDC/VAC DC continuous duty | AC intermittent duty only



















No cut motorized electric strike capable of releasing under preload conditions with lock monitoring











# Works with Cylindrical Locksets up to a 3/4" Throw Latchbolt

#### 5200C

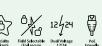
In-frame horizontal adjustable design

.24 Amps at 12 VDC/VAC | .12 Amps at 24 VDC/VAC DC continuous duty | AC intermittent duty only













7501

Designed for fire-rated applications with pre-load conditions

.45 Amps at 12 VDC | .25 Amps at 24 VDC





# Accessories



#### 2005M3 SMART Pac® III

In-line power controller able to receive input voltages from 12 – 32 VAC or DC. Built-in bridge rectifier. Reduces initial voltage by 25% to extend the life of the electric strike Includes built-in resettable fuse, MOV, voltage regulation and input voltage level indicating and unit status. For use with 1006, input voltage must be DC.



#### 9000-MTK Metal Template Kit

For installing the 9400, 9500, 9600, 9700 and 9800 electric strikes



### **HESCUT-MTK** Metal Template Kit

For installing the ES100, 1006, 1500, 1600, 4500, 5000, 5200, 5300, 7000 and 7501 electric strikes (4-7/8" ANSI jamb preparation only)



### 2004M Electrolynx® Adapter

Adapter between existing electric strikes and ElectroLynx® connectors



The ASSA ABLOY Group is the global leader in access solutions. Every day we help people feel safe, secure and experience a more open world.



#### USA

800 626 7590 | F. 866 582 4641 | hesinnovations.com

 $customers ervice. hes @assaabloy. com \ | \ tech support. hes @assaabloy. com \ | \ orders. hes @assaabloy$ 

#### **CANADA**

800 461 3007 | assaabloydss.ca | sales.dss.ca@assaabloy.com | orders.dss.ca@assaabloy.com

Printed in the U.S.A.

Patent pending and/or patent www.assaabloydss.com/patents

Copyright © 2022, Hanchett Entry Systems, Inc., an ASSA ABLOY Group company. All rights reserved. Reproduction in whole or in part without the express written permission of Hanchett Entry Systems. Inc. is prohibited. HES-094-0123