

# BR3-X

## PROGRAMMABLE 3-RELAY LOGIC MODULE



### **VIDEO**



Watch the product video

### **DESCRIPTION**

BEA's **BR3-X** provides both simple and advanced logic controls.

Functions include: timer, ratchet / latching, inhibitor, 2 relay sequencer + inhibitor, 2 relay sequencer + door position deactivation timer, 3 relay sequencer + "1-shot", 3 relay sequencer with "independent relay", interlock timer, interlock ratchet / latching, 2 way 2 relay sequence, normally locked restroom, normally unlocked restroom, 3 relay sequencer + "day / night mode".

Common uses for the **BR3-X** include automatic pedestrian doors, access control, industrial automation and single-occupancy restrooms.



- BR3-X Receives Input
- 2 BR3-X Relay 1 Releases Maglock
- 3 BR3-X Relay 2 Activates Door

### Customizable

Versatility with 13 programmable logic functions for the BR3-X

### **Intuitive Programming**

Two-button programming combined with dual seven-segment display provides simple setup



### **Integrated Relays**

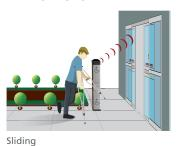
Two 3-AMP relays and one 1-AMP relay, all with built-in surge suppression, eliminates the need for external components when installing some electric locking devices

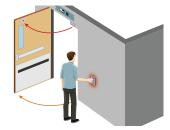
### **On-Board Power**

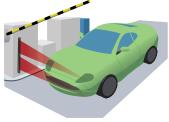
WET output with AC / DC voltage for powering an electric locking device directly from the module

# 79.0026.15 • 20200205

### **APPLICATIONS**









Swinging

Gates & Barriers

Request-To-Exit







Restroom Emergency

Day / Night Mode

### **TECHNICAL SPECIFICATIONS**

Supply Voltage	12 – 24 VAC / VDC ±10%
Power Consumption	30 – 130 mA; DRY Output
Temperature Range*	-15 – 150 °F
Dimensions	5 1/5" (W) × 1" (H) × 2 1/5" (D)
Relay Hold Time	Up to 60 seconds per relay
Delay Between Relays	Up to 60 seconds per relay with $\frac{1}{4}$ , $\frac{1}{2}$ and $\frac{3}{4}$ second options
Housing Material	ABS Plastic
Input Specification	
Inputs 1, 2, 3, 4	DRY contact
WET Input	5 – 24 VAC / VDC ±10%
Contact Rating	
Relay 1 (DRY)	3 A @ 24 VAC / 30 VDC
Relay 1 (WET)	1 A
Relay 2	3 A @ 24 VAC / 30 VDC
Relay 3	1 A @ 24 VAC / 30 VDC

<sup>\*</sup>If powered by AC voltage and using WET output to convert to DC voltage and current draw of device is greater than 0.9 A, the upper temperature range is 130  $^{\circ}$ F

### **PRODUCT SERIES**







BR3-X FUNCTION	DESCRIPTION
10	Timer
11	Ratchet / Latching
22	2 Relay Sequence + Inhibitor
28	2 Relay Sequence + Door Position
29	Deactivation Time
36	3-Relay Sequencer + '1-shot'
37	3-Relay Sequence with 'Independent Relay'
50	Interlock Timer
55	Interlock Ratchet / Latching
65	2-Way, 2 Relay Sequence
nL	Normally Locked Restroom
nU	Normallu Unlocked Restroom
dn	3-Relay Sequencer + 'Day / Night Mode'
00	Disable

**DISCLAIMER** Information is supplied upon the condition that the persons receiving it will make their own determination as to its suitability for their purposes prior to use. In no event will BEA be responsible for damages of any nature whatsoever resulting from the use of or reliance upon information from this document or the products to which the information refers. BEA has the right without liability to change descriptions and specifications at any time.



