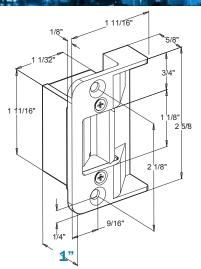


## 258 Faceplate

80% less frame cutting when compared to typical 4 7/8" electric strike installations.

For new or replacement installations in aluminum frames. Use with 4510.

4710 & 4750 Adams Rite® dead latches. Replaces 4502 strike plate with slight modification.



#### 258-26D

(Satin Chrome - BHMA651) 258-US10B (Dark Bronze - BHMA613)

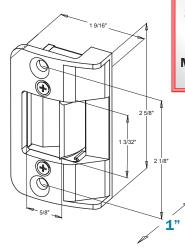
Match with any 3000 Mechanism: 3012, 3024, 30LC, 30RS



# **258RD Radiused Faceplate**

80% less door cutting when compared to typical 4 7/8" electric strike installations.

For new or replacement installations in aluminum doors. Use with 4510, 4710 & 4750 Adams Rite® dead latches. Replaces 4502 strike plate with slight modification.



258RD-26D

(Satin Chrome - BHMA651) 258RD-US10B (Dark Bronze - BHMA613)

Match with any 3000 Mechanism: 3012, 3024, 30LC, 30RS



Radius of faceplate matches the radius surface of the door.



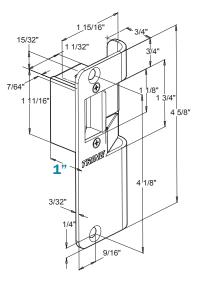
# 458 Faceplate



**RO-Right Handed Strike** Shown

## 80% LESS FRAME CUTTING.

Fills the frame preparation of Adams Rite® MS Locks without relocating tabs for 6 7/8" electric strikes. For new or replacement installations in aluminum frames. Replaces Adams Rite® 4730/4501 strike plate with slight frame modification.



### 458-32D

(Satin Stainless Steel - BHMA630) 458-US10B (Dark Bronze – BHMA613)

Match with any 3000 Mechanism: 3012, 3024, 30LC, 30RS

\*\*Offset Cavitv\*\* \*\*Must Specify Handing\*\*