# **Self-priming "JET" pumps**



Clean water



Domestic use



Civil use



### PERFORMANCE RANGE

- Flow rate up to **70 l/min**  $(4.2 \text{ m}^3/\text{h})$
- Head up to 65 m

### **APPLICATION LIMITS**

- Manometric suction lift up to 9 m (HS)
- Liquid temperature between -10 °C and +40 °C
- Ambient temperature up to +40 °C
- Max. working pressure 6 bar
- Continuous service **S1**

### **CONSTRUCTION AND SAFETY STANDARDS**

EN 60034-1 EN 60335-1 IEC 60335-1 IEC 60034-1 **CEI 2-3** CEI 61-150

### **CERTIFICATIONS**

Company with management system certified DNV ISO 9001: QUALITY ISO 14001: ENVIRONMENT

### **INSTALLATION AND USE**

Suitable for use with clean water and with liquids that are not chemically aggressive towards the materials from which the pump is made. The self-priming **JCR** pumps are designed to pump water even in cases where air is present. As a result of their reliability and the fact that they are easy to use, they are recommended for use in domestic applications such as the distribution of water in combination with small or medium sized pressure tanks, and for the irrigation of gardens and orchards, etc.

The pump should be installed in an enclosed environment or sheltered from inclement weather.

#### **PATENTS - TRADE MARKS - MODELS**

European Patent n. 1 510 696

# **OPTIONS AVAILABLE ON REQUEST**

- Pump body with NPT ANSI B 1.20.1 threaded ports
- Other voltages

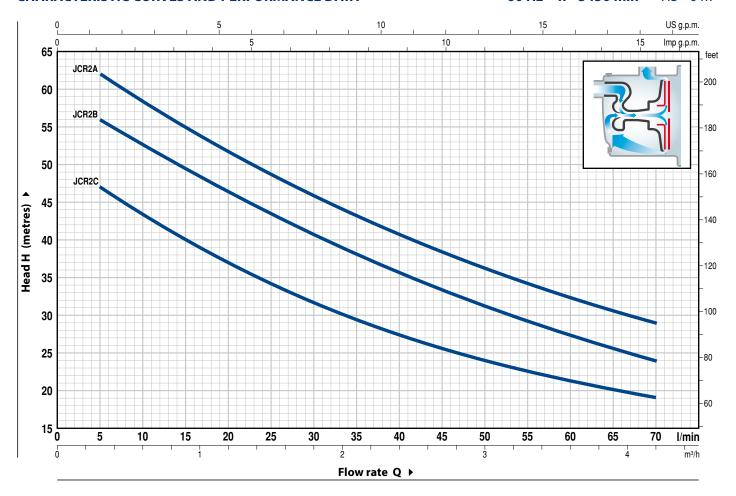
#### **GUARANTEE**

2 years subject to terms and conditions



### **CHARACTERISTIC CURVES AND PERFORMANCE DATA**

# **60 Hz n= 3450 min**<sup>-1</sup> HS= 0 m

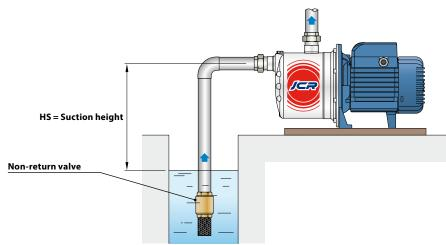


МО	DEL	POWE	R (P2)	m³/h	0	0.3	0.6	1.2	1.5	1.8	2.4	2.7	3.0	3.6	4.2
Single-phase	Three-phase	kW	HP	Q //min	0	5	10	20	25	30	40	45	50	60	70
JCRm 2C	JCR 2C	0.75	1		50	47	43	37	34	31.5	27.5	25.5	24	21	19
JCRm 2B	JCR 2B	0.90	1.25	<b>H</b> metres	60	56	53	46.5	43.5	40.5	35.5	33.5	31	27	24
JCRm 2A	JCR 2A	1.1	1.5		65	62	58	51.5	48.5	46	41	38.5	36	32	29

 $\mathbf{Q} = \mathsf{Flow} \; \mathsf{rate} \; \; \mathbf{H} = \mathsf{Total} \; \mathsf{manometric} \; \mathsf{head} \; \; \mathbf{HS} = \mathsf{Suction} \; \mathsf{height}$ 

Tolerance of characteristic curves in compliance with EN ISO 9906 Grade 3B.

# **STANDARD INSTALLATION**



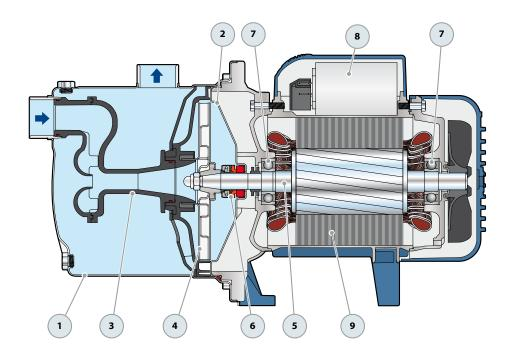


POS	. COMPONENT	CONSTRUCTION	CHARACTERIST	TICS		
1	PUMP BODY	Stainless steel AISI 30	04 complete with th	readed ports ir	n compliance w	vith ISO 228/1
2	BODY BACKPLATE	Stainless steel AISI 30	04			
3	NOZZLE ASSEMBLY	Noryl FE1520PW				
4	IMPELLER	Stainless steel AISI 30	04			
5	MOTOR SHAFT	Stainless steel EN 10	088-3 - 1.4104			
6	MECHANICAL SEAL	Seal Model	Shaft Diameter	Stationary ring	Materials Rotational ring	Elastomer
		AR-14	<b>Ø 14</b> mm	Ceramic	Graphite	NBR
7	BEARINGS	6203 ZZ / 6203 ZZ				
8	CAPACITOR	Pump Single-phase	Capacitance (220 V)	(110 V or	127 V)	
		JCRm 2C	<b>20</b> μF - 450 VL	<b>60</b> μF -		
		JCRm 2B	<b>25</b> μF - 450 VL	<b>60</b> μF -		
		JCRm 2A	<b>25</b> μF - 450 VL	<b>60</b> μF -	300 VL	

# 9 ELECTRIC MOTOR

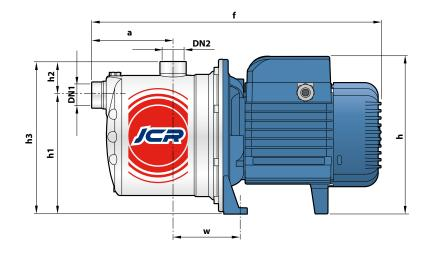
JCRm: single-phase 220 V - 60 Hz with thermal overload protector incorporated into the winding. JCR: three-phase 220/380 V - 60 Hz or 220/440 V - 60 Hz.

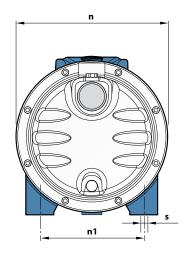
- **➡** The three-phase pumps are fitted with high performance motors in class IE2 (IEC 60034-30)
- Insulation: class F
- Protection: IP X4





# **DIMENSIONS AND WEIGHT**





МС	DEL	РО	RTS					DIMENSI	IONS mn	n				k	g
Single-phase	Three-phase	DN1	DN2	a	f	h	h1	h2	h3	n	n1	w	S	1~	3~
JCRm 2C	JCR 2C													10.2	10.2
JCRm 2B	JCR 2B	1″	1″	111	393	217 *	162	46	208	208	142	91	10	11.1	11.1
JCRm 2A	JCR 2A													11.8	11.5

<sup>(\*)</sup> h=236 mm for single phase versions at 110V or 127 V

# **ABSORPTION**

MODEL	VOLTAGE						
Single-phase	220 V	110 V	127 V				
JCRm 2C	<b>5.0</b> A	<b>10.0</b> A	<b>9.0</b> A				
JCRm 2B	<b>6.7</b> A	<b>13.4</b> A	<b>12.2</b> A				
JCRm 2A	<b>6.9</b> A	13.8 A	<b>12.9</b> A				

MODEL	TAGE			
Three-phase	220 V	380 V	220 V	440 V
JCR 2C	<b>3.8</b> A	<b>2.2</b> A	<b>3.6</b> A	<b>2.0</b> A
JCR 2B	<b>5.3</b> A	<b>3.0</b> A	<b>5.0</b> A	<b>2.8</b> A
JCR 2A	<b>5.8</b> A	<b>3.3</b> A	<b>5.5</b> A	<b>3.1</b> A

# **PALLETIZATION**

МО	DEL	GROUPAGE	CONTAINER		
Single-phase	Three-phase	n. pumps	n. pumps		
JCRm 2C	JCR 2C	60	80		
JCRm 2B	JCR 2B	60	80		
JCRm 2A	JCR 2A	60	80		