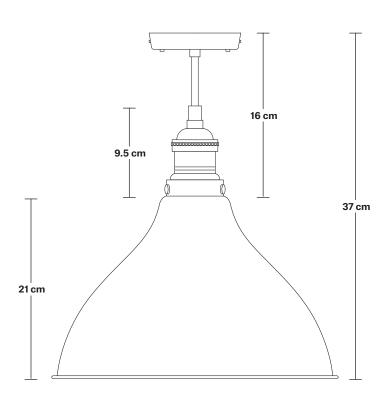
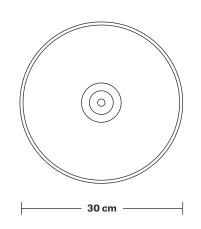
### Brooklyn Cone Flush Mount - 12 Inch

Product Code: BR-CFM12

H: 30.5 cm x W: 30 cm x D: 30 cm







#### SPECIFICATIONS INFORMATION DIMENSIONS

We meet all UK and EU lighting and safety regulations.

Our products are hand finished to ensure an authentic vintage look and therefore the may vary slightly from those shown in the images.

**Bulb required:** Standard screw (E27) fitting, max 40W.

Shade weight: 0.85 kg | Holder weight: 0.5 kg

Maximum weight: 1.35 kg

Finishes: Brass, Pewter and Copper.

Ready to be installed, installation required.

Wall mount screws not included.

Holders available: Brass, Pewter and Copper.

Shade Diameter: 30 cm / 12"

Shade Height (no holder): 21 cm / 8.3"

Holder Diameter: 6 cm / 2.5"

Holder Height: 18 cm / 7.1"

Ceiling Rose Diameter: 12 cm / 4.9"

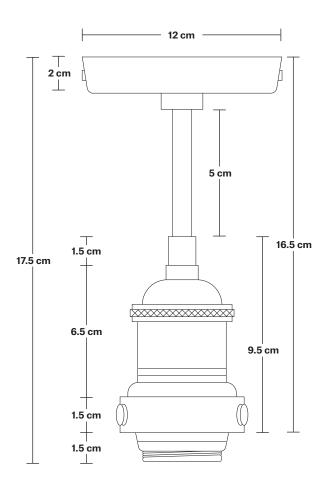
Ceiling Rose Height: 2 cm / 0.8"

INDUSTVILLE

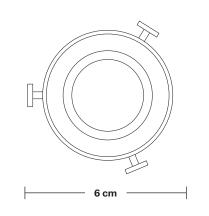
### **Brooklyn Flush Mount Holder**

Product Code: BR-FM

H: 17.5 cm x W: 12 cm x D: 12 cm







## SPECIFICATIONS INFORMATION DIMENSIONS

We meet all UK and EU lighting and safety regulations.

Our products are hand finished to ensure an authentic vintage look and therefore the may vary slightly from those shown in the images.

**Bulb required:** Standard screw (E27) fitting, max 40W.

Weight: 0.5 kg

Finishes: Brass, Pewter and Copper.

Ready to be installed, installation required.

Wall mount screws not included.

Ceiling rose: Pewter.

Holder Diameter: 12 cm / 4.7"

Holder Height: 17.5 cm / 6.9"

Ceiling Rose Diameter: 12 cm / 4.7"

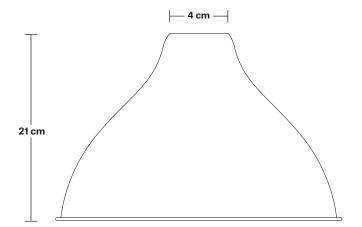
Ceiling Rose Depth: 2 cm / 0.8"

INDUSTVILLE

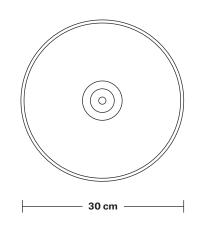
# Cone - 12 Inch - Shade Only

Product Code: C12-SO

H: 21 cm x W: 30 cm x D: 30 cm







SPECIFICATIONS	INFORMATION	DIMENSIONS
We meet all UK and EU lighting and	Finishes: Brass, Pewter and Copper.  Ready to be installed, installation required.  Wall mount screws not included.	Shade Diameter: 30 cm / 12"
safety regulations.		Shade Height (no holder): 21 cm / 8.3"
Our products are hand finished to ensure an authentic vintage look and therefore the may vary slightly from those shown in the images.		
Bulb required: Standard screw (E27) fitting, max 40W.	-	
Shade weight: 0.85 kg		

INDUSTVILLE

#### Cone - 12 Inch - Pewter

Cone - 12 Inch - Pewter - Shade Only	C12-P-S0
Brooklyn Cone Pendant - 12 Inch - Pewter	
Brooklyn Cone Pendant - 12 Inch - Pewter - Brass Holder	BR-CP12-P-BH
Brooklyn Cone Pendant - 12 Inch - Pewter - Pewter Holder	BR-CP12-P-PH
Brooklyn Cone Pendant - 12 Inch - Pewter - Copper Holder	BR-CP12-P-CH
Brooklyn Cone Pendant - 12 Inch - Pewter - Pewter Chain Holder	BR-CP12-P-PCN
Brooklyn Cone Flush Mount - 12 Inch - Pewter	
	BR-CFM12-P-BH
Brooklyn Cone Flush Mount - 12 Inch - Pewter - Brass Holder	BR-CFM12-P-BH BR-CFM12-P-PH
Brooklyn Cone Flush Mount - 12 Inch - Pewter - Brass Holder Brooklyn Cone Flush Mount - 12 Inch - Pewter - Pewter Holder	
Brooklyn Cone Flush Mount - 12 Inch - Pewter - Brass Holder  Brooklyn Cone Flush Mount - 12 Inch - Pewter - Pewter Holder  Brooklyn Cone Flush Mount - 12 Inch - Pewter - Copper Holder	BR-CFM12-P-PH
Brooklyn Cone Flush Mount - 12 Inch - Pewter - Brass Holder  Brooklyn Cone Flush Mount - 12 Inch - Pewter - Pewter Holder  Brooklyn Cone Flush Mount - 12 Inch - Pewter - Copper Holder  Swan Neck Cone Wall Light - 12 Inch - Pewter	BR-CFM12-P-PH
Brooklyn Cone Flush Mount - 12 Inch - Pewter - Brass Holder  Brooklyn Cone Flush Mount - 12 Inch - Pewter - Pewter Holder  Brooklyn Cone Flush Mount - 12 Inch - Pewter - Copper Holder  Brooklyn Cone Flush Mount - 12 Inch - Pewter - Copper Holder  Swan Neck Cone Wall Light - 12 Inch - Pewter  Swan Neck Cone Wall Light - 12 Inch - Pewter - Pewter Holder  Sleek Cone Pendant - 12 Inch - Pewter	BR-CFM12-P-PH BR-CFM12-P-CH

Sleek Cone Pendant - 12 Inch - Pewter - Pewter Holder

Sleek Cone Pendant - 12 Inch - Pewter - Copper Holder

SL-CP12-P-PH

SL-CP12-P-CH