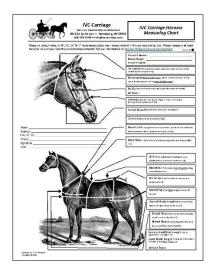
Directions to Measure Your Horse for an IVC Carriage Harness

Included in this document are photos to help you understand where to measure your horse for the best fit.

Below these photos is the chart that you need to complete and return to us so we can order your harness.



Please return your completed Harness Measuring Chart to harness@ivccarriage.com

For further information about accurately measuring your horse, please see our website at

https://www.ivccarriage.com/pages/harnessmeasuring-chart




Throatlatch – Measure around the neck <u>under the halter</u>, use desired tightness.

Browband – Measure from back of crown to back of crown.





Bridle – Measure over crown corner of mouth to corner of mouth.



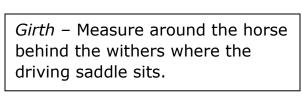
Noseband – Measure under the halter, around the nose <u>1-2 fingers</u> below cheek bone.



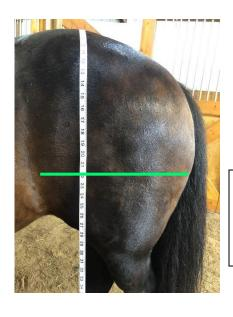
Cheek – Measure base of ear to center of eye.



Neck Strap – Measure in front of the withers to below the windpipe, x2.








Back Strap / Turnback
- Measure from
behind the saddle
to the base of the tail.

Hip Strap – Measure from the spine at the top of the hips to below the point of the buttock, x2.





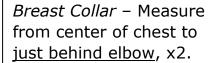


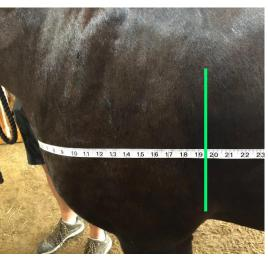
Breeching – Measure from center under tail to swirl on flank, x2.





Overall Body Length (blanket measurement) – center front of chest to center under tail.







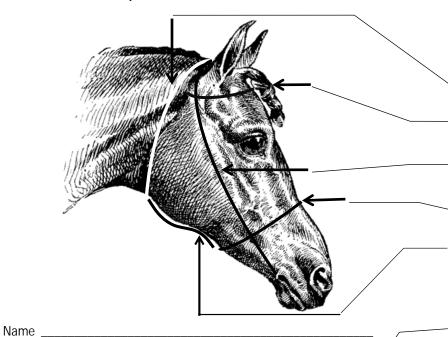
City, ST, Zip _____

IVC Carriage

Owners: # U k
E9432A South Ave • Reedsburg, WI 53959
608-393-0598 • info@ivccarriage.com

IVC Carriage Harness Measuring Chart

Measure using inches, in ¼", ½", ¾" & 1" increments; place each measurement in the corresponding box. Please measure at least twice to be sure you have the correct measurements! See our information on How to Measure a Horse Harness here!



Horse's Name: _______ Breed/type: ______ Horse Height: ______

Throatlatch [around entire neck, just behind jaw and ears at the desired tightness adjustment]:

Browband [back of bridle crown, about 2/3 between eyes & ears above brow>opposite side to back of bridle crown]:

Bridle [corner of mouth>over poll>opposite corner of mouth]: Bit Used:

Caveson: [around nose about 2 fingers below cheekbones (1 finger for sm. ponies & minis)]:

Gullet Strap [distance from throatlatch to caveson]:

Cheek [bottom of ear to center of eye]:

Neck Collar [straight line from top of neck, just in front of withers to bottom/center of neck]: (only if ordering full collar)

Neck Strap [from in front of withers straight down to breast collar]: X 2]:

Girth [circumference of entire girth, just behind withers, where the saddle will sit]:

Backstrap [from center <u>back of saddle</u>>along back>at base of tail]:

Hip Strap [from flank>top of hip/croup on center back, x2]:

Breeching [from <u>flank</u>>straight >center of tail, x2]:

Overall Body Length [from center front chest in straight line to center of tail]:

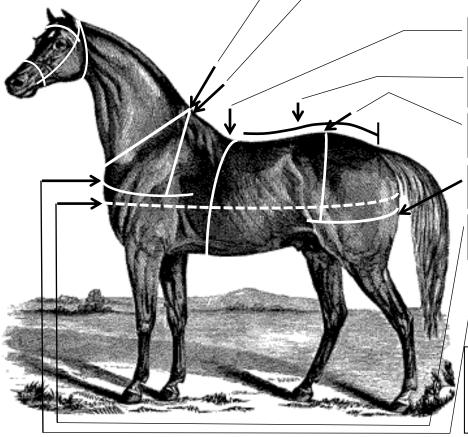
Breast Strap [from center front chest just to girth, behind shoulder x2]:

Breast Strap for Long Tugs (Pair Harness) [Back of saddle to back of saddle]:

Vehicle Shaft/Pole Length [tip to singletree in a straight line]:

CART Shaft Height [from ground to bottom of shafts at level (two-wheelers]:

Vehicle Type:



Address __

Phone ___

Date _____

Signature _____