PORT & COMPANY



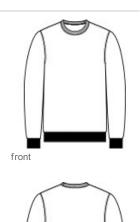
Port & Company[®] Tall Essential Fleece Crewneck Sweatshirt. PC90T

Nothing is better for relaxing than our 9-ounce favorite at a budget-friendly price.

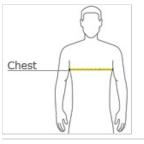
- 9-ounce, 50/50 cotton/poly fleece
- Air jet yarn for softness

Due to the nature of 50/50 cotton/polyester neon fabrics, special care must be taken throughout the printing process. CARE INSTRUCTIONS

Machine w ash cold, inside out, w ith like colors. Only nonchlorine bleach w hen needed. Tumble dry medium. Mediumhot iron. Do not iron decoration.



HOW TO MEASURE




CHEST WIDTH


Measure under the arm and around the fullest part of the chest w ith arms dow n, keeping tape horizontal.

SIZE CHART

	LT	XLT	2XLT	3XLT	4XLT
Chest	41-43	44-46	47-49	50-53	54-57

COLOR INFORMATION















back



Charcoal PMS COOL GRAY PMS COOL GRAY PMS COOL GRAY PMS 560C 3C 7C 11C

Jet Black Maroon PMS NTR BLACK PMS 490C С

Navy PMS 2380C

Red PMS 200C PMS 2133C

PMS NO MATCH

Safety Orange PMS 021 C