
INCA PRO PLUS INSERT RANGE HOOD F FABER



A VERSATILE PROFESSIONAL LINER AND HOOD. This all in one Pro Range Hood Liner from Faber is for custom cabinets available in 4 widths and 2 depths for all your needs. With 5 blower options, the Inca Pro Plus insert vent hood offers the power, style and functionality you need for today's custom pro hood applications.



AVAILABLE MODELS

Choose your Hood

model #	size / color	CFM*
INPL3019SSNB-B	30 x 19 stainless	choose
INPL3619SSNB-B	36 x 19 stainless	choose
INPL4219SSNB-B	42 x 19 stainless	choose
INPL4819SSNB-B	48 x 19 stainless	choose
INPL3622SSNB-B	36 x 22 stainless	choose
INPL4822SSNB-B	48 x 22 stainless	choose

Choose your Blower

* choose a blower	CFM*
IB300 (Internal)	300
IB400 (Internal)	400
IB600 (Internal)	600
IB1200 (Internal)	1200
RB900 (Remote)	900
RB1200 (Remote)	1200
AXP250 (In-Line)	735

KEY FEATURES



5 Watt LED bulbs (New) Low consumption 5 watt LED bulb to light up your cooking area but use very little energy. Approved for higher BTU cooking.



Easy Snap Mounting Clips Installation with easy with built-in adjustable clips that tighten onto the sides of the cabinet floor



The motor in this hood is surrounded in metal with all metal impellers for top performance



Baffle Grease Filters Dishwasher safe SS metal filters capture grease and allow for easy clean up in the dishwasher

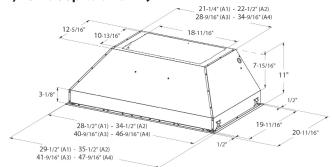
INCA PRO PLUS INSERT RANGE HOOD 5



SPECIFICATIONS

cut out dimensions	see chart below
convertible to ductless / recirculating	Yes - FILTER1/ FILTER1LL2
controls	variable speed dial
lighting	2 x 5 (w) LED- one level
easy snap installation	Yes
ducting top	6" round - 300 - 600 CFM 10" round - 735 - 1200 CFM
grease filters	dishwasher safe SS baffle
AC Input	120 V - 60hz
AC power (IB300, IB400, IB600, IB1200, RB900, RB1200)	2.7, 3.6, 6.2, 1.9, 2.6 A at 310, 420, 730, 220, 300 W

19 11/16" Deep Models -(20 11/16" deep with trim)



22 11/16" Deep Models -(23 11/16" deep with trim)

Index	Model #
A1	INPL3019SSNB-B
A2	INPL3619SSNB-B
А3	INPL4219SSNB-B
A4	INPL4819SSNB-B

DIMENSIONS

PERFORMANCE (600 CFM)

SPEED	1	2	3
CFM	335	450	560
Sones	2.5	4.0	7.0

ACCESSORIES

MUDAMPER6 / MUDAMPER8/ MUDAMPER10 -

pro motor w/ motor impellers

Universal Make-Up Air Damper

Satisfies make-up air requirements, this kit uses an air switch to activate the make-up air damper to open and bring fresh air into the home when the hood fan is on. It then closes tightly when the hood is off. The CFM level is not reduced with this acessory.

INLBKIT -10" In-line blower kit

Use to connect a separately purchased in-line blower or previously installed remote blower to the range hood. Includes a duct plate with a 10" round duct collar and a built in wiring box.

FILTER1 -**Charcoal Filter Kit**

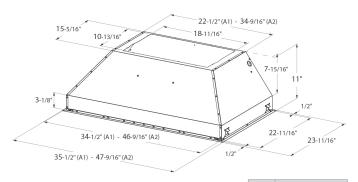
Yes (IB600/IB1200)

High quality charcoal filter for use when recirculating the air back into the kitchen. Filters out odor and should be replaced every 6 months.

FILTER1LL2-

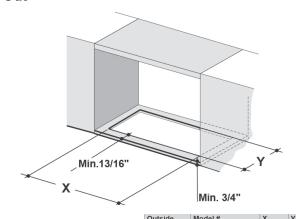
Long Lasting Charcoal Filter

New washable charcoal filter can be recharged and washed up to 8 times. For use when recirculating the air back into the kitchen. Filters out odor and can last up to 4 years.



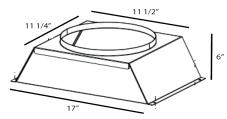
Index	Model #
A1	INPL3622SSNB-B
A2	INPL4822SSNB-B

Cut Out



Hood Dimension	Model #	^	T
30" x 19"	INPL3019SSNB-B	28-5/8"	19-7/8"
36" x 19"	INPL3619SSNB-B	34-3/4"	19-7/8"
36" x 22"	INPL3622SSNB-B	34-3/4"	22-7/8"
42" x 19"	INPL4219SSNB-B	40-3/4"	19-7/8"
48" x 19"	INPL4819SSNB-B	46-3/4"	19-7/8"
48" x 22"	INPL4822SSNB-B	46-3/4"	22-7/8"

10" transition included with IB1200

















WARNING! Product specifications are subject to change without notification. Consult the installation instructions before you begin installing this range hood

