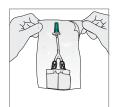


# HOW TO USE Uro-Tainer<sup>®</sup> Twin



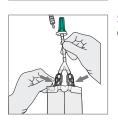
#### STEP 1

The Uro-Tainer Twin sachet is supplied sterile and should not be removed from its overwrap until ready to use. The solution should be at body tem perature, approximately 37 degrees. If the solution requires warming prior to use immerse the wrapped sachet into lukewarm water.



#### STEP 2

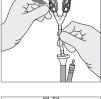
Peel open the plastic overwrap and remove the Uro-Tainer Twin.



STEP 3 Close both tubes with the green and white clamps.

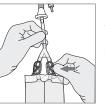


STEP 4 Remove the tear away closure ring.



#### STEP 8

Close tube with white clamp.



#### STEP 9

After 5 minutes release white clamp and hold bag below the level of the bladder, and drain the solution. Close tube with white clamp.



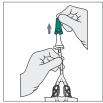
## STEP 10

Now repeat the process using the 2<sup>nd</sup> chamber of solution. Hold Uro-Tainer<sup>\*</sup> Twin above the level of the bladder and release the green clamp. Allow the solution to flow into the catheter. Again, do not use force or agitation.



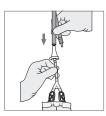
#### STEP 11

Close both tubes with the green and white clamps.

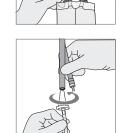


### STEP 5

Twist and withdraw cap without touching sterile connector. Release the white clamp into the open position and allow a few drops of the solution to flow into the catheter to remove any air locks.



STEP 6 Insert connector into the catheter.

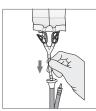


#### STEP 12

After 5 minutes release green clamp and hold bag below the level of the bladder, and drain the solution. Close tube with green clamp. Ensure both clamps are now closed.

#### STEP 13

Remove the connector from the catheter by turning gently. Now connect the catheter to a sterile drainage bag. Discard after treatment. For single use only.



#### STEP 7

Holding Uro-Tainer Twin above the level of the bladder, allow the solution from the 1<sup>st</sup> chamber to flow into the bladder. To avoid any potential trauma to the bladder do not use force or agitation.

B. Braun Australia Pty Ltd | Bella Vista NSW | Tel.1800 251 705 | info.au@bbraun.com | www.bbraun.com.au B. Braun New Zealand | Customer Care 0800 227 286 | Fax (09) 373 5601 | www.bbraun.co.nz