

BMW R Nine T Rear Spindle Bobbin

Installation Instructions

Installation Instructions



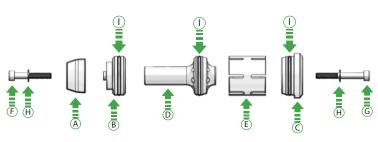
Kit Contents PRN014520

- A 1 x Spindle Bobbin Head
- **B** 1 x L/H Rear Spindle Spacer
- © 1 x R/H Rear Hub Stop
- D 1 x Rear Spindle centre Spacer
- **(E)** 1 x Rear Spindle Collet
- F 1 x M8 x 50 Caphead SS
- © 1 x M8 x 65 Caphead SS
- H) 2 x M8 Washer
- 1 3 x O-Ring 44mm



Installation Instructions



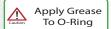


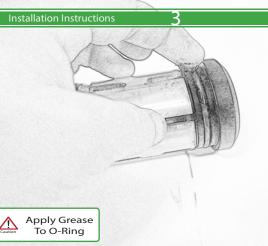


Assemble Do Not Fully Tighten

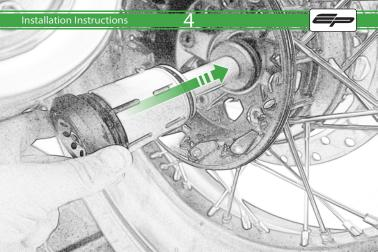





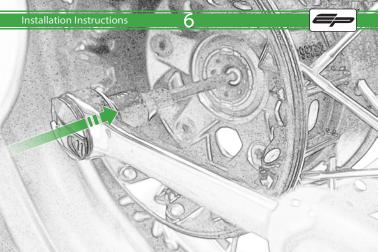


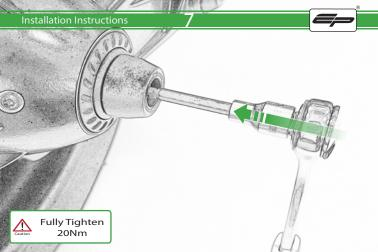


















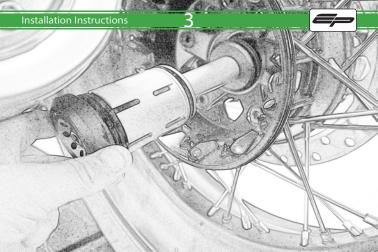
It is recommended that periodic inspections are made to ensure that all bolts are tightend to the specified torque settings.

Should the bike be involved in an accident a thorough inspection should be made and any components that have taken an impact, no matter how small, be replaced











www.evotech-performance.com