

KTM 790 Duke Radiator Guard

Installation Instructions



Kit Contents PRN014000


A 1 x Radiator Guard


- B 1 x Rubber Bungs
- C 4 x M5 x 8mm Black Button Heads
- D 4 x M5 Black Washer
- (E) 12 x 4mm Rubber Spacer





Repeat Both Sides








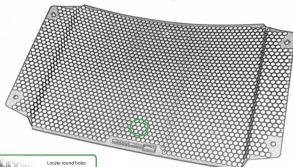




(E)IIII



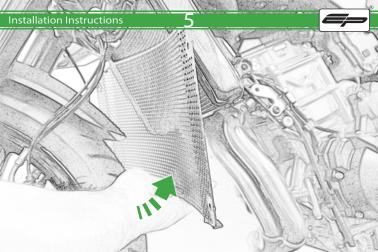




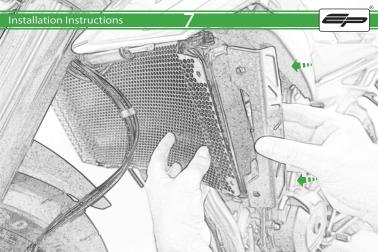


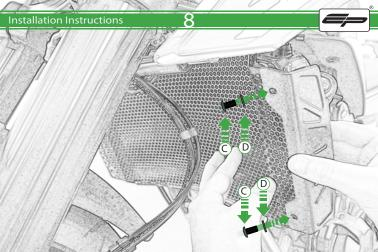
amongst hexagons.

Push Rubber Spacer through from the back of the guard so Hexagonal shape sits on the front face









E Frie Installation Instructions













It is recommended that periodic inspections are made to ensure that dirt and debris have not become trapped between the guard and the radiator/oil cooler. Such dirt and debris would reduce the cooling efficiency of the radiator/oil cooler.

It is recommended that periodic inspections are made to ensure that all fixings are fully tightend.





www.evotech-performance.com