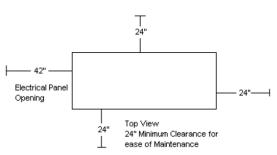
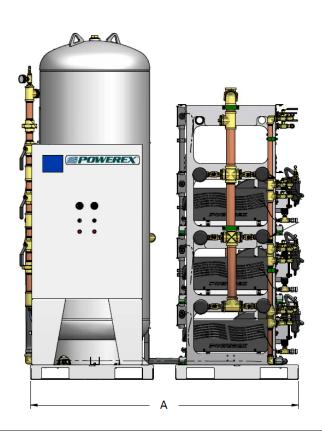
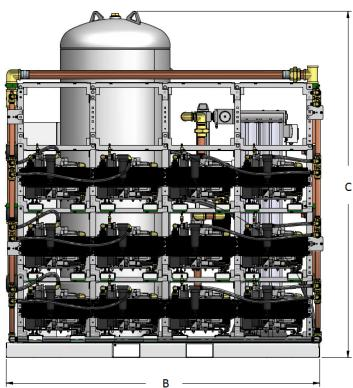


Dimensions											
Model	Dim. A	n. A Dim. B Dim.		Inlet	Outlet						
MSQ15A6-EX5	73"	86"	95"	2"	2"						







Medical Scroll Skidmount Package Quadplex with Premium Controls											
Model HI	ı.	ICFM @ 50	SCFM @ 50	Tank Size	BTU/Hr	dB(A)	System F.L.A.			System	
	пг	PSIG <sup>(1,6)</sup>	PSIG <sup>(1,3)</sup>	(gal)	(2)	Level (3)	208V	230V	460V	Weight (lbs)	
MSQ15A6-EX5	15 (4) / 15 (5)	165.6 (220.8)	149.4 (199.2)	240	152700	83	212	192.5	97	5900	

## Notes:

- 1 ICFM and SCFM values @ 50 PSIG are shown with one compressor in reserve per NFPA 99.
  - \*Powerex recommends using performance ratings in SCFM (Standard Cubic Feet per Minute) when sizing medical air systems.
  - \*ICFM is standardly defined within the Medical Air Compressor Industry.
- 2 BTU/Hr levels are shown with reserve pump(s) on standby.
- 3 dB(A) levels are shown with one pump in reserve per NFPA 99.
- 4 3 Year Limited Warranty.
- 5 Drawing is representative and not exact.