
# Pneumatic Products<sup>™</sup>

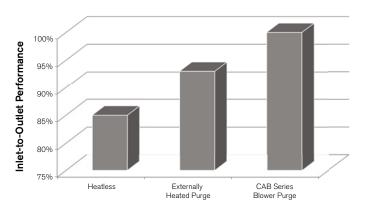


# **Pneumatic Products**■ Products

# Superior Efficiency, Legendary Design

CAB Series dryers use atmospheric blowers to deliver 100% inlet-to-outlet compressed air capacity and superior energy efficiency. Everyone knows, heat rises. Our legendary down flow drying process takes advantage of that principle. In regeneration mode, atmospheric air, stored heat of adsorption and a high-efficiency external heater combine to evacuate the collected water vapor. Operating at full, design load conditions, inlet-to-outlet air volume remains constant and -40°F (-40°C) pressure dew points are produced.

CAB Series dryers deliver superior efficiency by design.



Supply-Side Efficiencies

#### **Demand-Side Impact on Supply-Side Dryer Types**

Plant Air Demand	Dryer Types	Air Volume Required to Meet Demand		npressor et Air Volume	Compressed Purge Air Penalty <sup>/</sup>	Preferred Supply-Side Solution	
scfm	Efficiency	scfm	HP	scfm	Dollars	Solution	
1000	Blower Purge (100%)	1,000	200	1,000	\$0	Yes	
1000	Heated Purge (93%)	1,075	250	1,250	\$11,436	No	
1000	Heatless (85%)	1,176	250	1,250	\$24,506	No	

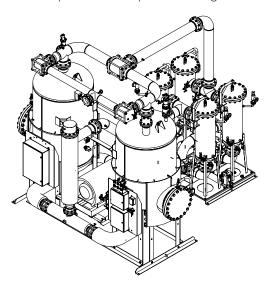
<sup>&</sup>lt;sup>1</sup> Assumes 5 scfm per HP, 8760 hours of operation per year, 10 cents per kW/h

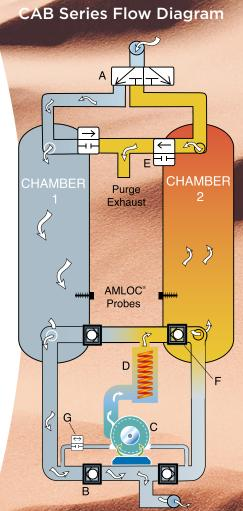
Since 1946, the world has turned to the Pneumatic Products brand for the quality and service demanded by the most critical of applications. Global leaders of industry require durable components that deliver unquestionable reliability. Our precision engineered components and designs deliver outstanding service life and operational longevity. Invest in our experience and gain annuities that will grow for years.

### **How It Works**

Moist, filtered compressed air enters down flow drying Chamber 1 via valve (A). Water vapor is adsorbed onto the desiccant and dry compressed air exits through valve (B) where, abrasive desiccant dust is captured by a high-temperature afterfilter. In regeneration mode, atmospheric air is drawn through a muffler/filter and compressed by a multi-stage centrifugal blower (C). Balanced heat distribution in Chamber 2 comes from natural heat-of-adsorption and an external, low watt density heater (D). Blower discharge flows through the heater, through valve (F) and then through the desiccant bed. Water vapor releases from the heated desiccant and evacuates through valve (E). Once desorbed, the heater and blower turn off and the bed is allowed to cool. Finally, valves (E) and (F) close and Chamber 2 is repressurized through valve (G). No further energy will be consumed until AMLOC® determines the on-line bed is fully utilized. Whereupon, operations will switch and Chamber 1 will be regenerated.

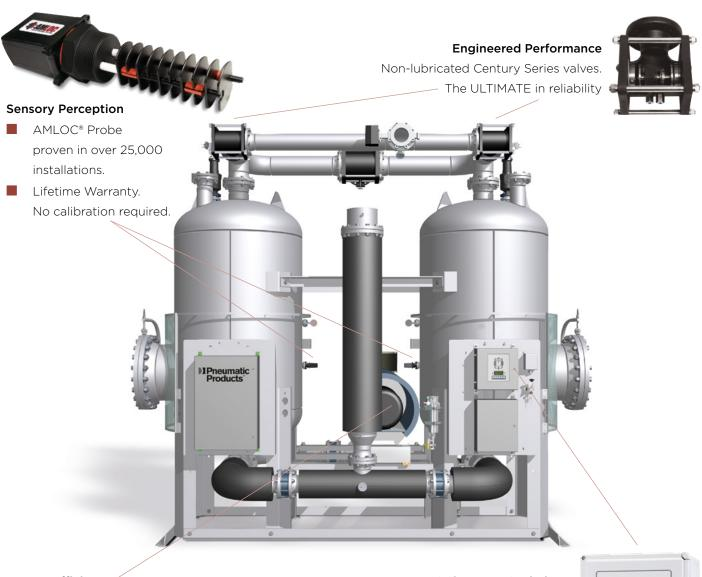
AMLOC® governs this process with precision. The capacitance probes sense the dielectric strength water vapor imparts on the desiccant. Low moisture loads extend the drying cycle while eliminating energy use. Fewer flow reversals and minimal thermal stress yields longer desiccant and valve life. Serious performance, reliability and energy savings result as energy consumption mirrors plant air usage.





# Pneumatic Products<sup>™</sup>

### **CAB Series - Key Product Features**



#### **Energy Efficient**

Multi-stage centrifugal blowers to deliver superior energy efficiency.
\*1200CAB - 2500CAB Regenerative blowers

\*Model Shown with Optional Features

### AMLOC Energy Optimizer Synoptic indication of process phases.

RS-485 connection providing MODBUS RTU communication or Ethernet connection providing MODBUS TCP communication available.

4 line X 80 character information center.



### **Exclusive Feature Details**

#### **Process Quality Valves - Engineered Simplicity**

Standard off-the-shelf valves under preformed on critical air dryer applications so we engineered our own. Tested under adverse conditions without failure in excess of 500,000 cycles, our full port, air-operated Century Series poppet valves feature stainless steel internals. To protect against wear, a friction-free PTFE coating is applied to all wear surfaces. Corrosion resistant and non-lubricated, these valves were engineered to withstand elevated temperatures, clogging and erosion caused by abrasive desiccant dust. These are the best valves in the industry - period.

#### **SMarT ADC Control System**

The SMarT ADC is an update to our time tested, user-friendly electronic synoptic controller for heatless dryer applications. The SMarT ADC builds upon the success of the legendary ADC control system adding new and innovative features.

The SMarT ADC Controller utilizes dual micro-processors to provide advanced communications and improved analog sensor support. The application processor provides the control functions and advanced communications options. The analog microprocessor performs the analog processing tasks including taking readings from various process sensors and communicating this data to the application processor. The application processor is a new microcontroller that has the built-in capability to communicate via Ethernet. This capability can be used to communicate over factory ethernet connections and the internet. This connection allows users to remotely monitor via the web interface their equipments performance, diagnostics, and status indicators.

Additional communications compatibility is provided via the RS-485 connection allowing the controller to communicate with ModBus applications.

#### Automated Moisture Load Control (Amloc\*):

Today's air system auditors know that it is rare to find a dryer operating at full-load conditions. That is why AMLOC\* is standard equipment on every CAB Series dryer we build. AMLOC\* Energy Management Systems generate tens-of-thousands of dollars in energy savings annually for industry leaders. Our PTFE coated stainless steel capacitance probes sense the dielectric strength imparted upon the desiccant by the extracted water vapor. The moisture sensing of AMLOC automatically manages the drying cycle and becomes a tool identify aging or fouled desiccant beds, while ensuring constant dewpoint performance.



# **Pneumatic** Products<sup>™</sup>

## **Exclusive Feature Details Continued**

#### **PCC & PCS Series Filtration**

Critical applications and hostile environments demand premium grade products. Global industry leaders rely on PCS & PCC Series filters for their unmatched quality, durability and reliability in tough applications. PPC's large flow filters meet the challenge and provide contaminant protection for the premium grade desiccants used in our dryers as well as contaminant sensitive applications. Power plants, paper mills, refineries, and petrochemical installations are a few examples of the challenging environments that rely on PPC filters for lasting protection.



#### **Product Feature List**

1LOC Energy Management System						
PTFE coated, stainless steel capacitance sensor						
siccant:						
Premium Grade Activated Alumina	Standa					
sisture Indicator						
Aquadex* Visual, Color Change	Standa					
OC Control System w/ AMLOC' Intelligence						
Energy Management System - Automatic Savings	Standa					
Extended drying cycles - long component life	Standa					
RS-485 port- communications capable						
Operational History Log Stores 20 Events - Simplifies Trouble-Shooting	Standa					
Synoptic display with active flow path illumination LEDs						
Class 1, Groups C & D, Division II						
ormation Center						
Back-lit LCD - Visual Clarity In Diverse Lighting Conditions	Standa					
4 categories: Dryer Status, Service, History, Configuration	Standa					
Warning & Alarm Lights	Standa					
arm Protection Parameters:						
Alarm Failures: Depressurization Repressurization On-line Pressure, Thermocouple, Heater Over-Temperature	Standa					
Warning: AMLOC Failure, High Humidity	Standa					
Service Reminders: Valves, Desiccant, Filters	Standa					

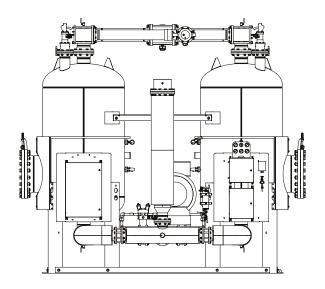


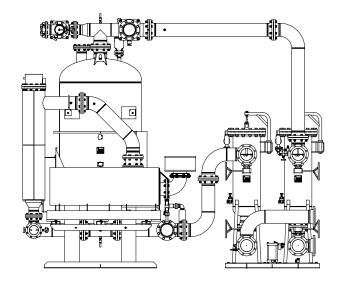
#### **Product Specifications**

DRYER MODEL	INLET <sup>1,2</sup> FLOW	BLOWER	HEATER RATED OUTPUT	TOTAL	DIMENSIONS <sup>3</sup> INCHES		APPROX³ WEIGHT	INLET/OUTLET <sup>3</sup> CONNECTIONS	MOUNTED FILTRATION		
	SCFM	HP	KW	FLA	Н	w	D	LB	IN	PREFILTER	AFTERFILTER
1200CAB	1,238	7.5	26	43.6	139	83	95	4,550	3 FLG	PCC114003SU	PCC114003HT
1600CAB	1,592	10	38	54.2	128	99	98	6,050	3 FLG	PCC118003SU	PCC118003HT
2000CAB	1,951	10	40	64.2	183	94	112	7,300	4 FLG	PCC124004SU	PCC124004HT
2500CAB	2,312	15	44	76.2	155	99	106	8,300	4 FLG	PCC124004SU	PCC124004HT
3000CAB	2,806	15	56	91.3	148	116	117	10,600	4 FLG	PCC136003SU	PCC136003HT
4000CAB	3,815	10	77	110.6	162	127	129	15,650	6 FLG	PCC148004SU	PCC148004HT
5000CAB	5,006	20	100	152.5	164	143	139	18,800	6 FLG	PCC160005SU	PCC160005HT
6000CAB	6,216	25	117	180.9	172	176	153	23,600	6 FLG	PCC172006SU	PCC172006HT
7000CAB	7,387	40	141	229.0	184	174	162	26,400	8 FLG	PCC172006SU	PCC172006HT
9000CAB	9,143	30	174	258.4	187	198	166	31,600	8 FLG	PCC196008SU	PCC196008HT
10000CAB	11,097	50	208	326.1	190	204	184	37,700	8 FLG	PCC11600015SU	PCC11600015HT
12000CAB	12,915	75	236	392.2	207	204	190	42,200	10 FLG	PCC11600015SU	PCC11600015HT

<sup>@ 100</sup> psig, 100°F -40°F Pressure Dewpoints

Consult factory for sizing assistance and -100°F pressure dew point applications. Larger models available.





<sup>&</sup>lt;sup>2</sup> Performance data per CAGI Standard ADF 200 for Dual-Tower Regenerative Desiccant Compressed Air Dryer. Rating conditions are 100°F (37.8°C) inlet 100 psig (6.9 bar) inlet pressure, 100% relative humidity, 100°F (37.8°C) ambient temperature.

 $<sup>^{\</sup>rm 3}$   $\,$  Dimensions, weights & Inlet/outlet connections based on F01 pre-piped filter configuration.



# Blower Purge Desiccant Dryers CAB Series

1,238 - 12,915 scfm

Design features, materials of construction and dimensional data, as described in this bulletin, are provided for your information only and should not be relied upon unless confirmed in writing. Please contact your local sales representative for product availability in your region.

# **Preumatic Products**<sup>™</sup>

#### **Pneumatic Products Headquarters**

4647 SW 40th Avenue

Ocala, Florida 34474-5788 U.S.A.

**Tel.:** (724) 745-1555 **Fax:** (724) 745-6040

pneumaticproducts.com